Learning from Accidents

This book has been written to remember the dead and injured and to warn the living

Learning from Accidents

Third edition

Trevor Kletz OBE, DSc, FEng, FRSC, FIChemE



OXFORD AUCKLAND BOSTON JOHANNESBURG MELBOURNE NEW DELHI

Butterworth-Heinemann An imprint of Gulf Professional Publishing Linacre House, Jordan Hill, Oxford OX2 8DP 225 Wildwood Avenue, Woburn, MA 01801-2041 A division of Reed Educational and Professional Publishing Ltd

A member of the Reed Elsevier plc group First published as *Learning from Accidents in Industry* 1988

Reprinted 1990 Second edition 1994 Third edition 2001

© Trevor Kletz 2001

All rights reserved. No part of this publication may be reproduced in any material form (including photocopying or storing in any medium by electronic means and whether or not transiently or incidentally to some other use of this publication) without the written permission of the copyright holder except in accordance with the provisions of the Copyright, Designs and Patents Act 1988 or under the terms of a licence issued by the Copyright Licensing Agency Ltd, 90 Tottenham Court Road, London, England W1P 0LP. Applications for the copyright holder's written permission to reproduce any part of this publication should be addressed to the publishers

British Library Cataloguing in Publication Data

Kletz, Trevor A.
Learning from accidents. – 3rd ed.
1. Industrial accidents 2. Industrial accidents – Investigations 3. Chemical industry – Accidents I. Title 363.1'165

Library of Congress Cataloguing in Publication Data

Kletz, Trevor A.
Learning from accidents/Trevor Kletz. – 3rd ed.
p. cm.
Includes bibliographical references and index.
ISBN 0 7506 4883 X
Chemical industry – Accidents. 2. Industrial accidents.
Industrial accidents – Investigation.

HD7269.C45 K43 2001 363.11'65-dc21

2001035380

ISBN 0 7506 4883 X

For information on all Butterworth-Heinemann publications visit our website at www.bh.com

Composition by Scribe Design, Gillingham, Kent Printed and bound in Great Britain by Biddles of Guildford and Kings Lynn



Contents

	Forethoughts	vii
	Preface	ix
	Acknowledgements	xii
	Introduction	1
1	Two simple incidents	13
2	Protective system failure	22
3	Poor procedures and poor management	32
4	A gas leak and explosion – The hazards of insularity	40
5	A liquid leak and fire and the hazards of amateurism	52
6	A tank explosion – The hazards of optional extras	63
7	Another tank explosion – The hazards of modification	
	and ignorance	73
8	Flixborough	83
9	Seveso	103
10	Bhopal	110
11	Three Mile Island	122
12	Chernobyl	135
13	Aberfan	146
14	Missing recommendations	155
15	Three weeks in a works	162
16	Pipe failures	179
17	Piper Alpha	196
18	The King's Cross underground railway station fire	207
19	Clapham Junction – Every sort of human error	216
20	Herald of Free Enterprise	226
21	Some aviation accidents	234
22	Invisible hazards	253
23	Signals passed at danger	259
24	Longford: the hazards of following fashions	267
25	The Gresford Colliery explosion	275
26	Green intention, red result	281
27	Looking beyond violations	291

vi Contents

28	Keeping an open mind	297
29	Secondhand software: the Therac story	303
30	Conclusions	308
	Appendix 1	325
	Appendix 2	328
	Appendix 3	335
	Afterthought	336
	Index	337

Forethoughts

It is the success of engineering which holds back the growth of engineering knowledge, and its failures which provide the seeds for its future development.

D. I. Blockley and J. R. Henderson, Proc. Inst. Civ. Eng. Part 1, Vol. 68, Nov. 1980, p. 719.

What has happened before will happen again. What has been done before will be done again. There is nothing new in the whole world.

Ecclesiastes, 1, 9 (Good News Bible).

What worries me is that I may not have seen the past here – perhaps I have seen the future.

Elie Wiesel

Below, distant, the roaring courtiers rise to their feet – less shocked than irate. Salome has dropped the seventh veil and they've discovered there are eight.

Danny Abse, Way out in the Centre.

... But if so great desire Moves you to hear the tale of our disasters Briefly recalled ... However I may shudder at the memory And shrink again in grief, let me begin.

Virgil, The Aeneid.

I realised that there is no rocket science in this. Improving safety can be quite simplistic if we go back to basics and not overcomplicate the processes we use.

Comment made by a supervisor after I had described some accidents.

Preface

I would like to thank the companies where the accidents I have described occurred for letting me publicise their failures, so that others can learn from them, and the many colleagues with whom I have discussed these accidents and who made various comments, some emphasising the immediate causes and others the underlying ones. All were valuable. My colleagues – particularly those who attended the discussions described in Part 4 of the Introduction – are the real authors of this book. I am merely the amanuensis.

Rabbi Judah the Prince (c. 135–217 AD) said, 'Much have I learnt from my teachers, more from my colleagues and most of all from my students'.

I do not always name the products made on the plants where the incidents occurred, partly to preserve their anonymity but also for another reason: If I said that an explosion occurred on a plant manufacturing acetone, readers who do not use acetone might be tempted to ignore that report. In fact, most of the recommendations apply to most plants, regardless of the materials they handle. To misquote the well-known words of the poet John Donne,

No plant is an Island, entire of itself; every plant is a piece of the Continent, a part of the main. Any plant's loss diminishes us, because we are involved in the Industry; and therefore never send to know for whom the inquiry sitteth; it sitteth for thee.

Descriptions of most of the accidents described in this book have appeared before but scattered throughout various publications, often in a different form. References are given at the end of each chapter and thanks are due to the original publishers for permission to quote from them.

For the second and third editions I added chapters on some of the major incidents that had occurred since the first edition was written and I made some changes and additions to the original text. I retained the original chapter numbers, except that the last chapter is now number 30. I am grateful to Brian Appleton, one of the assessors at the Piper Alpha inquiry, for writing a chapter on that disaster.

Since the first edition was published I have written a book with a rather similar title, *Lessons from Disaster – How Organisations have No Memory and Accidents Recur* (Institution of Chemical Engineers, 1993) but its theme is different. This book deals mainly with accident investigation and the need to look beyond the immediate technical causes for ways of avoiding the hazards and for weaknesses in the management system. The other book, as the sub-title indicates, shows how accidents are forgotten and then repeated, and suggests ways of improving the corporate memory.

To avoid the clumsy phrases 'he or she' and 'his or hers' I have usually used 'he' or 'his'. There has been a welcome increase in the number of women working in industry but the manager, designer or accident victim is still usually male.

A note for American readers

The term 'plant manager' is used in the UK sense to describe the first level of professional management, someone who would be known as a supervisor in most US companies. The person in charge of a site is called a works manager.

A note on units

I have used the units likely to be most familiar to the majority of my readers.

Short lengths, such as pipeline sizes, are in inches and millimetres; longer lengths are usually in metres only (1 metre = 3.28 feet).

Pressures are in pounds force per square inch (psi) and bars (1bar = 100 kilopascals and is also almost exactly 1 atmosphere and 1 kilogram per square centimetre).

Masses are in kilograms or metric tonnes (1 metric tonne = 1.10 short [US] tons or 0.98 long [UK] tons).

Volumes are in cubic metres ($1 \text{ m}^3 = 264 \text{ US}$ gallons or 220 imperial gallons or 35.3 cubic feet).

Temperatures are in degrees Celsius (°C).

A note on the organisation of maintenance in the process industries

A note on this subject may be helpful to readers from other industries. In most process industry factories, including oil refineries and chemical works, there is a dual organisation. One stream of managers, foremen and operators are responsible for running the process while another stream of engineers, foremen and craftsmen are responsible for repairs. The two streams meet in the person of the factory or works manager. When repairs or overhauls are necessary the process team prepare the equipment, usually by isolating it and removing hazardous materials, and then hand it over to the maintenance team. This is usually done by completion of a permit-to-work which describes the work to be done, any remaining hazards and the precautions necessary. It is prepared by a process foreman or senior operator and accepted by the craftsman who is going to carry out the maintenance or his foreman. When the repairs are complete the permit is returned and then, but not before, the plant can be started up.

Many accidents have occurred because the permit system was poor or was not followed correctly (see Chapters 2, 5 and 17).

At times companies have experimented with 'manageers', people who combined the jobs of manager (of the process) and maintenance engineer. On the whole such appointments have not been a success, as few people have the knowledge and experience needed to carry out two such different tasks.

Acknowledgements

Thanks are due to the companies where the accidents described in this book occurred for permission to describe them, so that we may all learn from them, to the Leverhulme Trust for financial support for the first edition, to Loughborough University for giving me the opportunity to develop and record some of the knowledge I acquired during my thirty-eight years in the chemical industry, to Professor F. P. Lees who read the first edition in manuscript and made many valuable suggestions, and to Mr E. S. Hunt for assistance with Chapter 15.

Introduction

Find a little, learn a lot. An archaeological magazine¹

Accident investigation is like peeling an onion or, if you prefer more poetic metaphors, dismantling a Russian doll or the dance of the seven veils. Beneath one layer of causes and recommendations there are other, less superficial layers. The outer layers deal with the immediate technical causes while the inner layers are concerned with ways of avoiding the hazards and with the underlying causes, such as weaknesses in the management system. Very often only the outer layers are considered and thus we fail to use all the information for which we have paid the high price of an accident. The aim of this book is to show, by analysing accidents that have occurred, how we can learn more from accidents and thus be better able to prevent them occurring again. Just as we are blind to all but one of many octaves in the electromagnetic spectrum, so we are often blind to the many causes of an accident and the many missed opportunities preventing it. The aim of this book is to help us see the infra-red and ultra-violet of accident prevention (Figure 1). Most of the accidents described have been chosen because they teach us important lessons and not because they killed many people or caused substantial damage. They thus include, at one extreme, accidents like Chernobyl and Bhopal that shook the world and at the other extreme accidents that, by good fortune, injured no one and caused little damage. The first edition discussed accidents which had occurred mainly in the chemical industry, but later editions cover a wider range. The book should therefore interest all those concerned with the investigation of accidents, of whatever sort, and all those who work in industry, whether in design, operations or loss prevention.

I am not suggesting that the immediate causes of an accident are any less important than the underlying causes. All must be considered if we wish to prevent further accidents, as the examples will show. But putting the immediate causes right will prevent only the last accident happening again; attending to the underlying causes may prevent many similar accidents.

The Electromagnetic and Accident Spectra					
Invisible ultra-violet	Visible light	Invisible infra-red			
Weaknesses in management	Immediate triggering event	Ways of avoiding the hazards			
	Example: Equipment assembled incorrectly				
Provide better training and instruction and awareness of hazards for both design and operations staff.	Assembler told to take more care.	Design equipment so that it cannot be assem- bled wrongly or at least so that wrong assembly is apparent.			
Carry out inspections after construction. Hold regular audits.		Use safer materials so that consequences of wrong assembly, such as failure and leak, are less serious.			
		Check designs by Hazop.			

Figure 1 Just as we can see only part of the electromagnetic spectrum so many of us see only a part of the spectrum of ways in which accidents can be prevented

Compared with some other books on accidents (for example, reference 2) I have emphasised cause and prevention rather than human interest or cleaning up the mess. I have taken it for granted that my readers are fully aware of the suffering undergone by the bereaved and injured and that there is no need for me to spell it out. If we have not always prevented accidents in the past this is due to lack of knowledge, not lack of desire.

1 Finding the facts

This book is not primarily concerned with the collection of information about accidents but with the further consideration of facts already collected. Those interested in the collection of information should consult a book by the Center for Chemical Process Safety³, a paper by Craven⁴ or, if sabotage is suspected, papers by Carson and Mumford⁵.

Nevertheless, it may be useful to summarise a few points that are sometimes overlooked⁶.

(1) The investigating panel should not be too large, four or five people are usually sufficient, but should include people with a variety of experience and at least one person from another part of the organisation. Such a person is much more likely than those closely involved to see the wider issues and the relevance of the incident to other plants. It is difficult to see the shape of the forest when we are in the middle of it.

- (2) Try not to disturb evidence that may be useful to experts who may be called in later. If equipment has to be moved, for example, to make the plant safe, then photograph it first. In the UK a member of the Health and Safety Executive may direct that things are left undisturbed 'for so long as is reasonably necessary for the purpose of any examination or investigation'.
- (3) Draw up a list of everyone who may be able to help, such as witnesses, workers on other shifts, designers, technical experts, etc. Interview witnesses as soon as you can, before their memories fade and the story becomes simpler and more coherent.
- (4) Be patient when questioning witnesses. Let people ramble on in a relaxed manner. Valuable information may be missed if we try to take police-type statements.

Do not question witnesses in such a way that you put ideas into their minds. Try to avoid questions to which the answer is 'yes' or 'no'. It is easier for witnesses to say 'yes' or 'no' than to enter into prolonged discussions, especially if they are suffering from shock.

- (5) Avoid, at this stage (preferably at any stage; see later), any suggestion of blame. Make it clear that the objective of the investigation is to find out the facts, so that we can prevent the accident happening again. An indulgent attitude towards people who have had lapses of attention, made errors of judgement or not always followed the rules is a price worth paying in order to find out what happened.
- (6) Inform any authorities who have to be notified (in the UK a wide variety of dangerous occurrences have to be notified to the Health and Safety Executive under *The Reporting of Injuries, Diseases and Dangerous Occurrences Regulations*) and the insurance company, if claims are expected.
- (7) Record information, quantitative if possible, on damage and injuries so that others can use it for prediction.

Ferry⁷ and Lynch⁸ give more guidance on the collection of the facts.

2 Avoid the word 'cause'

Although I have used this word it is one I use sparingly when analysing accidents, for four reasons.

(1) If we talk about causes we may be tempted to list those we can do little or nothing about. For example, a source of ignition is often said to be the cause of a fire. But when flammable vapour and air are mixed in the flammable range, experience shows that a source of ignition is liable to turn up, even though we have done everything possible to remove known sources of ignition (see Chapter 4). The only really effective way of preventing an ignition is to prevent leaks of flammable vapour. Instead of asking, 'What is the cause of this

4 Learning from Accidents

fire?' we should ask 'What is the most effective way of preventing another similar fire?' We may then think of ways of preventing leaks.

Another example: Human error is often quoted as the cause of an accident but as I try to show in my book, *An Engineer's View of Human Error*⁹, there is little we can do to prevent people making errors, especially those due to a moment's forgetfulness. If we ask 'What is the cause of this accident?' we may be tempted to say 'Human error' but if we ask 'What should we do differently to prevent another accident?' we are led to think of changes in design or methods of operation (see Section 30.8).

- (2) The word 'cause' has an air of finality about it that discourages further investigation. If a pipe fails, for example, and the cause is said to be corrosion we are tempted to think that we know why it failed. But to say that a pipe failure was due to corrosion is rather like saying that a fall was due to gravity. It may be true but it does not help us to prevent further failures. We need to know the answers to many more questions: Was the material of construction specified correctly? Was the specified material actually used? Were operating conditions the same as those assumed by the designers? What corrosion monitoring did they ask for? Was it carried out? Were the results ignored? And so on.
- (3) The word 'cause' implies blame and people become defensive. So instead of saying that an accident was caused by poor design (or maintenance or operating methods) let us say that it could be prevented by better design (or maintenance or operating methods). We are reluctant to admit that we did something badly but we are usually willing to admit that we could do it better.
- (4) If asked for the cause of an accident people often suggest abstractions such as institutional failure, new technology, Acts of God or fate. But institutions and technology have no minds of their own and cannot change on their own: someone has to do something. We should say who, what and by when, or nothing will happen. Lightning and other so-called Acts of God cannot be avoided but we know they will occur and blaming them is about as helpful as blaming daylight or darkness. Fate is just a lazy person's excuse for doing nothing.

However, the main point I wish to make is that whether we talk about causes or methods of prevention, we should look below the immediate technical changes needed, at the more fundamental changes such as ways of avoiding the hazard and ways of improving their management system.

3 The irrelevance of blame

If accident investigations are conducted with the objective of finding culprits and punishing them, then people do not report all the facts, and

who can blame them? We never find out what really happened and are unable to prevent it happening again. If we want to know what happened we have to make it clear that the objective of the inquiry is to establish the facts and make recommendations and that nobody will be punished for errors of judgement or for forgetfulness, only for deliberate, reckless or repeated indifference to the safety of others. Occasional negligence may go unpunished, but this is a small price to pay to prevent further accidents. An accident may show that someone does not have the ability, experience or qualifications to carry out a particular job and he may have to be moved, but this is not punishment and should not be made to look like punishment.

In fact very few accidents are the result of negligence. Most human errors are the result of a moment's forgetfulness or aberration, the sort of error we all make from time to time. Others are the result of errors of judgement, inadequate training or instruction or inadequate supervision⁹.

Accidents are rarely the fault of a single person. Responsibility is usually spread amongst many people. To quote from an official UK report on safety legislation¹⁰:

The fact is – and we believe this to be widely recognised – the traditional concepts of the criminal law are not readily applicable to the majority of infringements which arise under this type of legislation. Relatively few offences are clear cut, few arise from reckless indifference to the possibility of causing injury, few can be laid without qualification at the door of a single individual. The typical infringement or combination of infringements arises rather through carelessness, oversight, lack of knowledge or means, inadequate supervision, or sheer inefficiency. In such circumstances the process of prosecution and punishment by the criminal courts is largely an irrelevancy. The real need is for a constructive means of ensuring that practical improvements are made and preventative measures adopted.

In addition, as we shall see, a dozen or more people have opportunities to prevent a typical accident and it is unjust to pick on one of them, often the last and most junior person in the chain, and make him the scapegoat.

The views I have described are broadly in agreement with those of the UK Health and Safety Executive. They prosecute, they say, only 'when employers and others concerned appear deliberately to have disregarded the relevant regulations or where they have been reckless in exposing people to hazard or where there is a record of repeated infringement¹¹.' They usually prosecute the company rather than an individual because responsibility is shared by so many individuals.

However, since the earlier editions of this book were published, the advice just quoted has been forgotten and attitudes have hardened. Though penalties have increased there are demands for more severe ones and for individual managers and directors to be held responsible. Many of these demands have come from people and publications that have shown sympathy for thieves, vandals and other lawbreakers. We should understand, they say, the reasons, such as poverty, deprivation and upbringing that have led them to act wrongly. No such excuses, however, are made for managers and directors; they just put profit before safety.

The reality is different, as the case histories in this book will show. Managers and directors are not supermen and superwomen. They are just like the rest of us. Like us they fail to see problems, do not know the best way to act, lack training but do not realise it, put off jobs until tomorrow and do not do everything that they intend to do as quickly as they intend to do it. There are, of course, criminally negligent managers and directors, as in all walks of life, but they are the minority and more prosecutions will not solve the real problems. There is no quick fix. Many different actions are required and they differ from time to time and place to place. Many are described in the following pages and summarised in the last chapter.

Bill Doyle, a pioneer American loss prevention engineer, used to say that for every complex problem there is at least one solution that is simple, plausible . . . and wrong.

According to Eric Heffer, 'Mass movements can rise and spread without belief in a God, but never without belief in a devil'¹². Not just mass movements but simplistic solutions to many problems depend on the identification of a devil. For some environmentalists it is big business, especially multinational companies. For those wanting a quick solution to safety problems it is unscrupulous managers. This has the advantage that other people become responsible. Whatever the problem, before we tell other people, organisations or departments what they should do, we should first do whatever we can ourselves.

4 How can we encourage people to look for underlying causes?

First they must be convinced that the underlying causes are there and that it will be helpful to uncover them. Reading this book may help. A better way is by discussion of accidents that have occurred and the action needed to prevent them happening again. The discussion leader describes an accident very briefly; those present question him to establish the rest of the facts and then say what *they think* ought to be done to prevent it happening again. The UK Institution of Chemical Engineers provides sets of notes and slides for use in such discussions¹³. The incidents in this book may also be used. It is better, however, to use incidents which have occurred in the plant in which those present normally work. Some discussion groups concentrate on the immediate causes of the incidents discussed; the discussion leader should encourage them to look also at the wider issues.

After a time, it becomes second nature for people who have looked for the less obvious ways of preventing accidents, either in discussion or in real situations, to continue to do so, without prompting. Most of the recommendations described in this book were made during the original investigation but others only came to light when the accidents were later selected for discussion in the way I have just described.

In the book the presentations differ a little from chapter to chapter, to avoid monotony and to suit the varying complexity of the accounts. Thus in discussing fires and explosions, a discussion of the source of ignition may be followed by recommendations for eliminating it. In other cases, all the facts are described first and are followed by all the recommendations.

Occasionally questions are asked to which there are no clear or obvious answers.

5 Is it helpful to use an accident model?

Many people believe that it is and a number of models have been described. For example, according to Houston^{14,15} three input factors are necessary for an accident to occur: target, driving force and trigger. For example, consider a vessel damaged by pressurisation with compressed air at a pressure above the design pressure (as in the incident described in Chapter 7). The driving force is compressed air, the target is the vessel to which it is connected and the trigger is the opening of the connecting valve. The development of the accident is determined by a number of parameters: the contact probability (the probability that all the necessary input factors are present), the contact efficiency (the fraction of the driving force which reaches the target) and the contact time. The model indicates a number of ways in which the probability or severity of the accident may be reduced. One of the input factors may be removed or the effects of the parameters minimised. Pope¹⁶ and Ramsey¹⁷ have described other models.

Personally I have not found such models useful. I find that time may be spent struggling to fit the data into the framework and that this distracts from the free-ranging thinking required to uncover the less obvious ways of preventing the accident. A brainstorming approach is needed. I do give in Appendix 1 a list of questions that may help some people to look below the surface but they are in no sense a model. Use models by all means if you find them useful but do not become a slave to them. Disregard them if you find that they are not helping you.

However, although I do not find a general model useful, I do find it helpful to list the chain of events leading up to an accident and these chains are shown for each accident that is discussed in detail. They show clearly that the chain could have been broken, and the accident prevented, at any point. At one link in the chain the senior managers of the company might have prevented the accident by changing their organisation or philosophy; at another link the operator or craftsman might have prevented it by last-minute action; designers, managers and foremen also had their opportunities. The chains remind us that we should not use inaction by those above (or below) us as an excuse for inaction on our part. The explosion described in Chapter 4 would not have occurred if the senior managers had been less insular. Equally it would not have occurred if a craftsman had made a joint with greater skill.

The chain diagrams use different typefaces to illustrate the onion effect. Attention to the underlying causes may break the chain at various points, not just at the beginning, as the diagrams will show.

6 There are no right answers

If the incidents described in this book are used as subjects for discussion, as described earlier, it must be emphasised that there are no right answers for the group to arrive at. The group may think that my recommendations go too far, or not far enough, and they may be right. How far we should go is a matter of opinion. What is the right action in one company may not be right for another which has a different culture or different working practices. I have not tried to put across a set of answers for specific problems, a code or a standard method for investigating accidents but rather a way of looking at them. I have tried to preserve the divergence of view which is typical of the discussions at many inquiries so that the book has something of an oral character.

While the primary purpose of the book is to encourage people to investigate accidents more deeply, I hope that the specific technical information given in the various chapters will also be useful, in helping readers deal with similar problems on their own plants. You may not agree with my recommendations; if so, I hope you will make your own. Please do not ignore the problems. The incidents discussed did not have exotic causes, few have, and similar problems could arise on many plants. After most of them people said, 'We ought to have thought of that before'.

7 Prevention should come first

The investigations described in this book should ideally have been carried out when the plants were being designed so that modifications, to plant design or working methods, could have been made before the accidents occurred, rather than after. Samuel Coleridge described history as a lantern on the stern, illuminating the hazards the ship has passed through rather than those that lie ahead. It is better to see the hazards afterwards than not see them at all, as we may pass the same way again, but it is better still to see them when they still lie ahead. There are methods available which can help us to foresee hazards but they are beyond the scope of this book. Briefly, those that I consider most valuable are:

- Hazard and operability studies (Hazops)^{18,19,20} at the detailed design stage.
- A variation of the technique at the earlier stage^{21,22} when we decide which product to make and by which route (see Chapter 30).

- Detailed inspection during and after construction to make sure that the design has been followed and that details not specified in the design have been constructed in accordance with good engineering practice (see Chapter 16).
- Safety audits on the operating plant^{23,24}.

8 Record all the facts

Investigating teams should place on record all the information they collect and not just that which they use in making their recommendations. Readers with a different background, experience or interests may then be able to draw additional conclusions from the evidence (as shown in Chapter 14). As already stated, outsiders may see underlying causes more clearly than those who are involved in the detail. UK official reports are usually outstanding in this respect. The evidence collected is clearly displayed, then conclusions are drawn and recommendations made. Readers may draw their own conclusions, if they wish to do so. In practice they rarely draw contradictory conclusions but they may draw additional and deeper ones.

The historian, Barbara Tuchman, has written, 'Leaving things out because they do not fit is writing fiction, not history'²⁵.

It is usual in scholarly publications to draw all the conclusions possible from the facts. Compare, for example, the way archaeologists draw pages of deductions from a few bits of pottery ('we find one jar handle with three inscribed letters, and already "It's a literate society"²⁶). In this respect most writing on accidents has not been scholarly, authors often being content to draw only the most obvious messages.

Nevertheless reports should not be too verbose or busy people will not read them. (Chapter 15, Appendix reproduces a good report.) The ideal is two reports: one giving the full story and the other summarising the events and drawing attention to those recommendations of general interest which apply outside the unit where the incident occurred.

9 Other information to include in accident reports

We should include the following information in accident reports, but often do not:

• Who is responsible for carrying out the recommendations? Nothing will be done unless someone is clearly made responsible.

Each works or department should have a procedure for making sure that they consider recommendations from other works and departments. In particular, design departments should have a procedure for making sure that they consider recommendations made by the works.

10 Learning from Accidents

Sometimes these are ignored because they are impracticable or because the designers resent other people telling them how to do their job. Any recommendations for changes in design codes or procedures should be discussed with the design department before issue.

- When will the recommendations be complete? The report can then be brought forward at this time.
- **How much** will they cost, in money and other resources (for example, two design engineers for three weeks or one electrician for three days)? We can then see if the resources are likely to be available. In addition, though safety is important, we should not write blank cheques after an accident. If the changes proposed are expensive we should ask if the risk justifies the expenditure or if there is a cheaper way of preventing a recurrence. The law in the UK does not ask us to do everything possible to prevent an accident, only what is 'reasonably practicable'.
- Who should see the report? In many companies the circulation is kept to a minimum. Very understandably, authors and senior managers do not wish everyone to know about their failures. But this will not prevent the accident happening again. The report should be sent (in an edited form if lengthy) to those people, in the same and other works and departments, who use similar equipment or have similar problems and may be able to learn from the recommendations. In large companies the safety adviser should extract the essential information from the reports he receives and circulate it in a periodic newsletter. My book, *What Went Wrong*?²⁷ contains many extracts from the monthly *Safety Newsletters* I wrote when I was working for ICI.

Note that in the report on a minor accident in Chapter 15, Appendix the author did not see the deeper layers of the onion but the works manager did, and asked for further actions.

Many people feel that an accident report is incomplete if it does not recommend a change to the plant, but sometimes altering the hardware will not make another accident less likely. If protective equipment has been neglected, will it help to install more protective equipment? (see Chapter 6).

10 Precept or story?

Western culture, derived from the Greeks, teaches us that stories are trivial light-hearted stuff, suitable for women and children and for occasional relaxation but not to be compared with abstract statements of principles. The highest truths are non-narrative and timeless.

In fact it is the other way round. We learn more from stories, true or fictional, than from statements of principle and exhortations to follow them. Stories describe models which we can follow in our own lives and can help us understand what motivates other people. They instigate action more effectively than codes and standards and have more effect on behaviour. We remember the stories in the Bible, for example, better than all the advice and commandments²⁸.

Most writing on safety follows the Greek tradition. It sets down principles and guidelines and urges us to follow them. If we read them at all we soon get bored, and soon forget. In contrast, stories, that is, accounts of accidents, can grab our attention, stick in our memories and tell us what we should do to avoid getting into a similar mess.

I am not suggesting that codes and standards are not necessary; obviously they are. Once we see the need to use one, we read it. But only a story will convince us that we need to read it.

In safety, the story is not mere packaging, a wrapping to make the principles palatable. The story is the important bit, what really happened. The principles merely sum up the lessons from a number of related stories. You may not agree with the principles but you can't deny the stories. We should start with the stories and draw the principles out of them, as I try to do. We should not start with the principles and consider the stories in their light.

Of course, we don't always follow the advice, implicit or explicit, in the story. We often think up reasons why our plant is different, why 'it can't happen here'. But we are far more likely to be shocked into action by a narrative than by a code or model procedure.

This then is my justification for describing the accidents in this book. In *What went wrong*?²⁷ I have described simple incidents, mere anecdotes. The stories in this book are the equivalent of novels but boiled down to the length of short stories.

Most of the chapters are self-contained so you can read them in any order but I suggest you read Chapter 1 first.

References

- 1 Biblical Archaeological Review, Vol. 14, No. 2, March/April 1988, p. 21.
- 2 Neal, W., With Disastrous Consequences. . . London Disasters 1830–1917, Hisarlik Press, London, 1992.
- 3 Center for Chemical Process Safety, *Guidelines for Investigating Chemical Process Incidents*, American Institute of Chemical Engineers, New York, 1993.
- 4 Craven, A.D., 'Fire and explosion investigations on chemical plants and oil refineries', in *Safety and Accident Investigations in Chemical Operations*, 2nd edition, edited by H. H. Fawcett and W. S. Wood, Wiley, New York, 1982, p. 659.
- 5 Carson, P.A., Mumford, C.J. and Ward, R.B, *Loss Prevention Bulletin*, No. 065, Oct. 1985, p. 1 and No. 070, August 1986, p. 15.
- 6 Farmer, D., Health and Safety at Work, Vol. 8, No. 11, Nov. 1986, p. 54.
- 7 Ferry, S.T., *Modern Accident Investigation and Analysis*, 2nd edition, Wiley, New York, 1988.
- 8 Lynch, M.E., 'How to investigate a plant disaster', in *Fire Protection Manual for Hydrocarbon Processing Plants*, 2nd edition, edited by C. H. Vervalin, Vol. 1, Gulf, Houston Texas, 1985, p. 538.

12 Learning from Accidents

- 9 Kletz, T.A., *An Engineer's View of Human Error*, 3rd edition, Institution of Chemical Engineers, Rugby, UK, 2000.
- 10 Safety and Health at Work: Report of the Committee 1970–1972 (The Robens Report), Her Majesty's Stationery Office, London, 1972, paragraph 261.
- 11 The Leakage of Radioactive Liquor into the Ground, BNFL, Windscale, 15 March 1979, Her Majesty's Stationery Office, London, 1980, paragraph 51.
- 12 Quoted by Bate, R., Life's Adventure Virtual Risk in a Real World, Butterworth-Heinemann, Oxford, UK, 2000, p. 48.
- 13 *Interactive Training Packages*, Institution of Chemical Engineers, Rugby, UK, various dates. The subjects covered include plant modifications, fires and explosions, preparation for maintenance, handling emergencies, human error and learning from accidents.
- 14 Houston, D.E.L., 'New approaches to the safety problem', in *Major Loss Prevention in the Process Industries*, Symposium Series No. 34, Institution of Chemical Engineers, Rugby, UK, 1971, p. 210.
- 15 Lees, F.P., *Loss Prevention in the Process Industries*, 2nd edition, Butterworth-Heinemann, Oxford, UK, 1996, Vol. 1, Section 2.1 and Vol. 2, Section 27.5.13.
- 16 Pope, W.C., 'In case of accident, call the computer', in *Selected Readings in Safety*, edited by J. T. Widner, Academy Press, Macon, Georgia, 1973, p. 295.
- 17 Ramsey, J.D., 'Identification of contributory factors in occupational injury and illness', in *Selected Readings in Safety*, edited by J. T. Widner, Academy Press, Macon, Georgia, 1973, p. 328.
- 18 Kletz, T.A., *Hazop and Hazan Identifying and Assessing Process Industry Hazards*, 4th edition, Institution of Chemical Engineers, Rugby, UK, 1999.
- 19 Lees, F.P., Loss Prevention in the Process Industries, 2nd edition, Butterworth-Heinemann, Oxford, UK, 1996, Vol. 1, Section 8.14.
- 20 Knowlton, R.E., A Manual of Hazard and Operability Studies, Chemetics International, Vancouver, Canada, 1992.
- 21 Kletz, T.A., *Process Plants: A Handbook for Inherently Safer Design*, Taylor & Francis, Philadelphia, PA, 1998.
- 22 Crowl, D.A. (ed.), *Inherently Safer Chemical Processes*, American Institute of Chemical Engineers, New York, 1996.
- 23 Lees, F.P., *Loss Prevention in the Process Industries*, 2nd edition, Butterworth-Heinemann, Oxford, UK, 1996, Vol. 1, Section 8.1.
- 24 Kletz, T.A., Lessons from Disaster How Organisations have No Memory and Accidents Recur, Institution of Chemical Engineers, Rugby, UK, 1993, Section 7.4.
- 25 Tuchman, B., Practicing History, Ballantine Books, New York, 1982, p. 23.
- 26 Dever, W.G., in *The Rise of Ancient Israel*, edited by H. L. Shanks, Biblical Archaeology Society, Washington, DC, 1992, p. 42.
- 27 Kletz, T.A., What Went Wrong Case Histories of Process Plant Disasters, 4th edition, Gulf, Houston, Texas, 1998.
- 28 Cupitt, D., What is a Story? SCM Press, London, 1991.

Two simple incidents

Last year, at the Wild Animal Park in Escondido, California, my younger daughter got her first glimpse of a unicorn. She saw it unmistakeably, until the oryx she was looking at turned its head, revealing that, in fact, it had two horns. And in that moment, she learned that the difference between the mundane and the magical is a matter of perspective.

B. Halpern¹ (Figure 1.1)

In the same way, when we look at an accident, we may see technical oversights, hazards that were not seen before or management failings; what we see depends on the way we look.

This chapter analyses two simple accidents in order to illustrate the methods of 'layered' accident investigation and to show how much more we can see if we look at the the accidents from different points of view. They also show that we should investigate all accidents, including those that do not result in serious injury or damage, as valuable lessons can be learned from them. 'Near misses', as they are often called are warnings of coming events. We ignore them at our peril, as next time the incidents occur the consequences may be more serious. Engineers who brush aside a small fire as of no consequence are like the girl who said by way of excuse that it was only a small baby. Small fires like small babies grow into bigger ones (see Chapter 18).

1.1 A small fire

A pump had to be removed for repair. The bolts holding it to the connecting pipework were seized and it was decided to burn them off. As the plant handled flammable liquids, the pump was surrounded by temporary sheets of a flame-resistant material and a drain about a metre away was covered with a polyethylene sheet. Sparks burned a hole in this sheet and set fire to the drain. The fire was soon extinguished and no one was hurt. The atmosphere in the drain had been tested with a flammable gas detector two hours before burning started but no gas was detected, probably




Figure 1.1 Unicorn or oryx? What we see depends on the way we look (Copyright: Bill Clark)

because flammable gas detectors will work only when oxygen is present and there was too little oxygen below the sheet. It is possible, however, that conditions changed and flammable vapour appeared in the drain during the two hours that elapsed before burning started.

First layer recommendations: Preventing the accident

In future we should:

- Cover drains with metal or other flame-resistant sheets before allowing welding or burning nearby.
- Test the atmosphere *above* the sheets, not below them.
- Test the atmosphere immediately before welding starts, not several hours before. In addition, install a portable flammable gas detector which will sound an alarm if conditions change and gas appears while welding or burning are in progress.

These recommendations apply widely, not just on the unit where the fire occurred, so the information should be passed on to other plants.

Second layer recommendations: Avoiding the hazard

Why were the bolts seized? Lubricants which prevent seizure, even at the high temperatures used in this case, are available. Whose job is it to see the need for such lubricants and see that they are used?

In an area where flammable liquids or gases are handled seized bolts would normally be cut off rather than burned off. In the present case access was so poor that it was decided to burn them off. Why was access so poor? The normal policy in the company was to build a model of the plant before detailed design is carried out and to review access for maintenance on the model (as well as access for operations, means of escape and many other matters). What went wrong in this case? Was the model review really carried out and were operating and maintenance people present?

Third layer recommendations: Improving the management system

Did the men on the job understand that flammable gas detectors will not detect flammable gas unless it is mixed with air (or oxygen) in the flammable range. Many operators do not understand this limitation of flammable gas detectors. Is this point covered in their training? What is the best way of putting it across so that people will understand and remember?

The plant instructions said that drains must be covered with flame-resistant sheets when welding or burning take place nearby. Over the years everyone had got into the habit of using polyethylene sheets. Did the managers not notice? Or did they notice and turn a blind eye? ('I've got more important things to do than worry about the use of the wrong sort of sheet'.) To prevent the fire, it needed only one manager to keep his eyes open, see that polyethylene sheets were being used, and ask why. On this plant do the managers spend a few hours per day out on the site with their eyes open or do they feel that wandering round the site can be left to the foremen and that their job is to sit in their office thinking about technical problems?

Note that I am using the word 'manager' in the United Kingdom sense of anyone working at the professionally qualified level and that it includes people who in many United States companies would be called supervisors or superintendents.

Some readers may feel that I am making heavy weather of a minor incident but questions such as these are unlikely to be asked unless an incident or series of incidents throw them into focus. Obviously the answers given and the changes made will depend on whether the incident is an isolated one or if other incidents have also drawn attention to weaknesses in training, managerial powers of observation and so on.

The investigating team for an incident such as this would not normally contain any senior managers and we would not expect the unit manager or supervisor to think of all the second and third layer recommendations. But more senior managers should think of them when they read the report and should not approve the report until they have been checked. Nor does it take any longer to think of the deeper recommendations as well as the obvious ones. The resource needed is a realisation that such recommendations are possible and necessary, rather than additional time to spend on investigations.

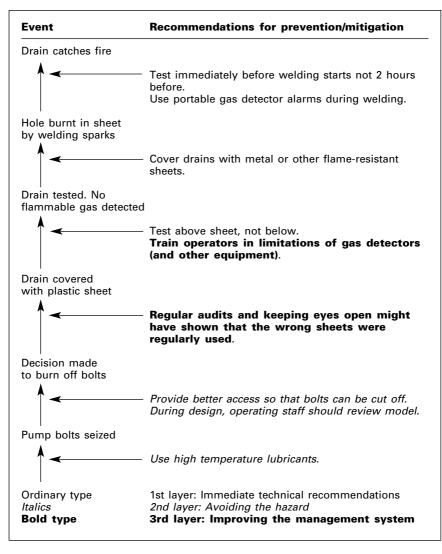


Figure 1.2 Summary of Section 1.1 – A small fire

Figure 1.2 summarises, on a time scale, the events leading up to the accident and the recommendations made. It should be read from the bottom up. First, second and third layer recommendations are indicated by different typefaces. First layer recommendations, the immediate technical ones, are printed in ordinary type, second layer recommendations, ways of avoiding the hazard, are printed in italics and third layer recommendations, ways of improving the management system, are printed in bold type. The same scheme is followed in later chapters though the allocation between categories is inevitably in some cases a

matter of opinion. Thus Hazop is shown as a means of avoiding the hazard but might equally well be considered a means of improving the management system.

The diagram shows us that there were many opportunities of preventing the accident, by breaking the chain of events that lead up to it at different points. Some of the actions had to be taken shortly before the accident occurred, others a long time before. Some of these actions would have removed the immediate causes while others would have removed the hazard or dealt with the weaknesses in the management system which were the underlying causes.

In general, the most effective actions are those at the bottom of the diagrams. If we are constructing defences in depth we should make sure that the outer defences are sound as well as the inner ones. Protective measures should come at the bottom of the accident chain and not just at the top. In many of the accidents described later there was too much dependence on the last lines of defence, the protective measures at the top of the accident chain. When these defences failed there was nothing in reserve.

1.2 A mechanical accident

This section describes an accident to a mixer – but it is really about all accidents, so please read it even if you never have to design or operate a mixer.

A mixing vessel of 1 m³ (264 US gallons) capacity was fitted with a hinged, counter-weighted lid (Figure 1.3). To empty the vessel the lid was opened (Figure 1.4), the vessel rotated anti-clockwise and the contents shovelled out (Figure 1.5). One day the lid fell off and hit the man who was emptying the vessel. Fortunately his injuries were not serious.

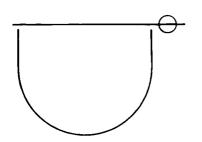


Figure 1.3 The mixing vessel in use

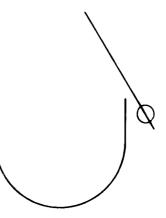
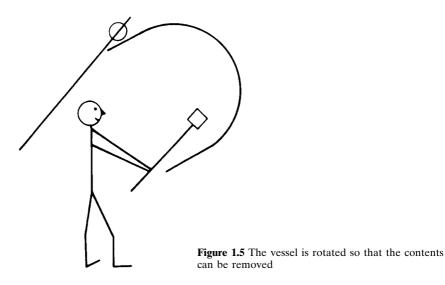



Figure 1.4 The lid is opened



It was then found that the welds between the lid and its hinges had cracked. It was a fatigue failure, caused by the strains set up by repeated opening and closing of the lid. There was nothing wrong with the original design but the lid had been modified about ten years before the incident occurred and, in addition, some repairs carried out a few years before had not been to a high enough standard.

Detailed recommendations were made for the repair of the lid. Though necessary they do not go far enough. If we look at the inner layers of the onion, four more recommendations are seen to be necessary (Figure 1.7):






Figure 1.7 Summary of Section 1.2 - A mechanical accident

(1) What is the system for the control of modifications? Is anyone who thinks he can improve a piece of equipment allowed to do so? Before any equipment is modified the change should be approved by a professionally qualified engineer who tries to make sure that the change is to the same standard as the original design and that there are no unforeseen side-effects (see Section 7.1). This is one of the lessons of Flixborough (Chapter 8). Many other accidents have occurred because plants or processes were modified and no one foresaw the consequences of the change²⁻⁴.

After a modification has been made the engineer who approved it should inspect the completed work to make sure that his intentions have been followed and that the modification looks right. What does not look right is usually not right and should at least be checked (Figure 1.6).

- (2) Why were the repairs not carried out to a high enough standard? Who is (or should be made) responsible for specifying the standard of repairs and modifications and checking that work has been carried out to this standard? Does anyone know the original design standard?
- (3) Cracks would have been present in the welds for some time before they failed completely and could have been detected if the lid had been inspected regularly. The company concerned registered and inspected all pressure vessels and, under a separate scheme, all lifting gear. However, the mixer was not registered under either scheme as it operated at atmospheric pressure and so was not a pressure vessel and it was not recognised as lifting gear. Yet its failure could be as dangerous as the failure of vessels or lifting gear. It should be registered under one of the schemes. It does not matter which, provided the points to be looked for during inspection are noted.

Many other accidents have occurred because equipment was not recognised as coming into one of the categories that should be registered and inspected or treated in some special way. Chapter 7 discusses an accident that occurred because the size of an open vent was reduced without checking that the smaller size would be adequate. No one realised that the vent was the vessel's relief valve and should be treated like a relief valve: its size should not be changed unless we have gone through the same procedure as we would go through before changing the size of a relief valve.

Similarly, if a relief valve has been sized on the assumption that a non-return (check) valve (or two in series) will operate, the nonreturn valve should be included in the register of relief valves and inspected regularly, say, once per year. If a relief valve has been sized on the assumption that a control valve trim is a certain size, this control valve should be included in the relief valve register, its size should not be changed without checking that the new size will be adequate and the valve should be scheduled for regular examination, say, once per year, to check that the original trim is still in position. The control valve register should be marked to show that this valve is special.

(4) People should not normally be expected to work underneath heavy suspended objects. This was apparently not known to those who designed, ordered and operated the mixer though as far back as 1891 the House of Lords (in *Smith v Baker & Sons*) ruled that it was an unsafe system of work to permit a crane to swing heavy stones over the heads of men working below⁵. The company carried out regular safety audits but though the mixer had been in use for ten years no one recognised the hazard. What could be done to improve the audits? Perhaps if outsiders had been included in the audit teams they would have picked up the hazard.

In Japan in 1991 fourteen people were killed and nine were seriously injured when a steel girder, part of a new railway line, fell onto a row of cars. The girder was 63 m long, weighed 53 tonnes and was supported on eight jacks⁶.

Just as people should not work below equipment which is liable to fall, so they should not work above equipment which is liable to move upwards. At an aircraft factory a man was working above a fighter plane which was nearly complete. The ejector seat went off and the man was killed. In general potential energy and trapped mechanical energy are as dangerous as trapped pressure and should be treated with the same respect. Before working on a fork lift truck or any other mechanical handling equipment we should make sure that it is in the lowest energy state, that is, in a position in which it is least likely to move as it is being dismantled. If equipment contains springs, they should be released from compression (or extension) before the equipment is dismantled.

These facts show that thorough consideration of a simple accident can set in motion a train of thought that can lead to a fresh look at the way a host of operations are carried out.

References

The two incidents described in this chapter originally appeared, in a much shorter form, in *Health and Safety at Work*, Vol. 7, No. 1, Jan. 1985, p. 8 and *Occupational Safety and Health*, Vol. 15, No. 2, Feb. 1985, p. 25.

- 1 Halpern, B., in *The Rise of Ancient Israel*, edited by H. L. Shanks, Biblical Archaeology Society, Washington, DC, 1992, p. 105.
- 2 Kletz, T. A., *What Went Wrong? Case Histories of Process Plant Disasters*, 2nd edition, Gulf Publishing Co, Houston, Texas, 1988, Chapter 2.
- 3 Lees, F. P., Loss Prevention in the Process Industries, 2nd edition, Butterworth-Heinemann, Oxford, UK, 1996, Vol. 2, Chapter 21.
- 4 Sanders, R. E., Chemical Process Safety Learning from Case Histories, Butterworth-Heinemann, Woburn, MA, 1999.
- 5 Farmer, D., Health and Safety at Work, Vol. 8, No. 11, Nov. 1986, p. 61.
- 6 Yasuda Fire and Marine Insurance Co, *Safety Engineering News* (Japan), No. 17, April 1992, p. 7.

Chapter 2 **Protective system failure**

...although fragmentation is not actually a problem, the cures for it can be. A. Solomon, Daily Telegraph, 27 February 1989, p. 27.

To meet a demand from some customers for a product containing less water, a small drying unit was added to a plant which manufactured an organic solvent. The solvent, which was miscible with water, was passed over a drying agent for about eight hours; the solvent was then blown out of the drier with nitrogen and the drier regenerated. There were two driers, one working, one regenerating (Figure 2.1).

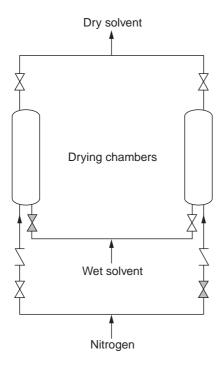


Figure 2.1 Drying unit in which the accident occurred. (Regeneration lines not shown)

As the drying unit was some distance from the control room the instruments associated with it were mounted on the outdoor control panel shown in Figure 2.2. The top half of the panel contained pneumatic instruments, the lower half electrical equipment associated with the change-over of the driers. The control panel was located in a Zone (Division) 2 area, that is, an area in which a flammable mixture is not likely to occur in normal operation and, if it does occur, will exist for only a short time (say, for a total of not more than ten hours per year). The electrical equipment could not, at the time of construction, be obtained in a flameproof or nonsparking form suitable for use in a Zone 2 area. It was therefore mounted in a metal cabinet, made from thin metal sheet, which was continuously purged with nitrogen. The nitrogen was intended to keep out any solvent vapour that might leak from the drying unit or the main plant. Such leaks were unlikely, and if they did occur, would probably be short-lived, but the Zone 2 classification showed that they could not be ruled out. A pressure switch isolated the electricity supply if the pressure in the cabinet fell below a preset value, originally 1/2 inch water gauge (0.125 kPa).

No solvent or other process material was connected to the control panel.




Figure 2.2 Instruments controlling the drying unit were located in this outdoor panel. Electrical equipment was purged with nitrogen

Despite these precautions an explosion occurred during the commissioning of the drying unit. It had been shut down for a few days and was ready to restart. A young graduate had been given the job of commissioning the unit as his first industrial experience. Standing in the position shown in Figure 2.2 he personally switched on the electricity supply. There was an explosion and the front cover was blown off the metal cabinet, hitting him in the legs. Fortunately no bones were broken and he returned to work after a few days.

For an explosion we need fuel, air (or oxygen) and a source of ignition and we shall consider these separately before looking at the underlying factors.

2.1 The fuel

There was no leak from the drying unit or the main plant at the time and there was no flammable vapour present in the atmosphere. The fuel did not leak into the metal cabinet from outside, the route which had been foreseen and against which precautions had been taken, but entered with the nitrogen. The nitrogen supply was permanently connected to the driers by single isolation valves and non-return (check) valves as shown in Figure 2.1. The gauge pressure of the nitrogen was nominally 40 psi (almost 3 bar) but fell when the demand was high. The gauge pressure in the driers was about 30 psi (2 bar). Solvent therefore entered the nitrogen lines through




Figure 2.3 This view of the cabinet's inside shows paint attacked by solvent, suggesting that vapour had been getting in for some time

leaking valves and found its way into the inside of the cabinet. The solvent had to pass through a non-return (check) valve but these valves are intended to prevent gross back-flow not small leaks. In the photograph of the inside of the cabinet (Figure 2.3), taken immediately after the explosion, the damaged paintwork shows that solvent must have been present for some time. However, solvent vapour and nitrogen will not explode and the solvent alone could not produce an explosive atmosphere.

2.2 The air

Air diffused into the cabinet as the nitrogen pressure had fallen to zero for some hours immediately before the accident. The unit was at the end of the nitrogen distribution network and suffered more than most units from deficiencies in the supply. It is difficult to get airtight joints in a cabinet made from thin metal sheets bolted together and air diffused in through the joints. The solvent may have affected the gaskets in the joints and made them more porous.

2.3 The source of ignition

The source of ignition was clearly electrical as the explosion occurred when the electricity was switched on. However, the low-pressure switch




Figure 2.4 Note that on the switch, as shown here with the cover removed, the set-point has been reduced enough to disarm the protective equipment

should have isolated the supply. The reason it did not do so is shown by Figure 2.4, a photograph of the pressure switch with the cover removed. It will be seen that the set-point has been reduced from 1/2 inch water gauge to zero. The switch cannot operate unless the pressure in the cabinet falls below zero, an impossible situation. The protective equipment had been effectively disarmed (that is, made inoperable).

The switch was normally covered by a metal cover and the set-point was not visible. Only electricians were authorised to remove the cover.

2.4 First layer recommendations

The following recommendations were made during the enquiry immediately following the incident:

The fuel To prevent contamination of the nitrogen it should not be permanently connected to the driers by single valves but by hoses which are disconnected when not in use or by double block and bleed valves. In addition, in case the nitrogen pressure falls while the nitrogen is in use, there should be a low pressure alarm on the nitrogen supply set a little above the pressure in the driers.

The first recommendation applies whenever service lines have to be connected to process equipment, and the second one applies whenever the pressure in a service line is liable to fall below the process pressure. (If the process pressure is liable to rise above the service pressure, there should be a high pressure alarm on the process line.) Neglect of these precautions has resulted in nitrogen leaks catching fire, air lines setting solid and steam lines freezing.

The accident at Three Mile Island (Chapter 11) and the incident described in Section 5.6 were also initiated by backflow into service lines.

In the longer term a more reliable nitrogen supply should be provided, either by improving the supply to the whole plant or by providing an independent supply to equipment which is dependent on nitrogen for its safety.

The air It is impossible to make an airtight box from thin metal sheets bolted together. If the nitrogen supply could not be made more reliable then the metal cabinet should have been made more substantial.

The source of ignition Alterations in the set-points of trips (and alarms) should be made only after authorisation in writing at managerial level. They should be recorded and made known to the operators.

Set-points should be visible to the operators; the pressure switch should therefore have a glass or plastic cover. Unfortunately, carrying out this recommendation is not as easy as it sounds. The switch was a flameproof one and could not be modified without invalidating its certification. Redesign had to be discussed with and agreed by the manufacturer and followed by recertification. All trips (and alarms) should be tested regularly. This was the practice on the plant concerned but as the drying unit was new it had not yet been added to the test schedules. Obviously new equipment (of any sort) should be scheduled for whatever testing and inspection is considered necessary as soon as it is brought into use.

These recommendations also apply to all plants.

2.5 Second layer recommendations

After the dust had settled and those concerned had had time to reflect, they asked why the trip had been disarmed. It seemed that the operators had had difficulty maintaining a pressure of 1/2 inch water gauge in the leaking cabinet. The trip kept operating and shutting down the drying unit. They complained to the electrical department who reduced the set-point to 1/4 inch water gauge. This did not cure the problem. Finally one electrician solved the problem by reducing the set-point to zero. He did not tell anyone what he had done and the operators decided he was a good electrician who had succeeded where the others had failed. After the explosion he chose anonymity.

The designers had not realised how difficult it is to maintain even a slight pressure in a cabinet of thin metal sheets. If they had done so they might have installed a low flow alarm instead of a low pressure alarm. In addition they did not know that the nitrogen supply was so unreliable. The plant data sheets showed that a nitrogen supply at a gauge pressure of 40 psi (almost 3 bar) was available and they took the data sheets at their word. If a hazard and operability study had been carried out on the design with the unit manager present then this would probably have come to light. A hazard and operability study was carried out but only on the process lines, not on the service lines. Many other incidents have shown that it is necessary to study service lines as well as process lines¹.

2.6 Third layer recommendations

Further recommendations were made when the explosion was selected for discussion by groups of managers and designers as described in Part 4 of the Introduction. (Some of these recommendations deal with ways of avoiding the hazard and have therefore been classified as second layer in Figure 2.5.)

The cabinet could be pressurised with air instead of nitrogen. The purpose of the nitrogen was to prevent solvent vapour diffusing in from outside. Air could do this equally well and the reliability of the compressed air supply was much better than that of the nitrogen supply. Compressed air was also much cheaper.

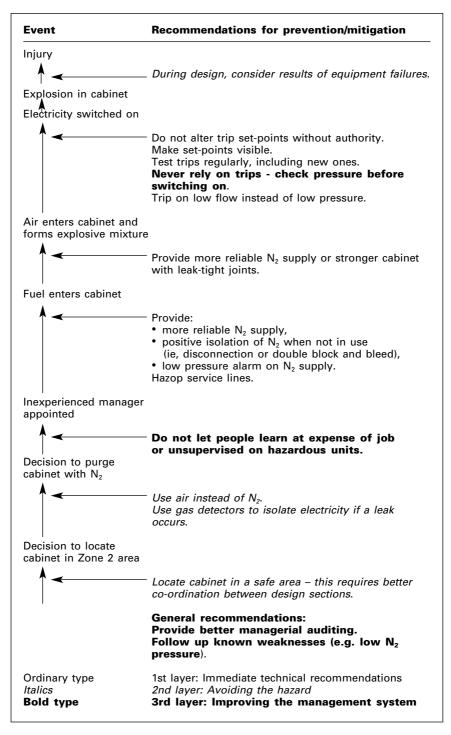


Figure 2.5 Summary of Chapter 2 - Protective system failure

Compressed air has another advantage. If anyone had put his head in the cabinet to inspect or maintain the contents, without first making sure that the nitrogen supply was disconnected, he could have been asphyxiated. Compressed air would have removed this hazard. Nitrogen is widely used to prevent fires and explosions but many people have been killed or overcome by it. It is the most dangerous gas in common use².

The safety equipment, installed to guard against a rather unlikely hazard – a leak of solvent near the control panel – actually produced a greater hazard. Is there, then, another way of guarding against the original hazard? One possibility is installing flammable gas detectors to detect a leak of solvent and then using the signal from them to isolate the electricity supply.

Did the control panel have to be in a Zone 2 area? It did not. It was put in what was believed to be a convenient location without considering the electrical classification of the area. The electrical design engineer then asked for nitrogen purging so that he could meet the requirements of the classification. He did not ask if the control panel could be moved. That was not his job. His job was to supply equipment suitable for the agreed classification. It was no one's job to ask if it would be possible to change the classification by moving the equipment. In fact, if the control panel had been moved a few metres it would have been in a safe area.

This illustrates our usual approach to safety. When we recognise a hazard – in this case a leak of solvent vapour ignited by electrical equipment – we *add on* protective equipment to control it. We rarely ask if the hazard can be removed.

The man who was injured was, as already stated, a young inexperienced graduate. A more experienced man might have foreseen the hazards and taken extra precautions. Thus the nitrogen pressure should have been checked before the electricity was switched on. It is bad practice to assume that a trip will always work and rely on it. Letting people learn by doing a job and making mistakes is excellent training for them (though not always good for the job) but is not a suitable procedure when hazardous materials are handled. If the young engineer had received some training in loss prevention during his university course, or in a company training scheme, he might have been better prepared for the task he was given. Today, in the UK, though not in most other countries, all undergraduate chemical engineers get some training in loss prevention³.

2.7 Other points

At first sight this explosion seemed to result from the coincidence of four events, three of them unlikely:

(1) A low nitrogen pressure, which allowed solvent to contaminate the nitrogen, followed by

- (2) a complete nitrogen failure, which allowed air to diffuse into the cabinet;
- (3) disarming of the trip which should have isolated the electricity when the pressure in the cabinet was low and
- (4) the triggering event, someone switching on the electricity.

In fact the first three were not events occurring at a point in time but unrevealed or latent faults⁴ that had existed for long periods; the first had existed on and off for weeks, the second for several hours, from time to time, and the third for days or weeks. It was therefore almost inevitable that sooner or later the triggering event – a true event – would coincide with the three unrevealed or latent faults and an explosion would result.

Accidents are often said to be due to unlikely coincidences, thus implying that people could not reasonably have been expected to foresee them and take precautions. When the facts are established, however, it is usually found that all but one of the so-called events were unrevealed faults that had existed for some time. When the final event occurred the accident was inevitable.

While each error that occurred might have been excused, taken as a whole they indicate poor methods of working and a lack of managerial auditing, by no means unusual at the time the accident occurred. In particular:

- The unsatisfactory state of the nitrogen supply was known and improvements were being studied but perhaps not with sufficient urgency. In the meantime more thought might have been given to the prevention of contamination.
- There should have been better control of trip set-points.

The flimsy box containing the electrical equipment was connected to a source of pressure. If the box was overpressured for any reason the weakest part, the bolted front, would blow off and injure anyone standing in front of the instrument panel. It would have been better to place the cover on the far side of the box, away from the operator. Designers should always consider the results of equipment failure.

Similarly, horizontal cylindrical pressure vessels should be located so that if they rupture, for example, as the result of exposure to fire, the bits do not fly in the direction of occupied buildings or other concentrations of people (see also Section 7.4).

References

This chapter is based on an article which was published in *Hydrocarbon Processing*, Vol. 59, No. 11, Nov. 1979, p. 373 and thanks are due to Gulf Publishing Co. for permission to quote from it.

1 Kletz, T.A., *What Went Wrong? Case Histories of Process Plant Disasters*, 4th edition, Gulf Publishing Co., Houston, Texas, 1998, Section 18.2.

- 2 Kletz, T.A., *What Went Wrong? Case Histories of Process Plant Disasters*, 4th edition, Gulf Publishing Co., Houston, Texas, 1998, Section 12.3.
- 3 Kletz, T.A., Plant/Operations Progress, Vol. 7, No. 2, April 1988, p. 95.
- 4 Wreathall, J., 'Human error and process safety', *Health, Safety and Loss Prevention in the Oil, Chemical and Process Industries*, Butterworth-Heinemann, Oxford, 1993, p. 82.

Poor procedures and poor management

Prudence dictated that Scott plan for a wide margin of safety. He left none and thereby killed not only himself but four others.

J. Diamond¹

A crude oil distillation unit was being started up after a major turnaround. It had taken longer than expected so stocks of product were low and it was important to get the unit on-line as soon as possible. The manager (the supervisor in most US companies) therefore decided to be present throughout the night so that he could deal promptly with any problems that arose. Perhaps also his presence might discourage delay. He was a young graduate who had been in the job for only a year and an additional reason for being present was to see for himself what happened during a major start-up.

The distillation column was warming up. It had been washed out with water before the shut-down and the water left in the column had distilled into the reflux drum and had half filled it. There was a layer of light oil containing some liquefied petroleum gas (LPG) on top of the water. (Some water was always produced but as the column had been washed out the production of water was greater than usual.) Two pumps were connected to the reflux drum as shown in Figure 3.1. The water pump took suction from the bottom of the drum and sent the water to a sour water scrubber for purification and discharge to drain; the oil pump took suction from a point about 0.3 m (1 foot) above the bottom and provided reflux and product take-off. Neither pump had been started up.

The foreman asked an operator to start up the water pump. He discovered that a slip-plate (spade) had been left in the suction line to the pump on the drum side of the isolation valve (Figure 3.1). All the branches on the drum had been slip-plated during the turnaround to isolate the drum for entry. The other slip-plates had been removed but this one had been overlooked by the fitter who removed them and this was not noticed by the process foreman when he accepted back the permit-to-work.

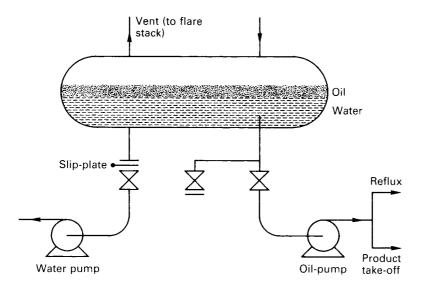


Figure 3.1 The reflux drum and connections, showing the position of the slip-plate

The manager estimated that shutting down the reboiler furnace, allowing it to cool, fitting a hose to the spare branch on the reflux drum, draining the contents to a safe place, removing the slip-plate and warming up again would result in twenty-four hours delay. The maintenance foreman, a man of great experience, who was also present, offered to break the joint, remove the slip-plate and remake the joint while the water ran out of it. He could do it, he said, before all the water ran out and was followed by the oil; he had done such jobs before.

After some hesitation the manager agreed to let the foreman go ahead. He dressed up in waterproof clothing and watched by the process team, unbolted the joint and removed the slip-plate while the water sprayed out. Unfortunately he tore one of the compressed asbestos fibre gaskets, half of it sticking to one of the joint faces. Before he could remove it and replace it, all the water ran out and was followed by the oil.

Some of the LPG flashed as the oil came out of the broken joint. This cooled the joint and some ice formed, making it impossible to remake the joint. The foreman abandoned the attempt to do so.

The reboiler furnace was only 30 m away. As soon as the oil appeared, one of the process team pressed the button which should have shut down the burners. Nothing happened. The process team had to isolate the burners one by one while the oil and vapour were spreading across the level ground towards the furnace. Fortunately, they did so without the vapour igniting.

Afterwards it was discovered that the protective system on the furnace had given trouble a day or two before the turnaround started. The process foreman on duty therefore took a considered decision to by-pass it until the turnaround, when it could be repaired. Unfortunately there was so much work to be done during the turnaround that this late addition to the job list was overlooked.

Although there was no injury or damage, both could easily have occurred, and there was a day's loss of production. The incident was therefore thoroughly investigated, as all dangerous occurrences and near-misses should be. In the following we assume that each member of the five-man investigating panel wrote a separate report, each emphasising different causes and making different recommendations. Of course, it was not really as tidy as this. The first two sets of recommendations were made at the time. The others were made later when the incident was selected for discussion in the manner described in Part 4 of the Introduction.

The five sets of recommendations are not alternatives. All are necessary if a repeat of the accident is to be prevented.

3.1 Report 1 – The slip-plate is the key

The author of this report pointed out that the incident was entirely due to the failure to remove the slip-plate before the start-up. If the slip-plate had been removed the incident would not have occurred. He made the following recommendations which, like all those made in the other reports, apply generally and not just on the plant where the incident occurred:

- All slip-plates should be listed on a permit-to-work. It is not sufficient to say 'Slip-plate (or de-slip-plate) all branches on reflux drum'. Instead their positions should be listed and identified by numbered tags. 'All' is a word that should be avoided when writing instructions on safety matters. Someone asked to slip-plate 'all lines' does not know whether he has to slip-plate two, three, four or many.
- When a maintenance job is complete the process foreman, before accepting back the permit-to-work, should check that the job done is the job he wanted done and that all parts of it have been completed.
- In addition, all slip-plates inserted during a shut-down should be entered on a master list and a final inspection made, using this list, before start-up.
- If the slip-plate had been inserted below the isolation valve it would have been possible to remove it with the plant on-line. Nevertheless we should continue to insert slip-plates on the vessel side of isolation valves, as if they are fitted on the far side, liquid might be trapped between the slip-plate and a closed valve and then slowly evaporate while people were working in the vessel. Such incidents have occurred.

Chapter 5 describes an accident which was the result of failure to *insert* a slip-plate.

If fibreglass reinforced plastic lines, used to handle acids, have to be slip-plated it is common practice to use a steel slip-plate covered by a disc of polytetrafluoroethylene (PTFE). Sanders² has described an incident in which such a slip-plate was removed from the overflow line in an acid tank but the PTFE disc was left behind. Nothing happened for over a year, until the water in a small scrubber in the vent line froze during a cold spell; the tank was then overpressured during filling and blew apart.

3.2 Report 2 – Better control of protective systems

The author saw the failure to shut down the furnace as the key point. Emergencies of one sort or another are inevitable from time to time and we must be able to rely on our protective equipment. He recommended that:

- Protective equipment should not be by-passed or isolated unless this has been authorised in writing by a responsible person.
- If it is by-passed or isolated this should be signalled to the operators in some way, for example by a light on the panel. A note in the shift log is not enough.
- All trips should be tested after a major turnaround and all trips that have been repaired or overhauled should be tested before they are put back into service. If testing is necessary outside normal hours and cannot be carried out by the shift team then the people who carry out the testing should be called into work. (Chapter 2 described another incident which occurred because a trip had been made inoperable.)

3.3 Report 3 – Don't rush

The author saw the key event as a rushed decision by the manager. Few problems on a large plant are so urgent that we cannot delay action for 15 minutes while we talk them over. If those concerned had paused for a cup of tea they would have realised that removing the slip-plate was more hazardous than it seemed at first sight and that there were other ways of avoiding a shut-down. I cannot vouch for the authenticity of Figure 3.2 but I agree with the message (compare Section 11.7).

Removing the slip-plate was more hazardous than it seemed at first sight because the gauge pressure at the slip-plate, due to the head of liquid, was nearly 10 psi (0.7 bar) higher than the pressure in the reflux drum (a gauge pressure of about 15 psi or 1 bar). This was not realised at the time. It might have been realised if those present had given themselves time to talk over the proposed course of action.

It is a useful rule of thumb to remember that if a column of liquid in a pipeline is x feet tall, it will spray out x feet horizontally if a flanged joint is slackened.

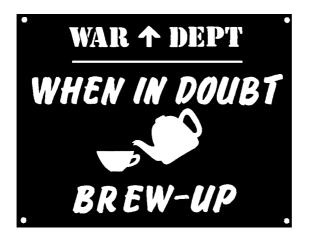


Figure 3.2 The notice may not be authentic but the message is sound

A shutdown could have been avoided with less risk by freezing the water above the slip-plate with solid carbon dioxide (dry ice) or by injecting water into the reflux drum via the spare branch shown in Figure 3.1 so as to maintain the level. Another possible way of avoiding the shutdown would be to remove the pump, pass a drill through the valve and drill through the slip-plate. This method could, of course, only be used if the valve was a straight-through type.

The company manufactured solid carbon dioxide at another site 10 km away and it had been used before to freeze water lines in the plant, but in the heat of the moment no one remembered this.

As a general rule, when we have to decide between two courses of action, both of which have disadvantages, there are often alternative actions available which we have not thought of.

3.4 Report 4 – Who was in charge?

The author of this report saw the accident as due to the failure of the young manager to stand up to the maintenance foremen. The manager's situation was difficult. The foreman was a strong personality, widely respected as an experienced craftsman, old enough to be the manager's father, and he assured the manager that he had done similar jobs before. It was 3 am, not the best time of day for decisions. The manager could not be blamed. Nevertheless sooner or later every manager has to learn to stand up to his foremen, not disregarding their advice, but weighing it in the balance. He should be very reluctant to overrule them if they are advocating caution, more willing to do so if, as in this case, they advocate taking a chance.

The maintenance foreman felt partly responsible for the non-removal of the slip-plate. This made him more willing than he might otherwise have been to compensate for his mistake by taking a chance. A more experienced manager would have realised this.

In all walks of life, leaders have to decide whether or not to follow the advice, often conflicting, that they receive from colleagues, subordinates and experts. It now seems that one of the reasons for the failure of Robert Scott's 1911 expedition to the South Pole was his unwillingness to listen to his companions' views^{1,3}. Commenting on this, Diamond writes:

So when a companion tells me that my proposal is dangerous, I have to be alert; he may be right, or he may just be lazy. The only universal rule I have for such situations is at least to listen to advice and evaluate it.

3.5 Report 5 – The climate in the works

This author went deeper than the other two. He saw the incident as due to a failure to give sufficient emphasis to safety throughout the organisation. What would the works manager have said the next morning if he found that the start-up had been delayed? Would he have commented first on the low stocks and lost production or would he have said that despite the low stocks he was pleased that no chances had been taken?

The young manager was not working in a vacuum. His judgement was influenced by his assessment of his bosses' reactions and by the attitude to safety in the company, as demonstrated by the actions taken or remarks made in other situations. Official statements of policy have little influence. We judge people by what they do, not what they say is the policy. If anyone is to be blamed, it is the works manager for setting a climate in which his staff felt that risk-taking was legitimate.

Did the manager feel that he had been given, by implication, contradictory instructions (like the operators at Chernobyl; see Chapter 12): in this case to get the plant back on line as soon as possible and, at the same time, to follow normal safety procedures? Junior managers and foremen often find themselves in this position. Senior managers stress the importance of output or efficiency but do not mention safety. So their subordinates assume that safety takes second place. They are in a 'no-win' situation. If there is an accident they are blamed for not following the safety procedures. If the required output or efficiency are not achieved they are blamed for that. Managers, when talking about output and efficiency, should bring safety into the conversation. **What we don't say is as important as what we do say**.

It may be right, on occasions to relax the safety rules, but if so this should be clearly stated, not hinted at, and the precise degree of relaxation made clear.

How, if at all, did the young manager's training in the company and at University prepare him for the situation in which he found himself? Probably not at all. Today, in the UK, all undergraduate chemical engineers receive some training in loss prevention though it is unlikely to cover situations such as that described.

3.6 Other comments

Was it wise to attempt to shut down the furnace, either automatically or manually? It is probably safer to keep a furnace operating if there is a leak of flammable gas or vapour nearby. The flame speed is much less than that of the air entering a furnace (unless hydrogen is present) so flashback from the furnace is very unlikely. On the other hand, if the furnace is shut down, the gas or vapour may be ignited by hot brickwork.

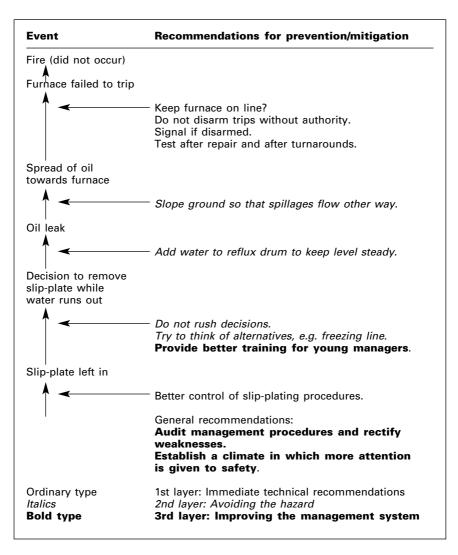


Figure 3.3 Summary of Chapter 3 – Poor procedures and poor management

The ground should have been sloped so that any liquid spillage flowed away from the furnace. In general, spillages should flow away from equipment, not towards it (see Chapter 5).

The incident illustrates the comment in Part 3 of the Introduction that accidents are rarely the fault of a single person but that responsibility is spread in varying degrees amongst many people: those who failed to remove the slip-plate, those who by-passed the furnace trip and then failed to make sure that it was repaired, the young manager, those responsible for his training and guidance, the maintenance foreman, the works manager. Any of these, by doing their job better, had the power to prevent the incident. But the systems for controlling slip-plating and the disarming of trips were unsatisfactory to say the least. At the operating level, those concerned were following custom and practice, and the greater responsibility is therefore that of the works manager and his senior colleagues who either failed to recognise the deficiencies in their procedures or failed to do anything about them.

References

This chapter is based on a paper which was published in *Plant/Operations Progress*, Vol. 3, No. 1, January 1984, p. 1, and thanks are due to the American Institute of Chemical Engineers for permission to quote from it.

- 1 Diamond, J., Discover, Vol. 10, No. 4, April 1989, p. 75.
- 2 Sanders, R. E., Chemical Process Safety Learning from Case Histories, Butterworth-Heinemann, Woburn, MA, 1999.
- 3 Griffiths, T., Judgement over the Dead, Verso, Oxford, 1986.

A gas leak and explosion – The hazards of insularity

It is hubris to imagine that we can infallibly prevent a thermodynamically favoured event.

P. G. Urben, reviewing the first edition of this book¹

Four men were killed, several injured and a compressor house was destroyed when a leak of ethylene ignited. Figure 4.1 shows some of the damage. Explosion experts estimated that between 5 and 50 kg of ethylene leaked out into the building during the eight minutes or so that elapsed between the start of the leak and the explosion. Detailed examination of the wreckage enabled the source of the leak to be identified. It was a badly made joint on a small bore line.

The recommendations made to prevent similar explosions fell into four groups:

- Ways of preventing leaks or making them less likely.
- Ways of minimising their effects.
- Ways of reducing the probability of ignition.
- Underlying all these, ways of removing the managerial ignorance and incorrect beliefs that led to the accident.

Most of the recommendations apply to other plants handling hazardous materials, particularly flammable liquids and gases, and many apply to all process plants.

4.1 Preventing leaks

As already stated the leak of ethylene occurred from a badly made joint on a small diameter line, about 1/2 inch (12 mm) internal diameter. The joint was a special type, suitable for use at high pressures and assembling it required more skill than is required for an ordinary flanged joint. Once the joint had been made it was impossible to see whether or not it had been made correctly. It would be easy to say that more care should be



Figure 4.1 Some of the damage caused by the explosion

taken in joint making but this temptation was resisted and the underlying reasons why the joint had been badly made were investigated. There were two reasons.

(1) At one time the assembly of high pressure joints was carried out only by a handful of craftsmen who were specially trained and judged to have the necessary level of skill and commitment. This was resented by the other craftsmen and a change was made, all craftsmen being trained to the necessary standard, or so it was thought, and the work carried out by whoever was available. Manpower utilisation was improved. Unfortunately some of the newly trained men did not have the necessary skill, or perhaps did not understand the importance of using their skill to the full, and the standard of joint making deteriorated. Following the explosion a return was made to the original system.

42 Learning from Accidents

In addition, several other actions were taken:

- (a) A standard for the quality of joints was specified.
- (b) An attempt was made to explain to the craftsmen why such a high quality of joint making was necessary and the results that would follow if joint making was not up to standard. Obviously this task was made easier by the results of the explosion, which were known to all concerned, and it would have been more difficult to do the same on a plant which had not suffered a serious leak. Nevertheless it is something that should be attempted on many plants.
- (c) A system of inspection was set up. The joints had to be inspected after the surfaces had been prepared and before the joint was made. Initially all joints were inspected but as the inspectors gained confidence in the ability of individual craftsmen they inspected only a proportion, selected at random. Obviously, in the atmosphere that existed after the explosion, the craftsmen accepted inspection more readily than they would have done at other times.
- (d) Better tools, to make joint making easier, were developed and made available.

These actions reduced the leak frequency by a factor of about twenty.

(2) Although leaks were quite common before the explosion, about ten per month, mostly very small, nobody worried about them. The attitude was, 'They can't ignite because we have eliminated all sources of ignition'. Unfortunately this view was incorrect. It is almost impossible to eliminate all sources of ignition and, as we shall see later, not everything that could have been done to eliminate them had in fact been done. A study made after the explosion showed that several ignitions had occurred in the past, on this and similar plants, but that nevertheless the probability of ignition was very low, only about one leak in ten thousand igniting. This low probability may have been due to the fact that the high pressure gas dispersed by jet mixing. On most plants the probability of ignition of small leaks is probably between one in ten and one in a hundred. (For large leaks, greater than several tonnes, the probability of ignition is much higher, greater than one in ten and perhaps as high as one in two.)

A third reason for the large number of leaks was the large number of joints and valves. The plant consisted of several parallel streams each containing three main items of equipment. Their reliability was not high and so, in order to maintain production, a vast number of crossovers and isolation valves was installed so that any item could be used in any stream. The money spent in providing all this flexibility might have been better spent in investigating the reasons why on-line time was so poor. Later plants, built after the explosion, had fewer streams and fewer crossovers.

4.2 Minimising the effects of leaks

Although much can be done, and was done after the explosion, to make leaks less probable, they were still liable to occur from time to time and several actions were taken, to various extents, to minimise their effects. Taken together they constitute a defence in depth. If one line of defence fails, the next one comes into operation. They may be summarised by the words: DETECT, WARN, ISOLATE, DISPERSE, VENT.

Detect Flammable gas detectors provide a cheap and effective means of giving early warning that a leak has occurred. Action can then be taken to isolate the leak, evacuate personnel, call the fire service in case the leak ignites, and so on. They should be installed on all plants where experience shows that leaks of hazardous materials are liable to occur, such as all plants handling liquefied flammable gases. It is particularly important to install them in buildings as very small leaks indoors can cause serious damage. In the open air several tonnes are usually needed for an explosion but in a building a few tens of kilograms are sufficient. Enclosure increases explosion damage in two ways: it prevents dispersion of the leak and it prevents dissipation of the pressure generated by the explosion. It is also important to install gas detectors in places where men are not normally present as leaks may otherwise continue for a long time before they are detected.

In the present case we know that the leak was detected within 4 minutes of its start as, by chance, someone visited the area of the leak before it started and someone else saw the leak 4 minutes later. The procedure for shutting down the plant had been started but had not progressed very far when ignition occurred after a few minutes.

The building where the leak occurred was on two floors. The compressors were located on the upper floor and operators were normally present in this part of the building. The ground floor, where the leak occurred, housed various ancillary equipment and was normally visited about twice per hour. It was therefore a fortunate chance that the leak was detected so soon, and gas detectors were installed – on both floors – when the plant was rebuilt.

Gas detectors of an appropriate type should also be installed on plants handling toxic gases or vapours, particularly if experience shows that leaks are liable to occur.

Warn Three of the men killed by the explosion, and most of the injured men, were maintenance workers who were repairing a compressor. Although only a few minutes elapsed between the discovery of the leak and the ignition, there was ample time for them to leave the building. No one told them to do so as no one considered it possible that the leak would ignite. It was not normal practice to ask people to leave the building when a leak occurred. In fact, very small leaks were often ignored until it was convenient to repair them.

If a leak of flammable (or toxic) gas is detected, by people or by gas detectors, all people who are not required to deal with the leak should leave at once. There should be a recognised alarm signal, actuated automatically or by a responsible person, and a known assembly point, not too near the plant.

Isolate The fourth man killed was an operator who was attempting to shut down the plant. He at least had a reason for staying in the building when the leak was discovered. However, people should never be asked to enter or remain near a cloud of flammable gas in order to isolate a leak. Remotely operated emergency isolation valves should be provided. We cannot install them on the lines leading to and from all equipment which might leak but we can install them (a) when experience shows that leaks are liable to occur or (b) when, if leaks should occur, a large inventory will leak out. Examples of (a) are certain high pressure compressors, as in the present case, and very hot or cold pumps. Examples of (b) are the bottoms pumps on distillation columns²⁻⁴.

In some cases, as well as remotely operated valves for isolating leaks, we also need remotely operated blow-down valves for getting rid of the inventory of hazardous material present in the section of plant that has been isolated. It may also be necessary to provide remote means of isolating power supplies such as pump and compressor drives. If a pump or compressor is fitted with remotely operated isolation valves, operation of these valves should automatically isolate the power supply.

If a remotely operated valve is fitted in the suction line of a pump or compressor, a non-return (check) valve may be installed in the delivery line instead of another remotely operated valve. This is acceptable provided that the valve is inspected regularly. Non-return valves have a bad name with many engineers but this may be because they are never looked at. No piece of equipment, especially one containing moving parts, can be expected to function for the lifetime of a plant without examination and repair if necessary. (On nuclear plants repair is often impossible and equipment has to be designed for lifetime operation but normal processing plants do not use such special equipment.)

Remotely operated isolation valves should not close too quickly or liquid hammer may overstress and even rupture the pipeline⁵.

However many emergency isolation valves we install, a leak may occur on a piece of equipment which is not provided with them. Is it acceptable for someone to enter a cloud of flammable gas to isolate such a leak? I would not like to say 'Never'. I know of cases where a quick dash into a cloud has stopped a leak which might otherwise have continued for a long time. Anyone doing this should be protected by water spray and suitable clothing. However, we should try to avoid putting people into situations where they have this sort of decision to make, by generous provision of emergency valves. There were none on the plant we are discussing but they were installed when it was rebuilt. (Section 15.1, item (6) describes another occasion when a man entered a vapour cloud to isolate a leak.)

Disperse 'The best building has no roof and no walls!' Whenever possible equipment handling flammable liquids and gases should be located in the open air so that small leaks are dispersed by natural ventilation. Not only is the dispersion better but much more gas or vapour, as already stated, has to be present before an explosion occurs. A roof or canopy over equipment is acceptable but walls should be avoided.

On the plant where the explosion occurred the chief engineer believed it would be difficult to maintain the compressors adequately if they were in the open and a closed building was installed on the rebuilt plant. However, in a new plant built a few years later, after he had retired, the compressors were protected only by a canopy. The company found that, like other companies, they could operate and maintain compressors successfully in the open air with no more than a roof over them. One company developed temporary walls and heaters, for use during maintenance⁶.

The company owning the plant where the explosion occurred operated several other plants on the same site. Many of these had open compressor houses (though the compressors needed less attention than the ones we are discussing). When the explosion occurred a new compressor house had just been completed on one of these plants. It was near a workshop and so, in order to reduce the noise level in the workshop, the designers departed from their usual practice and built a closed compressor house. When they saw the report on the explosion they pulled down the walls before the compressor house was commissioned and dealt with the noise problem in other ways.

In recent years a number of enclosed compressor houses have again been built in order to reduce the noise level outside. There have been few explosions in recent years, the hazard has been forgotten and environmental regulations have become more stringent. Once again, we have solved one problem and created another⁷; once again we have forgotten the lessons of the past⁸ (see also Section 26.1).

Perhaps modern compressors leak less often than old ones. However, a report shows how easily leaks can occur, often from pipework rather than the compressor itself. A compressor was partially enclosed, probably to aid winter operation and maintenance. Seven years earlier a spiral wound gasket had been replaced by a compressed asbestos fibre (caf) one. This was probably done as a temporary measure but once the caf gasket was installed it was replaced by the same type during subsequent maintenance. The gasket leaked and the leak exploded⁹.

If, despite my advice, you build a closed compressor house, then forced ventilation is better than nothing but not nearly as good as the ventilation you get for free, even on a still day, in a building without walls.

Steam or water curtains can be used to confine and disperse leaks in the open air which otherwise might not disperse before they reach a source of ignition. Steam curtains have to be fixed but water curtains can be fixed or temporary. Temporary water curtains using fire service monitors have often been used to confine and disperse leaks and thus prevent them igniting.

Vent If equipment handling flammable gases or liquids has to be installed in a building then it is possible to minimise damage, if an explosion occurs, by building walls of such light construction that they blow off as soon as an explosion occurs, before the pressure has built up to a level at which it causes serious damage. Such walls do not, of course, protect people working in the building, as they may be killed or seriously injured by the fire, and they are therefore very much a second best choice. The walls have to be made of light plastic sheets fixed by special fastenings which easily break. In one case, when the designers specified such walls, the construction engineer was surprised that such weak fastenings had been requested. He did not know the reason for them. He therefore substituted stronger fastenings. When an explosion occurred the walls blew off at a higher pressure than the designers intended and damage was greater than it need have been.

Other lines of defence are fire-protection measures, such as insulation and water spray, and fire-fighting. They will not have any effect if an explosion occurs but may reduce the damage caused by a fire.

4.3 Reducing the probability of ignition

The source of ignition was never identified with certainty but two possible causes were found. Since either of them might have been the cause action had to be taken to try to eliminate both of them in the future.

Faulty electrical equipment The plant where the explosion occurred was classified as Zone (Division) 1 and the equipment was of flameproof design. Inspection of the equipment after the explosion, including sections of the plant not damaged by the explosion, showed that the standard of maintenance of the electrical equipment was poor. Gaps were too large, screws were missing, glasses were broken, unused entry holes were not plugged. A first glance, looking at equipment at eye level, suggested that nothing much was wrong. When equipment that could only be examined from a ladder was looked at, however, much of it was found to be neglected.

The action taken was similar to that taken to improve the standard of joint maintenance:

(1) It was found that many electricians did not understand the construction of flameproof equipment and did not realise the importance of correct assembly. New electricians were asked if they knew how to maintain the equipment. If they said 'No', a foreman gave them a halfhour's demonstration. Training courses were set up, on other plants as well as on the plant where the explosion occurred.

- (2) A system of regular inspection was set up. The inspectors examined a proportion of the equipment in use, selected at random, and some of the items inspected were dismantled. Similar inspections on other plants showed a sorry state of affairs, up to half the equipment being found faulty, though not all the faults would have made the equipment a source of ignition. Reader, before you criticise, have you examined your equipment?
- (3) It was found that the special tools and bolts required for assembling flameproof equipment were not in stock. If an electrician lost a tool or dropped a bolt, what was he expected to do?
- (4) On some plants, though not to a great extent on the plant where the explosion occurred, it was found that flameproof equipment was being used when Zone 2 equipment would be quite adequate. It requires much less maintenance than flameproof equipment and the cost of replacing flameproof equipment by Zone 2 equipment was soon recovered.

Static electricity Various bits of loose metal were found lying about the plant, mainly bits of pipe, valves and scaffold poles left over from maintenance work. If these were electrically isolated, as many of them were, and were exposed to a leak of steam or ethylene then a charge of static electricity might accumulate on them. When the charge reached a high enough level it could flash to earth, producing a spark of sufficient power to ignite an ethylene leak. Good housekeeping is essential, all bits of loose metal being removed. If they cannot be removed, for example, because they are required for a forthcoming turnaround, they should be grounded.

Other sources There was no evidence of smoking or other illegal sources of ignition. All employees recognised the need to eliminate smoking. There was no maintenance work going on in the ground floor area at the time of the explosion so a spark from a tool dropped by a maintenance worker on the concrete floor can be ruled out. The steam pipes in the basement were not nearly hot enough to ignite ethylene.

4.4 Incorrect knowledge

The explosion would not have occurred if the people who designed and operated the plant had realised that sources of ignition can never be completely eliminated even though we do what we can to remove all known sources. The fire triangle is misleading in an industrial context and instead we should say:

AIR + FUEL
$$\rightarrow$$
 BANG.

We should therefore do everything possible to prevent and disperse leaks.

These statements were widely accepted on other plants on the same site. Explosions and fires had occurred on these plants in the past and lessons had been learnt from them. But these lessons had not been passed on to the plant where the explosion occurred or, more likely, they were passed on but nobody listened. The plant staff believed that their problems were different. If you handle ethylene as a gas at very high pressure it is perhaps not obvious that you can learn anything from an explosion on a plant handling propylene as liquid at a much lower pressure. Such an explosion had occurred in the same company, a few miles away, about 10 years earlier. The recommendations made, and acted upon, were very similar to those outlined above. But no one on the plant where the later explosion occurred took any notice. The plant was a monastery – a group of people isolating themselves by choice from the outside world – but fortunately the explosion blew down the monastery walls. Not only did the staff adopt many of the beliefs and practices current elsewhere, even, in time, building open compressor houses, but they developed a new attitude of mind, a much greater willingness to learn from the outside world.

The explosion illustrates the words of Artemus Ward (1834–1867), 'It ain't so much the things we don't know that get us in trouble. It's the things we know that ain't so'.

Monastic attitudes, however, continued elsewhere in the company. Before the explosion some low pressure ethylene pipework had been constructed of cast iron. This suffered much greater damage than steel pipework and it was agreed that cast iron would not be used in future. Only steel was used in the rebuilt plant. A couple of years later construction of a plant which used propylene was sanctioned. The design team insisted that rules agreed for ethylene did not necessarily apply to them and the arguments against cast iron had to be gone through all over again.

Similarly, although the recommendations made after the explosion, particularly the need for open compressor houses, were circulated throughout the company, little attention was paid to them on plants that handled hydrogen. Hydrogen, it was argued, is much lighter than any other gas and disperses easily. A few years later the roof and walls were blown off a hydrogen compressor house (Figure 4.2).

Individual parts of the company were allowed considerable autonomy in technical matters. Many years before it had been formed by an amalgamation of independent companies who still cherished their freedom of action and it was felt that attempts to impose uniform standards and practices would lead to resentment. The explosion did not produce a reexamination of this philosophy though perhaps it should have done. It probably never occurred to the senior managers of the company that their organisational structure had any bearing on the explosion. They knew it was due to a badly made joint and so no expense was spared to improve the standard of joint making. The management philosophy was not changed until many years later when recession caused different parts of the company to be merged.



Figure 4.2 The result of an explosion in a hydrogen compressor house

However, a word of caution. Because the senior managers of the company might have prevented an accident by changing their organisation and philosophy, we should not use this as an excuse for doing less than possible at other levels. The chain of causation could have been broken at any level from senior manager to craftsman. The accident might not have occurred if the organisation had been different. Equally it would not have occurred if the joint had been properly made.

Other explosions in closed buildings are described in references 10–13. An alternative method of reducing the noise radiation from a compressor is to surround it by a housing made from noise insulating material, and purge the gap between the compressor and the housing with a continuous stream of compressed air¹⁴.

4.5 Supercritical gases may behave like liquids

Although ethylene at high pressure and atmospheric temperature is a gas, being above its critical temperature, it behaves in some ways like a flashing liquid, that is, a liquid under pressure above its normal boiling point. Thus its density is close to that of a liquid and a small leak produces a large gas cloud. The precautions which should be taken when handling it are similar to those that should be taken when handling liquefied flammable gases such as propylene. There was more to be learned from the propylene explosion ten years earlier than the staff realised.

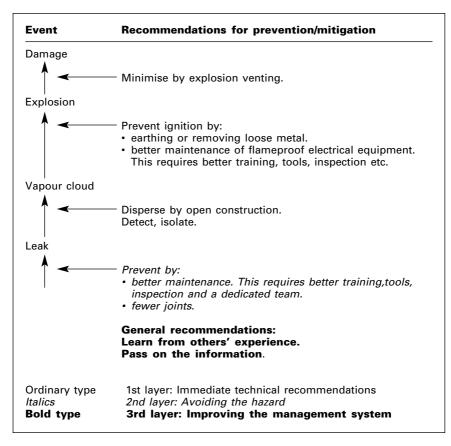


Figure 4.3 Summary of Chapter 4 - A gas leak and explosion - The hazards of insularity

4.6 Postscript

After I had completed this chapter I came across a memorandum on 'Safety Precautions on Plants Handling Ethylene', issued thirty years before the explosion, by the predecessor company, when they started to use ethylene. It said, 'In all the considerations that have been given in the past to this question, it has always been felt that excellent ventilation is a *sine qua non*. Not only does it reduce the danger of explosive concentrations of gas occurring, but it also protects the operators of the plant from the objectionable smell and soporific effects of ethylene'.

During the thirty years this sound advice was forgotten and ignored. Chapters 5 and 13 and reference 8 describe other accidents which occurred because knowledge was lost.

Figure 30.2 shows another way of representing the events leading up to this accident.

4.7 Another explosion caused by the belief that ignition can be prevented

The jet fuel used by aircraft is normally below its flashpoint (usually about 37° C) but at times a flammable mixture can be present in the fuel tanks, for example if the fuel becomes warm. The aviation industry believes that explosions can be prevented by eliminating all sources of ignition. However, the explosion of the vapour in the central fuel tank on flight TWA 800 off the coast of New York in 1996 killed 230 people.

The fuel in the tank was a little lighter than usual but, more importantly, the tank was nearly empty and the fuel in it had warmed up because the aircraft had been standing on the ground with the air-conditioner, located below the centre tank, working for many hours. The source of ignition was never found but may have been the use of instruments that were not intrinsically safe^{15,16,17,18}.

Recommendations by the US National Transportation Safety Board for nitrogen blanketing of fuel tanks have been opposed by the industry.

References

- 1 Urben, P. G., *Journal of Loss Prevention in the Process Industries*, Vol. 2, No. 1, Jan. 1989, p. 55.
- 2 Kletz, T. A., Chemical Engineering Progress, Vol. 71, No. 9, Sep. 1975, p. 63.
- 3 Kletz, T. A., *What Went Wrong? Case Histories of Process Plant Disasters*, 4th edition, Gulf Publishing Co., Houston, Texas, 1998, Section 7.2.
- 4 Lees, F. P., *Loss Prevention in the Process Industries*, 2nd edition, Vol. 1, Butterworth-Heinemann, Oxford, UK, 1996, Section 12.7.12.
- 5 Lees, F. P., *Loss Prevention in the Process Industries*, 2nd edition, Vol. 1, Butterworth-Heinemann, Oxford, UK, 1996, Section 12.7.14.
- 6 Morris, D. H. A., in *Loss Prevention in the Process Industries*, edited by C. H. Buschmann, Elsevier, Amsterdam, 1974, p. 369.
- 7 Kletz, T. A., Process Safety Progress, Vol. 12, No. 3, July 1993, p. 47.
- 8 Kletz, T. A., *Lessons from Disaster How Organisations have No Memory and Accidents Recur*, Institution of Chemical Engineers, Rugby, UK, 1993.
- 9 MacDiarmid, J. A. and North, G. J. T., *Plant/Operations Progress*, Vol. 8, No. 2, April 1989, p. 96.
- 10 Howard, W. B., Loss Prevention, Vol. 6, 1972, p. 68.
- 11 The Fire and Explosions at Permaflex Ltd, Trubshaw Cross, Longport, Stoke on Trent, 11 February 1980, Health and Safety Executive, London, 1981.
- 12 Vigilance, Vol. 4, No. 7, Summer 1987, p. 70.
- 13 Anon., Loss Prevention Bulletin, No. 127, 1996, p. 6.
- 14 Health and Safety Executive, 1995, Sound Solutions Techniques to Reduce Noise at Work, HSE Books, Sudbury, UK, p. 30.
- 15 Dunn, J., Professional Engineering, 11 June 1997, pp. 3, 19.
- 16 Lloyd's Casualty Week, 15 August and 26 Sep. 1997.
- 17 Whetton, C., Hydrocarbon Processing, Vol. 77, No. 5, May 1998, p. 139.
- 18 Crowl, D. A., Recent advances in flammability and explosion research, Third International Conference on Loss Prevention in the Oil, Chemical and Process Industries, Singapore, 4–8 December 2000.

Chapter 5

A liquid leak and fire and the hazards of amateurism

It is beginning to be hinted that we are a nation of amateurs.

Lord Rosebery (1847–1929), foreign secretary and prime minister, speaking in 1900

Two men were killed and several seriously injured when a leak of 4 tonnes of hot flammable hydrocarbon ignited. There was no explosion, only a fire which was soon extinguished. Material damage was relatively light – about $\pounds 2$ million at 2000 values – but the consequential loss (business interruption) was thirty times this figure.

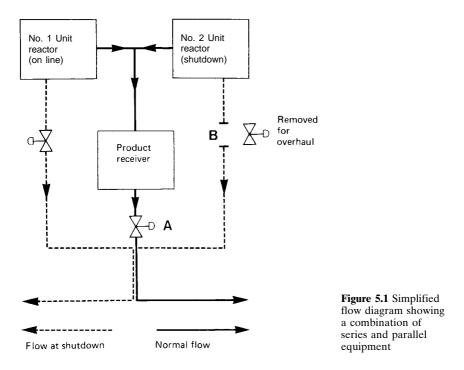
The hydrocarbon processing plant consisted of two parallel units which shared some equipment in common (Figure 5.1). One of the units was shut down for maintenance while the other continued on line. The unit under repair should have been isolated by slip-plates (spades) but unfortunately one of the interconnecting lines was overlooked. As a result the leak occurred.

We shall therefore look at:

- The action needed to prevent similar leaks in the future.
- Ways of reducing the probability of ignition.
- Ways of minimising the effects of the fire.
- The influence of the management experience and philosophy.

First, however, let us look at Figure 5.1 in more detail. The reaction sections of the two units were quite separate. Reaction product entered a common product receiver and was then further processed in a common unit. The product receiver could be by-passed by the lines shown dotted in Figure 5.1. These lines had been installed to make it easier to empty the reactors when they were being shut down and were used only occasionally. They were therefore overlooked when slip-plates were inserted to isolate the operating unit from the one that was to be maintained.

Valve B, in the by-pass line from the shutdown unit (No 2), had been removed for overhaul. A few hours later valve A was operated.



Hot hydrocarbon (boiling point about 85°C, temperature about 150°C and gauge pressure about 7 bar [100 psi]) travelled in the wrong direction along No 2 unit by-pass line and came out of the open end. Someone sounded the evacuation alarm and the eighty maintenance workers who were on the plant at the time, working on No 2 unit, started to leave. Unfortunately, for some of them the direct route to the main gate and assembly point lay close to the leak. As they were passing it, ninety seconds after the leak started, the hydrocarbon ignited. However, most of the maintenance workers escaped without injury.

Valve A had been operated remotely from the control room. There were no windows and the operator could not see the plant. He heard the evacuation alarm sound. He did not know the reason but as he had just operated valve A, he thought this might be connected in some way with the alarm and he shut it again. His prompt action prevented a much more serious fire.

Because the hydrocarbon was under pressure above its normal boiling point a very large proportion of the leaking material turned to vapour and spray. The fire was therefore much more extensive than that which would have followed the spillage of 4 tonnes of cold hydrocarbon. The initial flash fire covered a substantial area of the plant and this was followed by a smaller fire close to the point of leakage.

5.1 Prevention of the leak

The policy on the plant where the fire occurred was that equipment under repair should be isolated by slip-plates (or disconnection of a section of pipework) unless the repair job was a quick one. If a whole unit or section of a unit was shut down for maintenance then that unit or section could be isolated as a whole and it was not necessary to isolate each individual item of equipment. This was a sound policy and it was intended to follow it but unfortunately the little-used line between No 2 unit and the product receiver was overlooked. Although a permit-to-work was issued authorising the maintenance organisation to separate the two units it did not list each joint to be slip-plated or disconnected but merely said, 'Insert slipplates or disconnect joints to separate No. 1 unit from No. 2 unit'. The plant was not, of course, as simple as implied by Figure 5.1; it was a 'spaghetti bowl'.

Chapter 3 described an accident which occurred because a fitter was asked to remove 'all' the slip-plates from a vessel and left one in position. In the incident described in this chapter the foreman who was asked to decide where the slip-plates should be placed overlooked one of the connecting lines.

After the fire the following recommendations were made to prevent a similar incident in the future.

- (1) A schedule of isolations should be prepared well in advance of a shutdown, using the line diagrams, and checked on the ground by tracing all interconnecting lines. Particular care should be taken when tracing lines that are insulated together. Line diagrams should be kept up-to-date.
- (2) The joints to be slip-plated (or disconnected) should be marked with a numbered tag and listed individually on a permit-to-work. It is not sufficient to write on the permit, 'Fit slip-plates to separate No 1 unit from No 2 unit' or 'Slip-plate all inlet and exit lines on No 2 unit'.
- (3) If a plant contains two (or more) closely interconnected units then, whenever possible, one should not be maintained while the other is on line. If it is essential to do so then the two units should be widely separated physically and the isolations necessary should be agreed during design, not left for a foreman to sort out a few days before a shutdown.
- (4) Hazard and operability studies (Hazops)¹⁻³ should be carried out on all new designs and they should include a check that all equipment or sections of plant that may be maintained while the rest of the plant is on line can be simply and safely isolated.

These recommendations apply to all plants handling hazardous materials and not just to the plant where the fire occurred.

5.2 The source of ignition

The source of ignition was an unusual one and attracted widespread interest at the time. The company concerned issued a press release and reports appeared in several journals⁴. As a result little interest was shown, outside the company, in the reasons why the leak had occurred.

A diesel-engined vehicle was being used by the maintenance team who were working on the unit that was shut down. When the leak occurred hydrocarbon vapour was sucked into the engine through the air inlet and the engine started to race. The driver tried to stop the engine in the normal way, by isolating the fuel supply, but as the engine was getting its fuel through the air inlet it continued to race. Valve bounce occurred and the vapour cloud was ignited by flash-back from the cylinders.

The company concerned did not allow petrol (gasoline) engines into areas where flammable gases or liquids were handled but diesel engines were considered safe as they produced no sparks. The fire showed that they are as dangerous as petrol engines and should be treated with the same respect. In fact, several other leaks had been ignited by diesel engines in the same way, and in other ways, but they had received little publicity.

Since the time of the fire several proprietary devices have been devised which make it possible to shut down a diesel engine which is sucking in fuel through the air inlet. A valve in the air inlet closes and in addition a fire extinguishing agent such as carbon dioxide is injected into the air inlet. The devices can be operated by hand or they can be operated automatically by a flammable gas detector.

Diesel engines can ignite leaks in several other ways and if we wish to prevent them doing so the exhaust temperature should be kept below the auto-ignition temperature of the gas or vapour, a spark arrester and flame arrester should be fitted to the exhaust and the decompression control should be disconnected. The electrical equipment should be suitable for the area in which the equipment will operate, that is, Zone (Division) 1 or 2.

The following recommendations, of general applicability, were made after the fire⁵. They do not go as far as the recommendations made for the use of diesel engines in mines⁶.

(1) Diesel engines which operate for more than 1000 hours per year in Zone (Division) 1 or 2 areas should be fully protected with a device that enables them to be stopped if fuel is being sucked in through the air inlet, spark and flame arresters on the exhaust and suitable electrical equipment. Compressed air or spring starters should be used instead of electric starters. The exhaust temperature should be kept below the auto-ignition temperature of the materials which might leak and the decompression control should be disconnected. Fixed diesel engines should whenever possible be located in safe areas or, if this is not possible, their air supplies should be drawn from safe areas and their exhausts should discharge to safe areas, through long lines if necessary.

- (2) Vehicles which are used occasionally, for example, during maintenance operations, can be protected to a lower standard if they are never left unattended. They should, however, be fitted with a device which enables them to be shut down if fuel is being sucked in through the air inlet, the exhaust temperature should be below the auto-ignition temperature of the materials which might leak and the decompression control should be disconnected. If there are no flammable gas detector alarms in the area then portable ones should be installed.
- (3) Vehicles which are just passing through, for example, delivering or collecting materials, need not be protected at all but should not enter without permission from the process foreman. This permission should not be given unless conditions are steady and there are no leaks.

The effect of these recommendations was to discourage the use of cranes, welding sets, etc., in Zone (Division) 1 and 2 areas while plants are on line, while falling short of stopping it completely. When cranes were used, the use of hydraulic cranes in place of diesel electric cranes was encouraged.

5.3 Minimising the effects of the fire

The plant was a 'No Smoking' area and was therefore surrounded by a fence to control access. Only one gate was in regular use. As already stated the direct route to this gate and the prearranged assembly point, for some of the eighty maintenance workers, lay close to the leak. When the evacuation alarm sounded these men started to leave and were passing close to the leak when it ignited. Other men left in other directions by climbing the fence.

After the fire the rules were changed. Additional gates, which could be opened only from the inside, were installed and employees were told to leave by the nearest gate and make their way round the plant, if necessary, to the assembly point.

The fire drew attention to the fact that eighty men, in addition to the normal operating team, were working on a plant that was in partial operation. This is bad practice, as already stated, and plants should not be designed with closely-interconnected parallel units if the units are to be overhauled at different times.

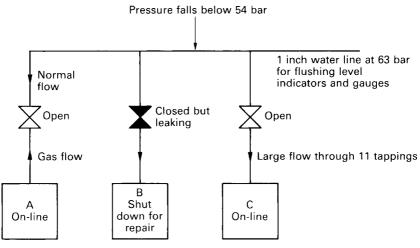
The congested design of the plant made rapid evacuation difficult and increased the damage caused by the fire. In addition the ground was sloped so that spillages flowed towards the centre of the plant instead of away from it (as in the accident described in Chapter 3). Much of the drainage flowed along open channels instead of underground drains. Both these features encouraged the spread of fire and considerable sums were spent afterwards in trying to alleviate them. It would have cost little more at the design stage if the ground had been sloped so that spillages ran away from the main items of equipment and drains were underground.

As already stated, the control room operators could not see the plant but they heard the evacuation alarm, one of them assumed that his last action might have been responsible, and reversed it. This prompt action prevented a more serious fire. The probability that an operator will take the correct action in such a situation may be increased if he can see the plant through the control room windows. Windows are a weak spot if a control room is being strengthened to resist blast but nevertheless many people believe that they are worth having in order to give the operators a view of the plant. In theory, all the information they need to control the plant can be obtained from instruments or closed circuit television. In practice, many operators feel that a view of the plant is helpful when things are going wrong. Windows need not be very big (up to 1 m²) and should be made of shatter-resistant glass.

5.4 The management experience and philosophy

If the explosion described in Chapter 4 was due to a blinkered attitude - deliberate isolation from the rest of the organisation - the fire just described was due to amateurism. The company involved had been engaged in batch chemicals production for many decades and were acknowledged experts. Sales of one product, which had started as a batch product, had grown so much that construction of a large continuous plant was justified, in fact several such plants had been built. The company had little experience of continuous production so they engaged a design contractor and left it to him. Unfortunately the contractor they chose produced a good process design but a poor engineering design. The plant was extremely congested, thus aggravating the effects of the fire, and the combination of single stream and parallel operation, with the two streams closely interconnected, both physically and in the line-diagram sense, made maintenance difficult and increased the likelihood of error. The drainage arrangements were almost scandalous.

The company was part of a larger group, and many of the other companies in the group were involved in the design and operation of continuous plants. They had learnt by bitter experience that they should not engage a contractor, however competent, and leave the design to him. They monitored the design closely as it developed. They had found that employment of a contractor did not reduce the amount of graduate engineer effort



Gasifiers - operating pressure 54 bar

Figure 5.2 Another accident due to a missing slip-plate. When the pressure in the water line fell, gas from gasifier A entered the water line, passed through the leaking valve into gasifier B and exploded

required, though it did, of course, vastly reduce the draughtsman effort required. However, less detailed supervision of contractors may be sufficient when a company has a long ongoing relationship with a single design contractor (or a small number of contractors) who is thoroughly familiar with the company's standards.

At no time did the staff of the batch company seek help or advice from the other companies in the group. It probably did not even occur to them that they might usefully seek advice. Like the unfortunate engineer at Flixborough who designed the pipe which failed (Chapter 8) they did not know what they did not know. The managers of the holding company allowed its component parts considerable autonomy in technical matters and never commented on choice of contractor or said who should be consulted. However, about two years after the fire there was a major re-organisation and responsibility for the plant involved in the fire, and other similar plants, was transferred to another part of the group.

As with the accident described in Chapter 4, it probably never occurred to the senior managers of the company that their actions, or inactions, had contributed towards it, that if they had taken advice from those more experienced in handling large continuous plants it might never have occurred. But again the chain could have been broken at any point. The accident would not have occurred if the senior managers had been less insular; equally, it would not have occurred if the foreman responsible for seeing that the slip-plates were fitted had inspected the plant more thoroughly. However, the foreman had more excuse; he was working under pressure. The senior managers had time to reflect on their decisions.

5.5 Consequential loss

As stated at the beginning of this chapter, the fire caused comparatively little material damage – mainly instruments and cables – but replacing them took a long time and the consequential loss of profit was thirty times the material damage. The company had taken out consequential loss (business interruption) insurance only a short time before the fire and




Figure 5.3 Summary of Chapter 5 - A liquid leak and fire - The hazards of amateurism

were glad that they had done so. The insurance companies were surprised at the extent of the business interruption caused by the combustion of four tonnes of hydrocarbon and their premiums for this type of insurance rose steeply.

5.6 Another incident involving shared equipment

Another incident involving shared equipment occurred on an ammonia plant on which there were three parallel gasifiers, A, B and C⁷ (Figure 5.2). They were distinct units but a common 1 inch (25 mm) line supplied water at a gauge pressure of 63 bar (910 psi) for flushing out level indicators and level gauges. The plant operated at a gauge pressure of 54 bar (780 psi).

Gasifiers A and C were on line and B was shut down for repair. A large amount of flushing water was used on C and the pressure in the water line near A and B fell below 54 bar. Gas from A entered the water line, entered B through a leaking valve and came out inside B where it was ignited by a welding spark. Fortunately no one was injured.

The connection from the water line to B gasifier had not been slipplated as no one thought it possible for gas to enter by this route. Afterwards separate water lines were run to the three gasifiers. Chapters 2 and 11 describe other incidents which started when backflow occurred into a service line.

5.7 Other accidents due to unsupervised contractors

To emphasise the importance of keeping an eye on contractors, here are two more examples of accidents where this was a major cause. One occurred in the mid-19th century and the other more recently. In contrast to the accident described above, both were due to poor construction rather than poor design.

The first was the collapse of a dam near Holmfirth, Yorkshire in 1852⁸. The owners of a group of small water-driven woollen mills clubbed together to fund the construction of several reservoirs to provide themselves with a better water supply. These were not mere millponds, storing enough water overnight for use the following day, but substantial reservoirs, intended to store water during the winter for use during the summer. The Bilberry dam, the one that collapsed, was 95 m (310 feet) long and 30 m (100 feet) high. At the time there were only seven dams in the UK more than 18 m (60 feet) high. The owners engaged a well-known engineer, George Leather, to design the dams but they did not see the need to supervise the construction and could not afford to pay him or anyone else to do so. Leather told the owners that the contractor's estimate was too low! Nevertheless, he did in fact pay some visits to the site but too late to spot the poor construction.

The design was typical of the time. A central wall of puddle clay, 5 m (16 ft) thick at the bottom tapering to 2.5 m at the top, was supported on both sides by stones and rubble. The clay made the dam watertight and the stones and rubble gave it mechanical support. To prevent water getting underneath the clay wall it extended into a trench, which went down to bedrock.

The contractor found a spring at the bottom of the puddle trench. Instead of piping it away, which he would have to do at his own expense, he tried to 'weight it down' with clay. This was not successful. The spring washed away some of the clay and dribbled out at the foot of the dam. Damage was made worse by the poor quality of the rubble. A depression formed at the top of the dam, which was now lower than the overflow. Following heavy rain the dam overflowed, rapidly eroded and collapsed. Eighty-one people were killed and damage was extensive; four mills were destroyed and 17 seriously damaged.

At the inquest the jury blamed the poor construction and the lack of supervision. They also blamed the owners for not lowering the level of the overflow to compensate for the depression in the dam. Although Leather said that he was not contracted to inspect the construction, nevertheless his reputation suffered and he retired a few years later.

5.8 The Heathrow tunnel collapse

In 1994 a new underground railway tunnel and station were under construction beneath the Central Terminal Area of London's Heathrow airport. During October a section of the station tunnel collapsed and this led to the partial collapse of a building above it. Further collapses occurred during the next few days but fortunately no one was injured. The tunnel was being constructed using a relatively new method known as the New Austrian Tunnelling Method (NATM), which had not previously been used in London clay.

According to the official report9,

In essence, BAA (British Airports Authority) decided that NATM works should be procured on a 'design and construct' basis rather than by the more traditional route whereby a client's engineer develops a design and exercises supervisory oversight during construction (p. 13).

The chosen approach substantially transferred the process risks connected with the use of new technologies from the client to the contractor and this limited the opportunities for direct intervention by the client team (p. 61).

By assigning the choice and control of NATM to the contractor, BAA lost the ability directly to influence the work and to play an active part in the associated instrument-based monitoring regime. BAA chose to oversee the construction work indirectly through a system of infrequent audits. These proved ineffectual (p. 62).

BAA's decision that they required staff competent in auditing rather than knowledgeable in tunnelling, further reduced their abilities to influence the work. BAA's management systems failed to challenge the contractor sufficiently robustly on safety-critical issues... (p. 62).

Unfortunately, the margin for error was small so that rigorous inspection during construction was necessary (p. 19). In addition, the contractor's workmanship was poor and when defects were noticed the remediation was inadequate (pp. 28, 36, 64). Warnings of imminent collapse were not recognised, partly because of the inexperience of the people on the job. There was no systematic method for the identification of critical failure mechanisms or major hazards such as collapse; risk analyses concentrated only on risks to individual workers (p. 19). 'A cultural mind-set focused attention on the apparent economies rather than the particular risks' (p. 57).

The principal contractor was fined $\pounds 1.2$ million, at the time the largest single fine ever imposed for an offence under the Health and Safety at Work Act, and a company providing expert advice to them was fined $\pounds 500\ 000$.

References

- 1 Kletz, T. A., *Hazop and Hazan Identifying and Assessing Process Industry Hazards*, 4th edition, Institution of Chemical Engineers, Rugby, UK, 1999.
- 2 Lees, F. P., *Loss Prevention in the Process Industries*, 2nd edition, Vol. 1, Butterworth-Heinemann, Oxford, UK, 1996, Chapter 8.
- 3 Knowlton, R. E., A Manual of Hazard and Operability Studies, Chemetics International, Vancouver, Canada, 1993.
- 4 For example, Chemical Age, 12 December 1969, p. 40 and 9 January 1970, p. 11.
- 5 Oil Companies Materials Association, *Recommendations for the Protection of Diesel Engines Operating in Hazardous Areas*, Wiley, Chichester, UK, 1977.
- 6 British Standard 6680:1985, Flameproof Equipment for Diesel Engines for use in Coal Mines and other Mines Susceptible to Firedamp.
- 7 Mall, R. D., Plant/Operations Progress, Vol. 7, No. 2, April 1988, p. 137.
- 8 Binnie, G. M., *Early Victorian Water Engineers*, Telford, London, 1981, Chapters 4 and 9(a).
- 9 Health and Safety Executive, *The Collapse of NATM Tunnels at Heathrow Airport*, HSE Books, Sudbury, UK, 2000.

A tank explosion – The hazards of optional extras

We have become amphibious in time. We are born into and spend our childhood in one world; the years of our maturity in another. This is the result of the accelerating rate of change.

B. W. Aldiss

An explosion followed by a fire occurred in a 1000 m³ fixed roof storage tank which was one-third full of a volatile hydrocarbon (Figure 6.1). The roof was blown off the tank but remained attached at one point. Application of the theoretical quantity of foam from hoses failed to extinguish the fire, either because the foam dried out before it reached the



Figure 6.1 The inside of the tank after the fire

surface of the burning liquid or because it was swept upwards by the rising plume of combustion products. However, a monitor delivering 23 m³/min (5000 gall/min) of foam extinguished the fire in ten minutes. Nobody was injured. The hydrocarbon (flash point 45°C) was unconverted raw material recovered from a product by distillation and was contaminated with 0.5% of a more volatile liquid which lowered the flash point to near ambient. The contaminant had a high conductivity. The tank was being used on balance, liquid being added to the tank and withdrawn for recycling at about the same rate (2 m³/h).

For a fire we need fuel, air (or oxygen) and a source of ignition and we shall consider these separately before looking at the weaknesses in the management systems. It is also useful to ask, when considering a fire or explosion, or indeed any accident, why it happened when it did and not at some other time.

6.1 The fuel

Despite the contamination of the liquid in the tank with 0.5% of a more volatile material its flash point was still above the ambient temperature. However, as a result of an upset on the distillation column the amount of contaminant in the incoming stream rose to 9% and the flash point fell. If this incoming liquid had been added to the base of the tank, the usual practice when adding liquid to a tank, the change in the composition of the liquid would have had little effect on the composition of the vapour. But the tank was fitted with a swing arm so that liquid could be withdrawn from any level. This swing arm was stuck in the fully raised position and could not, therefore, be used for withdrawing liquid from the tank which was one-third full. The swing arm was therefore being used for delivery and the normal delivery line into the base of the tank was being used for

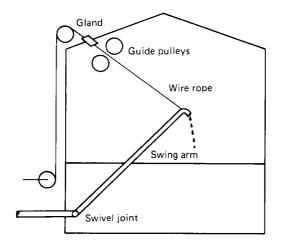


Figure 6.2 The tank was being splash-filled through a swing arm which was stuck in the raised position. (Drawing not to scale)

suction (Figure 6.2). As a result the composition of the vapour space reflected the composition of the incoming, splashing liquid rather than the composition of the bulk of the liquid in the tank and the vapour composition changed as soon as the composition of the incoming liquid changed. This probably explains why the explosion occurred soon after the upset on the distillation column.

The unit manager knew that it was bad practice to splash fill a tank but he felt he had no other option and he did not consider the risk serious as he thought the tank was blanketed with nitrogen. He had arranged for a spare branch near the base of the tank to be connected up so that it could be used for delivery and a plumber arrived to make the modification while the tank was on fire!

6.2 The air

It was company policy to blanket with nitrogen all fixed roof storage tanks containing hydrocarbons with flash points below or close to ambient temperature and the tank which exploded should have been blanketed. The system used was old-fashioned but quite effective if used correctly. All the fixed roof storage tanks were connected to a gasholder. When liquid was added to a tank nitrogen was pushed into the gasholder; when liquid was withdrawn from a tank, nitrogen was withdrawn from the gasholder. This system conserved nitrogen but today the value of the saving would not justify the cost of installing a gasholder. Customs and Excise regulations required the tanks to be manually dipped every month

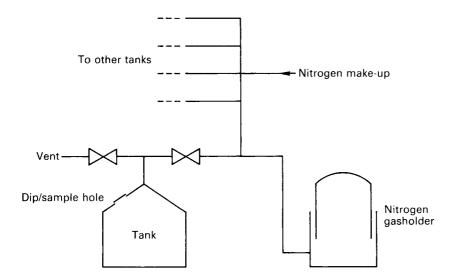


Figure 6.3 The tank was connected to the nitrogen gasholder but could be isolated and vented while it was dipped

and to do this they had to be disconnected from the gasholder and vented to atmosphere for a short time, otherwise nitrogen would be wasted and would also be discharged from the dip hole close to the dipper (Figure 6.3).

After the explosion it was found that the tank was disconnected from the gasholder and open to the atmosphere. The unit manager had personally inspected the tank seven months before the explosion, when it had been first used on its current duty, and at the time the valves on the tank had been set correctly. It is believed that during the intervening months the operator who dipped the tank had failed to reconnect it to the nitrogen system and that thereafter other operators had left it as they found it. No operator would admit that he found or left the valves in the wrong position. The manager and foremen had not looked at them during the seven-months period.

It was perhaps as well that the tank was disconnected from the nitrogen blanketing system as the nitrogen in the gasholder was found to contain 15% oxygen. If the tank had been connected to the gasholder and other tanks then the explosion might have spread through the connecting lines to every tank on the site. For once, two wrongs did make a right!

How did the air get into the nitrogen system? It is believed that it leaked in through tank sample and dip holes which had been left open and through an open-end which was discovered on one of the storage tanks. In addition it is possible that the gasholder may have been allowed to get down to its minimum position in which case air would have been sucked into the tanks through their pressure/vacuum valves (conservation vents).

After the explosion a special tank inspector was appointed to check the position of the nitrogen valves on every storage tank every day. He carried a portable oxygen analyser and also checked the composition of the atmosphere in each tank. There were many tanks on the site and it was considered that the foremen would not have time to personally inspect them regularly. In addition, it would have been a good idea to have installed a permanent oxygen analyser alarm on the gasholder.

6.3 The source of ignition

Several sources of ignition were considered and eliminated. At first static electricity was considered to be the obvious source but the filling rate was so low and the conductivity of the liquid so high that sufficient charge could not accumulate. A discharge from a mist of oil droplets was considered but an experiment (with water) showed that liquid falling the distance that it actually fell at the actual flow rate (2 m³/h) did not produce any significant amount of mist. The walls of the tank were examined for traces of pyrophoric or catalytically active material and the liquid was examined for traces of peroxides but nothing was found. External sources

of ignition could be ruled out as there was no welding or other hot work in progress anywhere near the tank at the time, the weather was fine and the tank was located in a 'No Smoking' area.

A possible source of ignition that could not be ruled out is based on an observation by the Safety in Mines Research Establishment¹ (now the Health and Safety Laboratory) that when a wire rope is subjected to friction small 'hairs' rubbed off the wire become incandescent. These hairs will not ignite methane but it is possible that they could ignite the hydrocarbon or the contaminant which both had a much lower auto-ignition temperature than methane. The swing-arm, which, as already stated, was stuck in the upright position, was supported by a wire rope which passed over a pulley inside the tank. The pulley was seized and the wire rope had been tightened to try to reduce the vibration of the swing-arm. It is therefore possible that the heat or frictional 'hairs' produced by the vibration of the rope against the pulley provided the source of ignition.

The incident illustrates the statement made in Chapter 4 that possible sources of ignition are so numerous that we can never be certain that we have eliminated them completely, even though we try to remove all known sources. Flammable mixtures should never be tolerated except in a few special cases when the risk of ignition is accepted. One such case is the vapour spaces of fixed roof storage tanks containing liquids of high conductivity such as alcohols and ketones as there is little or no chance of ignition by static electricity, if the tanks are earthed².

The company concerned required fixed roof tanks containing volatile hydrocarbons to be blanketed with nitrogen, as many explosions in such tanks have been reported in the literature³, but did not require blanketing on tanks containing high-conductivity liquids as very few explosions have been reported in such tanks. Although the tank which exploded contained hydrocarbon, the contaminant gave it a high conductivity. Should the policy therefore be revised? The company decided to continue with its policy of not blanketing tanks containing conducting liquids but to make it clear that splash filling and any form of mechanical movement or vibration could not be accepted. They did not have many plants in which tanks were connected by a common vent system but it was clear that such a system provided an ideal means of spreading an explosion from one tank to another and that any tanks connected to such a system should be blanketed.

6.4 An unlikely coincidence?

As in the accident described in Chapter 2, at first sight the explosion seems to have been the result of an unlikely coincidence, the loss of nitrogen blanketing, the rise in concentration of the volatile component and the source of ignition all occurred at the same time. Who could have foreseen that? In fact, the scene was set by three ongoing unrevealed or latent faults and when a fourth occurred, the explosion was inevitable. The three ongoing faults were:

- The nitrogen blanketing was out of use and probably had been for months.
- Splash filling had been in use for months.
- The source of ignition had probably been present for some time.

When the concentration of the volatile component in the inlet stream rose, as it was liable to do sooner or later, the splash filling ensured that the concentration in the vapour space also rose and an explosion was inevitable.

6.5 Limitation of damage

Fortunately the tank was provided with a weak seam roof. The roof/wall weld failed first, as it was supposed to do, and there was no spillage. The fire burned harmlessly in a confined space and caused little damage. If the tank had failed elsewhere burning liquid would have filled the bund which was shared with other tanks. The incident therefore shows the value of weak seam roofs.

A flare stack was located near the tank. Two guy ropes supporting this flare stack passed over the tank. The lower rope, which was close to the tank, was broken by the roof when it blew off. Fortunately the upper rope, though exposed to the heat, did not fail. If it had, the stack might have collapsed. Storage areas and operating plant should be better segregated.

6.6 Training and inspections

The explosion would not have occurred if the nitrogen blanketing system had been kept in working order. For any protective system to be kept in working order, those who operate it must be convinced of its value and regular checks must be made to make sure that it is in working order. These two actions go together. If managers do not make regular checks, then everyone assumes that it cannot be very important.

It is clear that operators, foremen and perhaps junior managers did not regard nitrogen blanketing as a major safety precaution. It was looked upon as an 'optional extra', to use a phrase from motor car catalogues: a luxury extra to adopt if you can but something that can be dropped if you are busy or nitrogen is scarce. In contrast, everybody regarded the prohibition of smoking as an important safety measure and there was no difficulty enforcing it. Incidents of smoking were almost unknown and the few that had occurred were confined to contractors, not regular employees.

The nitrogen blanketing system had been installed many years before. It had fallen into disuse but five years before the explosion, a survey of tank explosions had been made and a decision taken to bring the nitrogen blanketing back into use. The necessary instructions were issued but no attempt was made to explain to employees, at any level, why the change had been made. We do not live in a society in which management by edict is possible. People want to know why they are asked to do things, particularly when they are asked to change their habits. The management had failed to provide this explanation. A written explanation would not have been sufficient. Any such change in policy should be discussed with those who will have to carry it out and their comments obtained.

But explanations are not enough. They must be followed by regular audits or inspections to make sure that the new practices are being followed. The managers had also failed to provide these. After the explosion, as already stated, they appointed a full-time tank inspector, as there were so many tanks to be checked, and managers themselves made occasional checks.

This incident has been discussed on many occasions with groups of managers and design engineers, using the method described in Part 4 of the Introduction. Sometimes they comment on the rather old-fashioned nature of the nitrogen blanketing system and suggest a more modern once-through system. However, the old-fashioned system was quite safe if used properly. If people did not use the equipment provided, would they have used better equipment? Nevertheless, a once-through system is better as each tank is then isolated and if anything goes wrong with the blanketing on one tank it does not spread to the other tanks. Reference 4 describes an explosion in a pair of tanks which shared a common nitrogen system.

At Bhopal, where over 2000 people were killed in 1984, much of the safety equipment was out-of-use (see Chapter 10).

As already described, the tank had to be disconnected from the nitrogen system every month so that it could be dipped. This was tedious and so there was a temptation for operators to leave the tank disconnected ready for the next month. If the safe method of operation is more troublesome than the unsafe method then many people will follow the unsafe one. Systems should be designed so that safe operation is not difficult. If a dip-pipe had been installed in the tank it would have been possible to dip it without disconnecting it from the nitrogen system.

6.7 Other incidents

Explosions can spread from one tank to another through common vent systems as well as common nitrogen systems. In 1991 many tanks in a chemical storage depot at Coode Island, Melbourne, Australia were destroyed by fire. Whatever the source of ignition (sabotage was suggested⁵ but seems unlikely), the common vent system allowed the fire to spread from one tank to another.

The storage installation was originally constructed without a common vent system but one was installed later, and connected to a vapour recovery unit, to prevent discharge of vapours to atmosphere. A decision not to blanket with nitrogen was acceptable when each tank stood alone but not when they were connected together⁶. Once again we see a lesson learned once, learned again several decades later, though on the second occasion the 'tuition fees' were higher⁷. Once again we see the unpleasant and unforeseen side-effects of a change made with the commendable intention of improving the environment (see Chapter 26).

6.8 Avoiding the problem

Was it necessary to store the recovered hydrocarbon or to store so much? In the original design it was recycled as it was produced and there was no intermediate storage. The unit manager decided that buffer storage would make operation easier and as a spare storage tank was available he made use of it. He probably gave no thought to the increase in hazard or estimated the minimum quantity he could manage with. Storage of flammable liquids in tanks was an accepted hazard; he was making little increase in the total quantity on site and if he had not used the tank for his purpose somebody else would have put something else in it. Nevertheless large stocks are made up of smaller stocks and the need to keep storage to the minimum (for economic reasons as well as safety ones) should always be emphasised. 'What you don't have, can't explode.'

The accident at Bhopal in 1984 (Chapter 10) was also due to unnecessary storage of a hazardous intermediate.

6.9 Seeing the signal above the noise

This explosion occurred many years ago. Nevertheless all the lessons that can be learned from it, described above, are still relevant. Many accidents still occur because protective equipment is neglected or hazards are not explained to those who have to control them. These lessons were learnt in the company concerned. In addition, the incident had a wider effect. The company had a good safety record and attached great importance to safety but it was considered a non-technical subject. The safety officers were mainly non-technical and concerned themselves with mechanical hazards, protective clothing and similar matters. The explosion was the first of a series of accidents which were to occur in the next few years and which gradually led the management to realise that there was a need for a technical input to safety, for a safety adviser who understood the technology and could advise on the action needed to prevent the sort of accidents which were now occurring, accidents similar to those described in Chapters 4, 5 and 7 of this book.

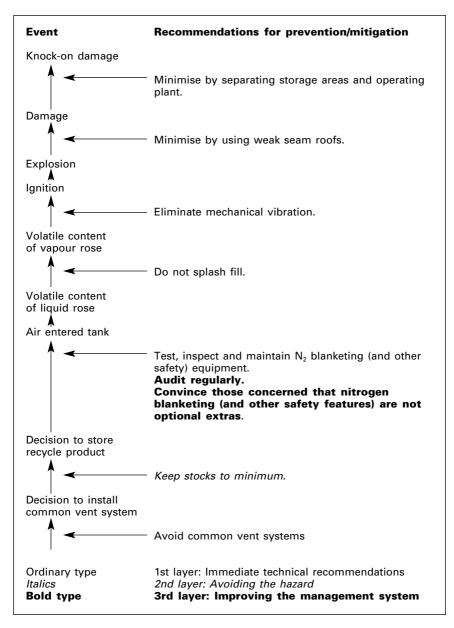


Figure 6.4 Summary of Chapter 6 - A tank explosion - the hazards of optional extras

What had changed? This is a matter of conjecture but the following factors were probably important: First, during the 1950s a new generation of plants had been built which were larger than those built before and operated at higher temperatures and pressures; leaks, if they occurred,

were therefore more serious. Second, plants were more dependent on instrumented protective systems but managers were slow to realise the amount of testing and maintenance that was required. Most of the operators had grown up on an earlier generation of plants and were slow to adapt to new ways. Managers did not realise the amount of retraining that was required.

Whatever the reasons for the changes, there is no doubt that it took several years and several serious fires and explosions before it was generally realised in the company that there had been a step change. Each fire and explosion was followed by a series of recommendations designed to remove the immediate technical causes, and to improve such matters as testing and inspection, but it was several years before it was realised that an entirely new approach, the loss prevention rather than the traditional safety approach, was needed. It is always difficult to see the signal above the noise when we do not know what signal to expect and we hope there is no signal at all.

References

- 1 Powell, F. and Gregory, R., *Technical Report No 41*, Safety in Mines Research Establishment, Sheffield, UK, 1967.
- 2 Kletz, T. A., 'Hazard analysis A quantitative approach to safety', *Major Loss Prevention in the Process Industries*, Symposium Series No 34, Institution of Chemical Engineers, Rugby, UK, 1971, p. 75.
- 3 Klinkenberg, A. and van der Minne, J. L., *Electrostatics in the Petroleum Industry*, Elsevier, Amsterdam, 1958.
- 4 Kletz, T. A., *What Went Wrong? Case Histories of Process Plant Disasters*, 4th edition, Gulf Publishing Co., Houston, Texas, 1998, Section 5.4.2.
- 5 van Renselaer, S., Industrial Fire Safety, Jan./Feb. 1993, p. 32.
- 6 Alexander, J. M., The Chemical Engineer, No. 514, 27 Feb. 1992, p. 4.
- 7 Kletz, T. A., Lessons from Disaster How Organisations have No Memory and Accidents Recur, Institution of Chemical Engineers, Rugby, UK, 1993.

Another tank explosion – The hazards of modification and ignorance

It happens, like as not, There's an explosion and good-bye the pot! These vessels are so violent when they split Our very walls can scarce stand up to it. –

> Geoffrey Chaucer (c. 1386), The Canon Yeoman's Tale in The Canterbury Tales, translated by Neville Coghill

One end of a horizontal cylindrical tank (volume 20 m³) was blown off killing two men who were working nearby (Figure 7.1). The tank was used to store a product of melting point 100°C which was handled as a liquid and kept hot by a steam coil. The gauge pressure of the steam was 100 psi (7 bar). The line into the tank was steam traced and insulated but any faults in the steam tracing or insulation resulted in the formation of plugs of solid; the line had had to be dismantled on several occasions to clear them. It was therefore emptied by blowing with compressed air after it had been used and it was again blown with compressed air, to prove that it was still clear, before it was used again.

The accident happened during this blowing operation. An operator connected an air hose to the transfer line at the production unit, about 200 m away, and then went to the tank to see if he could hear the air coming out of the vent – an open hole 3 inches diameter. The air was not getting through. He spoke to two maintenance workers who were working nearby on a job unconnected with the tank. He then went to report to his foreman that no air was coming out of the tank vent and that the transfer line was presumably choked, not for the first time! While he was talking to the foreman they heard a bang and going outside found that one end of the tank had blown off, killing the two maintenance workers.

It was later found that the vent was plugged with solidified product. The tank was designed to withstand a gauge pressure of 5 psi (0.3 bar) and would burst at a gauge pressure of about 20 psi (1.3 bar) so in retrospect it is not surprising that the plug of solid was stronger than the tank.




Figure 7.1 The end blown off the tank by gas pressure

In discussing this accident it will be convenient to deal with each aspect in turn – the control of plant modifications, the choking of the vent, knowledge of material strength and learning from the past – considering each at different depths.

7.1 The control of plant modifications

According to the design drawings a 6 inch diameter open hole was originally used as the tank vent. The plant had been in operation for about seven years and sometime during this period the 6 inch hole had been blanked off and an unused 3 inch opening on the tank used instead. (The tank was a second-hand one and was provided with more openings than were needed for its new duty.) No one knew when the change had been made, who authorised it, or why. No records had been kept. It is possible that the 6 inch hole allowed dirt to enter the tank and contaminate the product. Experience elsewhere on the plant, which had many similar tanks and handled many similar products, showed that while a 3 inch hole could block with solid it was most unlikely that a 6 inch one would do so. Blanking the 6 inch opening, which ended in a standard flange, and removing a blank from the 3 inch opening would have taken a fitter little more than an hour. The cost would have been negligible and no financial authorisation would have been required. The only paperwork needed would have been a permit-to-work which any of the shift foremen could have issued. Yet the modification led to the deaths of two men. The incident shows very clearly the results that can follow from unauthorised modifications and the need for a system to control them. References 1–4 and Chapters 1 and 8 describe other accidents that have resulted from modifications that had unforeseen side-effects and the first two references describe the essentials of a control system. This should consist of four parts:

- (1) Procedures No modification should be made to plant or process unless it has been authorised in writing by a competent person, who should normally be professionally qualified. Before giving that authorisation the competent person should specify the change in detail and should try to identify all the consequences, discussing the modification with experts in mechanical and electrical engineering, control, chemical reaction hazards, materials, etc., as appropriate. The various experts should normally meet together. If not, the competent person should discuss the modification with them individually. Circulating the proposal is rarely satisfactory. When the modification is complete, and before it is commissioned, the competent person should inspect it to see that his intentions have been followed and that the modification 'looks right'. What does not look right is usually not right and should be checked thoroughly (Figure 1.6).
- (2) Aids Substantial modifications should be subjected to a hazard and operability study (Hazop)^{5,6}. For minor modifications (for example, fitting an additional valve or sample point or making a small increase in the maximum permitted temperature or pressure) it is sufficient to complete a guide sheet or check list, designed to help people identify the consequences of the modification. One such guide sheet is shown in references 1, 2 and 5. The people completing the guide sheet should discuss it, not just pass it from one person to another.
- (3) *Training* People will follow this procedure only if they are convinced that it is necessary. A training programme is needed. A discussion of accidents that have occurred as the result of ill-considered modifications is more effective than a lecture. Suitable slides and notes are available from the Institution of Chemical Engineers⁷ (see Introduction, Part 4).
- (4) *Monitoring* As with all safety procedures, regular auditing, to make sure that the system is being used, is necessary.

7.2 The vent was a relief valve

An open vent is in effect a relief valve. It is a very simple relief valve but it fulfils the function of a relief valve and it should be treated with the same respect, that is, it should be registered for regular inspection (to make sure that its size has not been changed and that it is not obstructed) and it should not be altered in any way without going through the same procedure as we go through before modifying a relief valve.

Unfortunately those concerned did not realise this. No process manager, foreman or operator would dream of asking a fitter to replace a relief valve by a smaller one unless calculation has shown that a smaller one is adequate and no fitter would carry out the replacement. Yet replacement of a 6-inch vent by a 3-inch one seems to have been done at the drop of a hat. Many companies still treat open vents with less respect than relief valves. Let us hope they learn from this incident and do not wait until a similar one occurs on their own plant.

As stated in Chapter 1, equipment whose size or existence has been taken into account in sizing a relief valve or vent, such as non-return (check) valves, control valve trims and restriction orifice plates, should also be registered for regular inspection and should not be modified or removed without checking that the size of the relief valve or vent will still be adequate.

As already stated the 6 inch hole was fitted with a standard flange, a survival from the vessel's previous duty. This made it too easy for the vent to be blanked. Vent openings should be designed so that they cannot easily be blanked.

7.3 The choking of the vent

Choking of the vent could have been prevented by retaining its original 6 inch size. It could also have been prevented by heating the vent (with steam or electric tracing) and/or by inspecting the vent to see if it was choked and rodding it clear if necessary. Some operators did this but the access was poor and others did not bother. After the accident it came to light that one of the shift foremen had complained to the manager several times about the difficult access and had asked for improvements to be made but nothing had been done.

Nothing had been done because the choking of the vent was looked upon, by all concerned, as an inconvenience rather than a hazard and improvements got the priority given to an inconvenience, not the priority given to a hazard. Nobody realised that the vessel was too weak to withstand the air pressure, if the vent was fully choked.

After the accident changes were made to the vent, and to the vents on 200 similar tanks. The vents were steam jacketed, fitted with flame traps (the reason for these is described later) and, in case the vents should choke, a steam-heated blow-off panel was provided (see Section 7.6). The access was also improved. Each vent was inspected every day to make sure that it was clear and that the steam heating was in operation. The frequency of inspection was much higher than for a normal relief valve,

where once every two years is considered adequate, but was necessary as the vents can choke quickly if the steam supply fails. A special inspector had to be appointed as the volume of work involved was considered too much for the operators.

There may be many other operators, and managers who do not know the strength of their equipment. All plant staff should know the pressures, temperatures, concentrations of corrosive materials, and so on that their equipment can safely withstand and the results that will follow if they go beyond them.

The operators found it hard to believe that a 'puff of air' had blown the end off the tank and explosion experts had to be brought in to convince them that a chemical explosion had not occurred. On many other occasions operators have been quite unaware of the power of compressed gases⁸.

7.4 Mitigation of consequences

An ordinary atmospheric pressure storage tank would have been adequate for the storage of the product. A second-hand pressure vessel was used as it happened to be available. The designer probably thought that by using a stronger vessel than necessary he was providing increased safety. In fact he was not. If an atmospheric pressure tank had been used and its vent had choked, the roof would have blown off at a gauge pressure of about 24 inches of water (less than 1 psi or about 6 kPa), not 20 psi, and the energy released would have been correspondingly less, though still high enough to kill someone who was standing in the direction of failure. However, as atmospheric pressure storage tanks are vertical cylinders, normally with weak seam roofs which blow off if the tank is overpressured, it is unlikely that anyone will be in the way. In contrast, if the end comes off a horizontal cylinder, someone is more likely to be in the way.

Similarly, if vessels are exposed to fire, weaker vessels fail at lower pressures, with less disastrous consequences, than stronger vessels⁹.

Designers should therefore:

- Remember that stronger does not always mean safer.
- Consider the way in which equipment will fail (see also Section 2.7, penultimate paragraph).

Alternatively, the tank could have been designed to withstand the full pressure of the compressed air, but this would be an expensive solution.

7.5 Could it have been a chemical explosion?

The product in the tank had a flash point of 120°C and was kept at about 150°C, so a flammable atmosphere was present in the tank. There was no

evidence that a chemical explosion had occurred and the tank failed at exactly the time that it was calculated the pressure would have risen to the bursting pressure. Nevertheless it is not good practice to blow compressed air into a tank containing flammable vapour and after the incident nitrogen was used instead. As air might diffuse into the tank a flame arrester was fitted in the vent. Two hundred other tanks in the plant were treated similarly.

7.6 The flame trap assembly

Figures 7.2 and 7.3 illustrate the flame trap assembly that was fitted to 200 tanks, in place of the manhole cover, after the accident¹⁰. The device consisted of a short length of steam-jacketed pipe into which a crimped ribbon flame arrester was fitted. A long handle on the flame arrester enabled it to be removed, without the use of tools, and held up to the light for inspection. The inspector could also look through the vent hole into the tank to see that there was no obstruction. Adequate access was, of course, provided. Should the flame trap have choked, or been unable to pass the required quantity of gas, a loose D-shaped lid lifted and relieved the pressure. A chain prevented the lid going into orbit. Steam tracing prevented the lid from being stuck in position by adhering solid.

The steam jacket extended at least 3 inches (75 mm) into the tank to prevent a bridge of solid forming across the bottom. The flame arrester was about 9 inches (225 mm) from the bottom of the vent and about 3–4 inches (75–100 mm) from the top.

Manufacturers of flame arresters can supply data on the gas flows through them at various pressure drops. For example, a 4.66 inch (118 mm) diameter flame arrester, 0.75 inch (20 mm) thick, will pass 700 m³/h of air at a pressure drop of 8 inches (200 mm) of water (2 kPa).

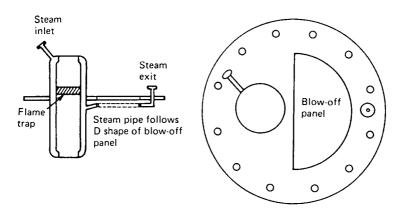


Figure 7.2 The flame trap assembly which was fitted in place of the man-hole cover. (a) Elevation section. (b) Plan from above




Figure 7.3 The flame trap assembly, showing how the flame trap can be removed for inspection

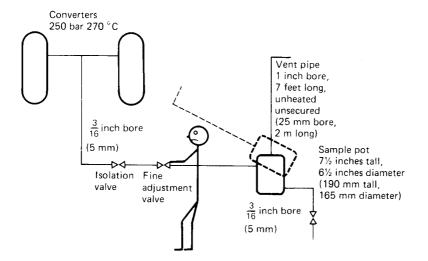


Figure 7.4 An attempt to clear a choke and obtain a sample from the line joining two reactors

7.7 Learning from the past

During the investigation someone recalled that a similar accident had occurred about 20 years before and after much searching the report was found. Another man had been killed by a choked vent about 100 m away although in a unit under the control of a different department.

A vegetable oil was being hydrogenated on a pilot plant and samples had to be taken from the line joining two reactors (Figure 7.4). The sample pot was filled by opening the isolation valve and cracking open the fine adjustment valve. Both valves were then closed and the sample drained into a sample can. As the oil and product had a melting point of 20°C, all lines were steam traced, except for the vent line.

Two weeks after start-up the operator was unable to get a sample. Suspecting a choke, his chargehand tried to clear it by opening the isolation and drain valves fully and then gradually opening the fine adjustment valve. The vent pipe moved suddenly and hit the chargehand on the head.

The sample pot and vent line had not been clamped and were free to rotate by partially unscrewing the flange on the inlet pipe. It had been intended to clamp them but this had been overlooked. It is believed that there was a choke somewhere in the system, probably in the vent pipe which was not heated, and that when it cleared the back pressure from the sudden rush of gas caused the vent pipe to move backwards.

The main recommendation of the report was that plants handling materials which are solid at atmospheric temperature should be adequately heated. This applied particularly to the vent pipe.

Many other examples could be quoted of serious accidents which have been forgotten, or not made known to other departments of the same organisation, and which have been repeated after 10 or more years¹¹. Another was described in Chapter 4. (Less serious accidents are forgotten more quickly and repeated more often.) This will continue unless companies take action to keep memories alive and remind people of the lessons of past accidents. This is discussed further in Chapter 30 and in reference 11.

7.8 Coincidences

The tank which failed was used as the feed vessel for the packing building and was located on the roof of the building. It was not visited very often but unfortunately its end blew off at a time when two men were working nearby on other equipment. If a quantitative risk assessment had been carried out the chance of anyone being killed by the vessel bursting would have been estimated as one in hundred or less. Nevertheless two men were killed. This is the only accident in this book in which a true coincidence, as distinct from the phoney coincidences discussed in Section 2.7, played a part. On other occasions equally unlikely coincidences have

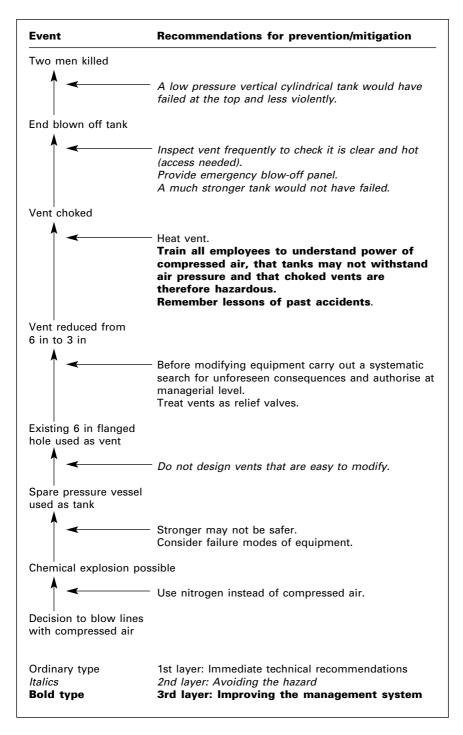


Figure 7.5 Summary of Chapter 7 – Another tank explosion

prevented death or injury, for example, when someone has left the site of an explosion a few minutes before it occurred.

References

A brief account of this accident originally appeared in reference 10.

- 1 Kletz, T. A., Chemical Engineering Progress, Vol. 72, No. 11, Nov. 1976, p. 48.
- 2 Lees, F. P., *Loss Prevention in the Process Industries*, 2nd edition, Vol. 2, Butterworth-Heinemann, Oxford, UK, 1996, Sections 21.22–21.24.
- 3 Kletz, T. A., *What Went Wrong? Case Histories of Process Plant Disasters*, 4th edition, Gulf Publishing Co., Houston, Texas, 1998, Chapter 2.
- 4 Sanders, R. E., Chemical Process Safety Learning from Case Histories, Butterworth-Heinemann, Woburn, MA, 1999.
- 5 Kletz, T. A., *Hazop and Hazan Identifying and Assessing Process Industry Hazards*, 4th edition, Institution of Chemical Engineers, Rugby, UK, 1999.
- 6 Knowlton, R. E., A Manual of Hazard and Operability Studies, Chemetics International, Vancouver, Canada, 1992.
- 7 Modifications The Management of Change Interactive Training Package No. 025, Institution of Chemical Engineers, Rugby, UK, 1994.
- 8 Kletz, T. A., *An Engineer's View of Human Error*, 3rd edition, Institution of Chemical Engineers, Rugby, UK, 2000, Section 2.2.
- 9 Kletz, T. A., *Dispelling Chemical Engineering Myths*, Taylor & Francis, Philadelphia, PA, 1996, Section 4.
- 10 Kletz, T. A., Plant/Operations Progress, Vol. 1, No. 4, Oct. 1982, p. 252.
- 11 Kletz, T. A., Lessons from Disaster How Organisations have No Memory and Accidents Recur, Institution of Chemical Engineers, Rugby, UK, 1993.

Chapter 8 Flixborough

We often think, naively, that missing data are the primary impediments to intellectual progress – just find the right facts and all problems will disappear. But barriers are often deeper and more abstract in thought. We must have access to the right metaphor, not only to the requisite information.

S. J. Gould, The Flamingo's Smile

The explosion in the Nypro factory at Flixborough, England on 1 June 1974 was a milestone in the history of the chemical industry in the UK. The destruction of the plant in one almighty explosion, the death of 28 men on site and extensive damage and injuries, though no deaths, in the surrounding villages showed that the hazards of the chemical industry were greater than had been generally believed by the public at large. In response to public concern the government set up not only an enquiry into the immediate causes but also an 'Advisory Committee on Major Hazards' to consider the wider questions raised by the explosion. Their three reports¹ led to far-reaching changes in the procedures for the control of major industrial hazards. The long-term effects of the explosion thus extended far beyond the factory fence.

The plant on which the explosion occurred was part of a complex for the manufacture of nylon, jointly owned by Dutch State Mines (55%) and the UK National Coal Board (45%). It oxidised cyclohexane, a hydrocarbon similar to petrol in its physical properties, with air to a mixture of cyclohexanone and cyclohexanol, usually known as KA (ketone/alcohol) mixture. The reaction was slow and the conversion had to be kept low to avoid the production of unwanted by-products so the inventory in the plant was large, about 400 tonnes². The reaction took place in the liquid phase in six reaction vessels, each holding about 20 tonnes. The liquid overflowed from one reactor to another while fresh air was added to each reactor (Figure 8.1). Unconverted raw material was recovered in a distillation section and recycled. Similar processes were operated, with variations in detail, in many plants throughout the world.

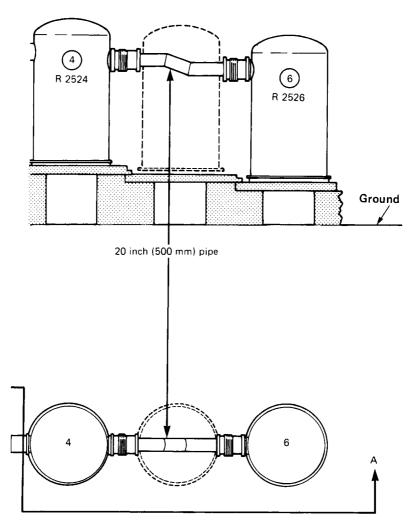


Figure 8.1 Arrangement of reactors and temporary pipe at Flixborough. (Reproduced by permission of the Controller of Her Majesty's Stationery Office)

One of the reactors developed a crack and was removed for repair. In order to maintain production a temporary pipe was installed in its place. Because the reactors were mounted on a sort of staircase, so that liquid would overflow from one to another, this temporary pipe was not straight but contained two bends (Figure 8.1). It was 20 inches diameter although the short pipes which normally joined the reactors together were 28 inches diameter. Calculation showed that 20 inches would be adequate for the flow rates required. Bellows, also 28 inches diameter, were installed between each reactor and these were left at each end of the temporary pipe.

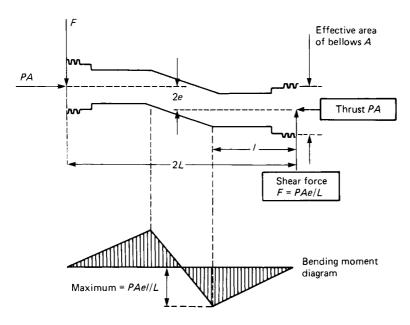


Figure 8.2 Sketch of pipe and bellows assembly showing shear forces on the bellows and bending moments in the pipe (due to internal pressure only). (Reproduced by permission of the Controller of Her Majesty's Stationery Office)

The men who were charged with the task of making and installing the temporary pipe were men of great practical experience and drive – they constructed and installed it and had the plant back on line in a few days. However, they were not professionally qualified and did not realise that the pipe and its supports should have been designed by an expert in piping design. Their only drawing was a full-size sketch in chalk on the workshop floor. The only support was a scaffolding structure on which the pipe rested.

The temporary pipe performed satisfactorily for two months until a slight rise in pressure occurred. The pressure was still well below the relief valve set point but nevertheless it caused the temporary pipe to twist (Figure 8.2). The bending moment was strong enough to tear the bellows and two 28 inch holes appeared in the plant. The cyclohexane was at a gauge pressure of about 10 bar (150 psi) and a temperature of about 150°C. It was thus under pressure above its normal boiling point (81°C) and a massive leak occurred as the pressure was reduced. It was estimated that about 30–50 tonnes escaped in the 50 seconds that elapsed before ignition occurred. The source of ignition was probably a furnace some distance away.

The resulting explosion, one of the worst vapour cloud explosions that has ever occurred, destroyed the oxidation unit and neighbouring units and caused extensive damage to the rest of the site. In particular the company office block, about 100 m away, was destroyed and had the explosion occurred during office hours, rather than at 5 pm on a Saturday, the death toll might have been about 128 instead of twenty-eight. There is a detailed account of the explosion and of the events leading up to it in the official report³ and in reference 4.

Instead of looking at the outer layers of the onion first and then the inner layers, it will be convenient to look at the various events leading up to the accident, summarised in Figure 8.4, in the order in which they occurred.

8.1 Reduction of inventory

One of the most important lessons to be learned from Flixborough, perhaps the most important, was ignored in the official report and in most of the other papers which have appeared on the subject: If the inventory had been smaller the leak would have been less. What you don't have, can't leak. In fact, it was Flixborough that made chemical engineers realise that it might be possible to reduce inventories. Before Flixborough most companies designed plants and accepted whatever inventory was called for by the design. Many companies still do so. However, an increasing number now realise that if we set out to reduce inventories it is often possible to do so and that the resulting plants are cheaper as well as safer. They are cheaper because less added-on protective equipment is needed, and has to be tested and maintained, and because a smaller inventory means smaller, and therefore cheaper, equipment. My book Process Plants: A Handbook for Inherently Safer Design⁵ and other publications⁶ give many examples of what has been and might be done. Such plants are said to be inherently safer to distinguish them from conventional or extrinsically safe plants where the safety is obtained by adding on safety features.

Let us look at the scope for inventory reduction in the process operated at Flixborough. The output of the plant was about 50 000 tonnes/year KA. Assuming a linear velocity of 0.5 m/s, it could all have passed through a pipe 1.6 inches diameter. Any larger pipe is a measure of the inefficiency of the chemical engineering. Actual pipe sizes ranged up to 28 inches, so the cross-section of the pipe, and thus the flow rate, was $(28/1.6)^2 = 300$ times greater than the theoretical minimum. This is a bit unfair as the 28 inch pipes were made larger than necessary for the liquid flow so that the gas pressures in the reactors were the same. Photographs of the plant suggest that liquid lines were at least 12 inches diameter. The 'inefficiency' or 'hazard enhancement' index was thus $(12/1.6)^2 = 56$. Was it possible to reduce it?

The inefficiency was so large because the reaction was slow and conversion low (about 6%). The reaction takes place in two stages, oxidation to a peroxide followed by its decomposition. The first stage is not really slow. Once the molecules come together they react quickly. It is the mixing that is slow, the chemical engineering rather than the chemistry, so if the mixing can be improved, reaction volume can be reduced. The second stage is slow and a long residence time is therefore required. If it could take place in a long thin tube instead of a vessel, leaks would be unlikely, would be restricted by the size of the tube and could be stopped by closing an emergency valve. Higher temperatures would increase the rate of decomposition.

Conversion was low because if more air is used to increase conversion it is difficult to ensure that the air is intimately mixed with the hydrocarbon, and high local concentrations cause unwanted by-products to be formed. If a better method of mixing air and hydrocarbon can be found then conversion can be increased; one possible method would be to mix them under conditions in which reaction cannot occur and then change conditions so that reaction becomes possible. For example, they could be mixed at a temperature too low for reaction to occur and then heated.

Another problem that would have to be overcome in a new design would be cooling. The heat of reaction is considerable and is removed by evaporation and condensation of unconverted cyclohexane, and its return to the reactor. About 7 tonnes have to be evaporated for every tonne that reacts. A higher conversion process would require a large heat exchange area, a property of long thin tubes, unless some other method of energy removal, such as electricity generation in fuel cells, can be devised⁷.

Of course, the company concerned, Nypro, cannot be blamed for adopting a high-inventory process. They were using much the same process as every other manufacturer of nylon and were following 'best current practice'. It simply had not occurred to the industry as a whole that inventory reduction was either possible or desirable. The chance of a major escape was considered so low that the large inventory was not looked upon as a hazard and everyone was so used to the process that its gross inefficiency was accepted without comment or complaint. Yet most of the material in the plant was getting a free ride; it was going round and round with only a small proportion being reacted and removed at each pass. What would we think of an airline which flew from London to New York and back with only 6% of the passengers alighting on each round trip, the rest staying on board to enjoy the movies?

Following Flixborough one company did devise a lower inventory process but abandoned the development programme when it became clear that no new plants would be needed in the foreseeable future. Union Carbide have described an improved pot reactor for gas/liquid reactions⁸. The gas is added to the vapour phase and is pulled down into the liquid by a down-pumping impeller which is used in place of a conventional stirrer. Higher gas solution rates are said to be obtainable without the risk of high local concentrations and the conversion is improved.

The Flixborough explosion thus demonstrates the desirability of reducing inventories. It also shows that the most important inventories to reduce are those of flashing flammable or toxic liquids, that is, liquids under pressure above their normal boiling points. Suppose a 2-inch hole appears in a line or vessel carrying a liquid such as petrol at a gauge pressure of 7 bar (100 psi) and at atmospheric temperature. Liquid will leak out at a rate of about 3 tonnes/minute but very little vapour will be formed (unless the liquid leaks at a high level and falls over the structure) and the chance of an explosion or large toxic cloud is very small. If the line or vessel contains a gas such as propane at the same pressure and temperature, the leak will be much smaller, about 1/4 tonne/minute, it may disperse by jet mixing and again the vapour cloud will not be large. However, if the line or vessel contains petrol at the same pressure but at a temperature of 100°C, above its normal boiling point, the liquid will again leak at a rate of about 3 tonnes/minute but will then turn to vapour and spray. The spray is just as explosive and just as toxic as the vapour and a large explosive or toxic cloud will be formed. Most unconfined vapour cloud explosions have resulted from leaks of flashing flammable liquids such as liquefied petroleum gas or hot hydrocarbon under pressure9, and most toxic incidents from leaks of liquefied toxic gases such as chlorine or ammonia.

Since 1974 progress towards inherently safer plants, though significant, has been slower than was hoped. In part this has been due to recessions in the chemical industry - few new plants have been built - but there are also other reasons: our natural caution and conservatism when innovation is involved and the fact that inherently safer designs require more time during the early stages of design for alternatives to be evaluated and new ideas developed, time which is often not available if the plant is to be ready in time to meet a market opportunity. This applies to all innovation but particularly to innovation in the field of safety as in most companies safety studies do not take place and safety people do not get involved until late in design. If we are to develop inherently safer designs, we need to carry out studies similar to hazard and operability studies (Hazops) much earlier in design, at the conceptual stage when we are deciding which process to use, and at the flowsheet stage, before detailed design starts. These studies should be additional to the usual Hazop of the line diagram and will not replace it. In addition, Malpas¹⁰ suggests that during design, one member of the design team should be responsible for thinking about the plant after next, as during design we are conscious of all the changes we would like to make but cannot make as there is insufficient time. These constraints on the development of inherently safer designs are discussed in more detail in references 5 and 11.

8.2 The control of process modifications

Why did a crack appear in one of the reactors? There was a leak of cyclohexane from the stirrer gland and, to condense the leaking vapour, water was poured over the top of the reactor. Plant cooling water was used as it was conveniently available. Unfortunately the water contained nitrates and they caused stress corrosion cracking of the mild steel pressure vessel (though fortunately not of the stainless steel liner). Nitrate-induced cracking was well known to metallurgists but was not well known, in fact, hardly known at all, to other engineers¹².

The next section of this chapter and the explosion described in Section 7.1 show the importance of controlling plant modifications. Process modifications, as this crack shows, can also produce unforeseen results. No change in operating conditions, outside the approved range, should be made without going through the procedure described in Section 7.1, that is, they should not be made until they have been authorised by a professionally qualified manager who should first use a systematic technique to help him identify the consequences. Pouring water over equipment was at one time a common way of providing extra cooling but it is nevertheless a process change that should go through the modification procedure. *The more innocuous a modification appears to be, the further its influence seems to extend.*

However, no great blame can be attached to the Nypro staff. They did what many people would have done at the time. The purpose of investigations, and of this book, is not to find culprits but to prevent future accidents.

8.3 The control of plant modifications

As already described, the temporary pipe was installed very quickly, to restore production, and there was no systematic consideration of the hazards or consequences. One of the main lessons to be learned is that stated in Section 7.1: no modification should be made until it has been authorised in writing by a competent person who should normally be professionally qualified, and that before giving that authorisation the competent person should try to identify all the consequences and should specify the change in detail. When the modification is complete and before it is commissioned he should inspect it to see that his intentions have been followed and that the modification 'looks right'. In particular, the modification should be made to the same standard as the original design and this standard should be specified in detail. In addition, there should be a guide sheet or check list to help the competent person identify the consequences and a training programme is needed to convince people that the modification control procedure is necessary. As with all procedures, regular monitoring is needed to make sure that the procedure is being followed.

Note that modifications to supports can be as important as modifications to equipment and that if pipes are being modified the supports need as much consideration as the pipe itself.

8.4 The need for suitably qualified staff

The reference to professional qualifications is important. The men who constructed the temporary pipe did not know how to design large pipes capable of withstanding high temperatures and pressures. Few engineers do. It is a specialised branch of mechanical engineering. However, a professional engineer would have recognised the need to call in an expert in piping design. The men who constructed the pipe did not even know that expert knowledge was needed: *They did not know what they did not know*. As a result they produced a pipe that was quite incapable of withstanding the operating conditions. In particular, to install an unrestrained pipe between two bellows was a major error, specifically forbidden in the bellows manufacturer's literature.

At the time the pipe was constructed and installed there was no professionally qualified mechanical engineer on site, though there were many chemical engineers. The establishment called for one professional mechanical engineer, the works engineer, but he had left and his successor, though appointed, had not yet arrived. Arrangements had been made for a senior engineer of the National Coal Board, who owned 45% of the plant, to be available for consultation, but the men who built the pipe did not see the need to consult him. Another lesson of Flixborough is, therefore, the need to see that the plant staff are a balanced team, containing people of the necessary professional experience and expertise. On a chemical plant mechanical engineering is as important as chemistry or chemical engineering. To quote a former chief engineer of ICI's Billingham Division, *A place like Billingham is really engineering; chemistry is only what goes through the pipes*.¹³

Since Flixborough most chemical plants have reduced staff but the need for professional expertise remains as great as ever. For example, a plant which at one time employed an electrical engineer may no longer do so, the control engineer having to act as electrical engineer as well. There is an electrical engineer available for consultation somewhere in the company, but will the control engineer know when to consult him? Will he know what he does not know?

Should the chemical engineers have noticed that the temporary pipe did not look right? At the time some of my colleagues said that if they had been on the plant they would have questioned its design. Others thought that it was unreasonable to expect a chemical engineer to do so and certainly those who were on the plant cannot be blamed for not noticing mechanical design errors. The official report³ suggested that the training of engineers should be more broadly based. 'Although it may well be that the occasion to use such knowledge will not arise in acute form until an engineer has to take executive responsibility it is impossible at the training stage to know who will achieve such a position' (paragraph 210).

The explosion does also show the importance of plant staff, at all levels from the most senior downwards, spending part of each day out on the plant looking round. A plant cannot be managed from an office. Unfortunately, too many managers find that the volume of paperwork provides a good excuse for staying in the warmth and comfort of their offices.

If a chemical engineer had felt that the appearance of the temporary pipe was not right he might have felt that it was none of his business. Perhaps the mechanical engineers would resent his interference. Presumably they know their job. Better say nothing. Flixborough shows us that we should never hesitate to speak out if we suspect that something may be wrong.

In the light of Flixborough, companies should ask themselves not only if they have enough mechanical engineers, electrical engineers and so on, but also if their safety advisers have the right technical knowledge and experience and sufficient status for their opinions to carry weight. In high technology industries the safety adviser needs to be qualified and experienced in the technology of the industry, with previous line management experience, or the managers will not listen to him. He needs to be a numerate man, able to assess risks systematically and numerically, and a good communicator¹⁴.

According to Correlli Barnett, the British have a complacent – even arrogant – belief in the ability of 'the practical man' who has learnt his trade on the job, compared with the professionally qualified man. Practical men such as Arkwright and Watt were indeed the foundation of the industrial revolution but today, Barnett says, this belief in the self-taught man, despite his ignorance of scientific principles, makes Britain slower than its rivals in adopting new technologies, products and markets¹⁵.

8.5 Robust equipment preferred

No criticism can be made of the manufacturers of the bellows. They were misused in a way specifically forbidden in their literature. Nevertheless bellows are inevitably a weak link, they will not withstand poor installation to the same extent as fixed pipework, and they should not be used when hazardous materials are handled. Instead expansion loops should be built into the pipework.

Generalising, we should, whenever possible, avoid equipment which will not withstand mistreatment. Flexible hoses are another example. To use a computer phrase, whenever possible we should use equipment which is 'user-friendly'⁵.

8.6 Plant layout and location

It is almost impossible to prevent ignition of a leak the size of that which occurred at Flixborough. (Not all such leaks ignite, but it is often a matter of chance which ones do or do not.) The leak may spread until it reaches a source of ignition. However, it is possible to locate and lay out a plant so that injuries and damage are minimised if an explosion occurs.

Most of the men who were killed were in the control room and were killed by the collapse of the building on them. Since Flixborough many companies have built blast-resistant control rooms, able to withstand a peak reflected pressure of 0.7 bar (10 psi). They are not designed to withstand repeated explosions but to withstand one explosion. They may be damaged but should not collapse, thus protecting the men inside and also preserving the plant records which may help the subsequent investigation. Reference 16 gives a design procedure.

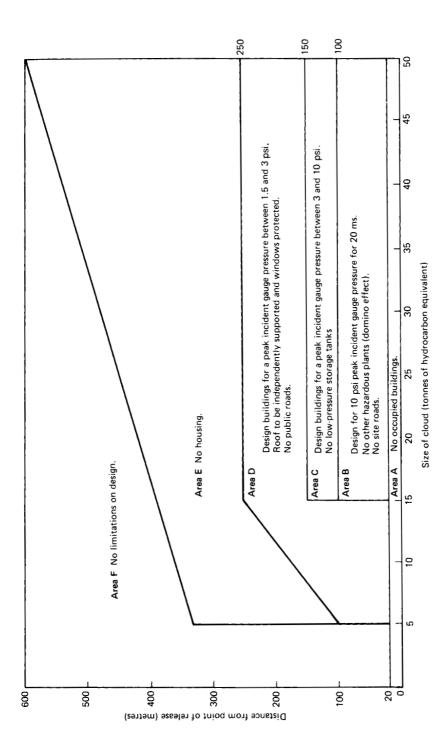
Is it right to protect the men in the control room and ignore those who are outside? At Flixborough most of those outside survived. Men in an ordinary unreinforced building are at greater risk than those outside.

The control room has to be near the plant but other occupied buildings can usually be placed further away so that they need not be strengthened. Office blocks and other buildings containing large numbers of people should certainly never be located close to the plant, as at Flixborough. If, for any reason, an occupied building has to be near the plant, then it should be strengthened. How near is near? To answer this question, I suggest the following procedure¹⁷:

- (1) Estimate the largest leak that should be considered, ignoring vessel failures, taking pipe failures into account but also taking credit for remotely operated emergency isolation valves.
- (2) Estimate the size of the vapour cloud, by doubling the amount that, theoretically, will flash (unless the theoretical flash is over 50%) to allow for spray.
- (3) Estimate the pressure developed at various distances if this cloud ignites. It is necessary to allow for the efficiency of the explosion and I suggest a figure of 2%. However, some writers have suggested higher figures.
- (4) Design the building to withstand the pressure developed at the point at which it is placed.

The same procedure can be used to find a satisfactory layout and location for the plant. Thus other plants containing hazardous materials should not be placed at points at which the peak incident pressure will be 0.35 bar (5 psi) or more or they may be so seriously damaged that a further leak and a further explosion occur (the so-called domino effect). For low pressure storage tanks containing hazardous materials the maximum acceptable pressure is 0.2 bar (3 psi). Public roads should not be located where the pressure exceeds 0.07 bar (1 psi) and houses where it exceeds 0.05 bar (0.7 psi), preferably 0.03 bar (0.4 psi). The conclusions are summarised in Figure 8.3 and reference 17 gives more detail.

Figure 8.3 shows that there should be no buildings at all within 20 m of plant containing materials which might explode. This is to provide a fire





barrier. It is good practice to divide large plants into blocks, separated by gaps about 15–20 m wide.

Some writers have suggested lower pressures, some higher. However, they have also suggested different methods for the calculation of the pressure, in particular different explosion efficiencies, and their final conclusions are not much different from those shown in Figure 8.3. Each method of estimation should be considered as a whole and we should not pick and choose figures from different methods.

A few companies have questioned the need for the precautions described above. It would be better, they say, to prevent explosions than guard against the consequences. This is true and we do try to prevent explosions, but at the present time experience shows that the probability of an explosion is not so low that it can be ignored.

A final point to be considered under layout is the location of the assembly points at which people congregate when a warning sounds and a plant is evacuated. They should be some distance away, at least 150 m, from equipment containing large inventories, in Area D of Figure 8.3. Control rooms should not be used as assembly points.

Layout and location are considered further in Section 10.2 and in reference 18.

8.7 Prevention of leaks

The Flixborough explosion was followed by an explosion of papers on the probability of large leaks and on their behaviour: How far will they spread various wind and weather conditions? What pressures will be developed if they ignite? And so on. In contrast, there has been very little written on the reasons for other large leaks and the actions needed to prevent them. It is as if the occasional large leak is considered inevitable.

Chapter 16 will show that about half the large leaks that have occurred have been the result of pipe failures and that many pipe failures have occurred because construction teams did not follow the design in detail or did not do well what was left to their discretion. The most effective single action we can take to prevent major leaks is therefore to specify piping designs in detail and then to check during and after construction that the design has been followed and that items not specified in the design have been constructed in accordance with good engineering practice. Much more thorough checking is needed than was customary in the past. The construction inspector should look out for errors that no one would dream of specifically forbidding.

8.8 Public response

The material damage at Flixborough cost the insurance companies about £50 million (equivalent to about £500 million [\$750 million] at 2000

prices). It cost the industry many times more in the extra equipment they were required to install and the extra procedures they were required to carry out. Much of this expenditure should have been undertaken in any case. Some of it went further than was really necessary and was the result of the understandable public reaction to the explosion. It demonstrated that in the eyes of the public the industry is one, and that the industry as a whole is held responsible for, and suffers for, the shortcomings of individual companies. It therefore shows that companies should freely exchange information on accidents that have happened and the action needed to prevent them happening again. Unfortunately companies are now less willing to exchange information than they were in the 1970s. Reference 19 discusses the reasons in detail. The most important reasons are time – with reductions in numbers managers have less time to do the things they know they ought to do but do not have to do by a specific date - and, particularly in the USA, the influence of company lawyers who fear that disclosure may influence claims for damages or prosecution.

In the UK the government, as already stated, set up an Advisory Committee on Major Hazards to consider the wider implications of the Flixborough explosion. It took about ten years for their recommendations to be made and to come into force and they resulted in the CIMAH (Control of Industrial Major Accident Hazards) Regulations²⁰ now replaced by the Control of Major Accident Hazard (COMAH) Regulations²¹. These require companies which have more than defined quantities of hazardous materials in storage or process to prepare a 'safety case' describing the action they have taken to identify and control the hazards. Two years after Flixborough the Seveso accident (Chapter 9) caused a similar public reaction across Europe and resulted in the so-called Seveso Directive of the European Community²². The CIMAH Regulations, as well as being the UK's response to Flixborough, also brought the Seveso Directive into force in the UK. In the US there was no similar response until after Bhopal (Chapter 10).

The CIMAH and COMAH Regulations were made under the Health and Safety at Work Act and like the Act are 'inductive', that is, they state an objective that has to be achieved but do not say how it must be achieved, though guidance is available. In some countries, including the US, it seems to be believed that industrial accidents can be prevented by the government writing a book of regulations that looks like a telephone directory, though it is rather less interesting to read. In other countries, including the UK, it has been realised that it is impracticable to control complex, developing, hightechnology industries by detailed regulations. They soon get out-of-date or circumstances arise which were not thought of by those who wrote them and they encourage the belief that all you need to do to get a safe plant is to follow the rules. Under the UK Health and Safety at Work Act, passed by Parliament at the time of Flixborough but not then fully in force, there is a general obligation to provide a safe plant and system of work and adequate instruction, training and supervision, so far as is reasonably practicable. In the first place it is up to the employer to decide what is a safe plant, etc., but if

the Health and Safety Executive (HSE) – the body responsible for enforcing the Act – do not agree they will say so and if necessary issue an improvement or prohibition notice.

The UK approach is summed up in the following extract from an article entitled *Can HSE Prevent another Flixborough?* written by a member of the HSE²³: 'On his own, the inspector is unlikely ever to be able to provide adequate safeguards or deterrents. He must and should rely heavily on industry where the expertise in a particular field is surely to be found. He must however learn the know-how necessary to identify and follow up weaknesses in both management and systems.'

Nevertheless, many people in the chemical industry feel that the public and governmental reaction to Flixborough has been excessive; they contrast it with the relative indifference to some other industrial hazards such as those of the construction industry, and non-industrial hazards such as the roads. Perhaps the industry needs to do more to explain the true size of the hazards and, equally important, the benefit the public get back in return. The public accept a terrible death toll on the roads because the advantages of the motor car are clear and obvious to all. In contrast the chemical industry is seen as making unpleasant chemicals with unpronounceable names in order to increase its sordid profits. At the best it provides exports and employment. The public does not realise that it provides the necessities for our modern way of life.

The Flixborough explosion affected the insurance companies as well as the public. It made many of them realise that individual claims might be larger than they had previously foreseen and many of them increased their premiums. It also made them ask themselves if they were doing enough to distinguish between good and bad risks and many of them increased their investment in systematic methods of risk assessment, thus accelerating a trend that was already under way. It is, of course, relatively easy for them to recognise those plants which are better designed. It is much more difficult to distinguish between good and bad management but there is growing interest in methods of making a quantitative assessment of management quality²⁴⁻²⁶.

8.9 The responsibilities of partnerships

The Flixborough plant was jointly owned by Dutch State Mines, who supplied the know-how, and the UK National Coal Board. In such joint ventures it is important to be clear who is responsible for safety in both design and operation. Shortcomings in this respect do not seem to have been responsible in any way for the Flixborough explosion but they were relevant at Bhopal (Chapter 10).

8.10 The rebuilt plant

When the plant was rebuilt the product, cyclohexanol, was manufactured by a safer route, much to the relief of the local population. Instead of manufacturing it by the oxidation of cyclohexane it was made by the hydrogenation of phenol. It is doubtful if the company would have been allowed to rebuild the plant if they had wished to use the original process.

However, phenol itself has to be manufactured, usually by the oxidation of cumene to cumene hydroperoxide and its 'cleavage' to phenol and acetone. This process, judged by its record²⁷, is at least as hazardous, perhaps more hazardous, than the oxidation of cyclohexane. It was not carried out at Flixborough but elsewhere. The hazards were not really reduced, only exported.

The rebuilt plant had a short life. It was closed down, after a few years, for commercial reasons.

8.11 The triggering event

As described at the beginning of this chapter, the temporary pipe performed satisfactorily for two months until a slight rise in pressure occurred and caused it to twist and fail. All plants undergo transient changes of pressure from time to time for various reasons so relief valve pressures are set above the normal operating pressure. The relief valve pressure was not exceeded. The cause of the pressure transient is therefore not of major importance, though it is discussed in the official report. However, a possible cause of the rise in pressure, not accepted by the Inquiry, has continued to arouse interest ever since.

The reactors were fitted with agitators but the one in reactor No. 4, which was next to the temporary pipe, had not been in use for some time. It is possible that in the absence of agitation a layer of water may have built up in the bottom of the reactor. On being heated during start-up it may have vaporised and the sudden evolution of steam may have been sufficient to rupture the temporary pipe^{28,29}. It could conceivably have ruptured a properly designed pipe though this is unlikely, as many start-ups had taken place without the agitator in operation. Similar incidents have occurred on other plants³⁰ and care should always be taken to exclude water from plants that operate above its boiling point or prevent it settling.

According to another theory, the flow through the temporary pipe caused vibration and this led to fatigue failure³¹.

8.12 **Progress in implementing recommendations**

This has been a long chapter so in conclusion it may be useful to summarise the progress made in carrying out the various recommendations made after Flixborough.

(1) On some issues progress has been good. Much more attention is now paid to plant layout and location and the strengthening of control

buildings, and guidance is available for the designer. Many companies have established procedures for the control of modifications. Insurance companies play a more active role in encouraging good design. The competence of safety advisers has improved.

(2) In contrast, progress in the development of inherently safer designs for cyclohexane oxidation has been slower than expected, partly, perhaps, because all the new KA plants built since Flixborough have been in Eastern Europe or the Far East. Little attention has been paid to the reasons for leaks and ways of preventing them.

Progress in these areas is important because while we can control small leaks by the methods discussed in Chapter 4 – emergency isolation valves, steam and water curtains, open construction and so on – we cannot control leaks of Flixborough size. Once a leak of this size occurs, all we can do is hope that it will not ignite (and, if time permits, evacuate the plant).

- (3) In other areas progress varies greatly from company to company or even between different plants belonging to the same company. Many managers spend much of their time out on the plant while others do not.
- (4) In some countries governments are seen as playing a helpful role, at least by the more safety conscious sections of industry. In others it is questioned whether their activities result in a net increase in safety. The public generally have a poor understanding of the chemical industry's contribution to our way of life and of its safety record.

Appendix: Flixborough and the Tay Bridge

In 1879 the Tay Bridge in Scotland collapsed six months after it was opened and a train fell into the river; all the passengers and crew -75 people – were drowned. It was not the worst British railway accident but it is the best remembered. The failure of a major engineering work so soon after completion caused considerable disquiet among both the public and professional engineers and, as at Flixborough, there was a public inquiry. The report shows a number of similarities to the Flixborough explosion.

(1) The failure of the Tay Bridge was due to a change in the original design. It was intended to construct the piers entirely of brick and concrete and fourteen out of fifty were made this way. However, during construction the river bed was found to be less strong than expected and so, to reduce the pressure on the river bed (and also to save cost), the designer, Sir Thomas Bouch, decided to build the piers of brick and concrete up to the high water mark and then construct the upper portions from cast iron pipes with cross-bracing. The brick and concrete piers still stand. Many of the original girders which went across the tops of the piers were re-used and are still in use today, but

the cast iron pipes collapsed after six months (and did not turn out to be cheaper).

(2) The casting and erection of the iron pipes were not adequately supervised. As a result the quality of the iron was poor, its thickness was uneven and many of the lugs to which the cross-bracing was attached were not secure. The subsequent inspection of the bridge was entrusted to a man who was very competent in his own field, brick-laying, but lacked *relevant* experience. To quote from *The Tay Bridge Disaster* by John Thomas³²:

The most embarrassing of all the NB (North British Railway) witnesses to the company was Henry Noble, the most honest and competent of men in his own limited sphere, but a bricklayer and not a man many railway companies would have chosen to take charge of the bridge.

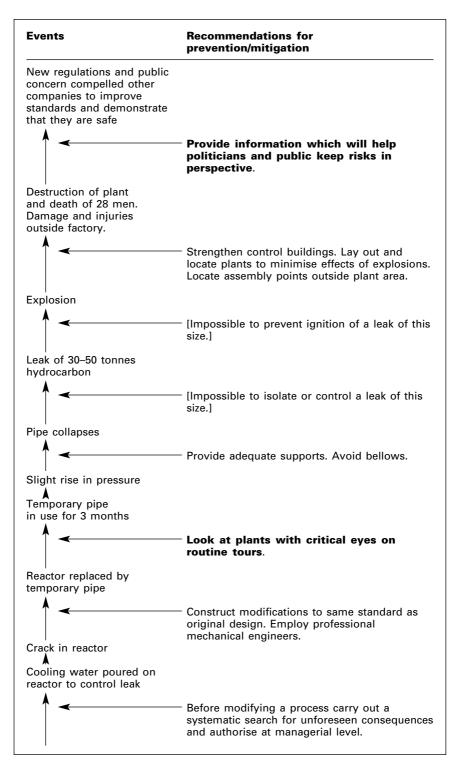
One of the lawyers wrote:

Mr Noble, as you know, is not a man of skill as regards ironwork. He is a good bricklayer. That is all. Yet he, and men much more ignorant than he, were apparently left to look after the ironwork of the bridge. No man of skill apparently went over it from week to week, or month to month. This point I think might be pressed home against the company very much.

(3) The publication of the official report was followed by a debate on the extent to which reliance should be placed on official approval and inspection. Many people thought that government inspectors should have supervised the project so closely that they could guarantee its safety. On the other hand the President of the Board of Trade, Joseph Chamberlain, wrote (in a minute presented to Parliament):

If any public department were entrusted with the power and duty of correcting and guaranteeing the designs of the engineers who are responsible for railway structures, the result would be to check and control the enterprise which has done so much for the Country, and to substitute for the real responsibility which rests upon the railway engineer the unreal and delusive responsibility of a public office.

While the Flixborough Inquiry concluded that 'The blame for the defects in the design, support and testing of the by-pass must be shared between the many individuals concerned, at and below Board level' (paragraph 225), the Chairman of the Tay Bridge Inquiry blamed Sir Thomas Bouch entirely. (The other two members of the Inquiry did not believe they had to blame anyone though they agreed that the bridge was badly designed, constructed and maintained.) Many people felt that the Chairman was unfair and that many other people shared the responsibility for the accident, including the Board of Trade inspector who had inspected the bridge before giving permission for it to be used.



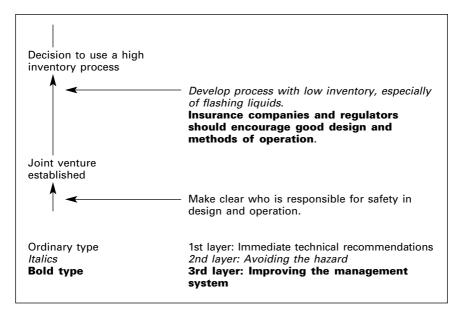


Figure 8.4 Summary of Chapter 8 – Flixborough

Sir Thomas Bouch's reputation was finished; his health deteriorated and he died soon afterwards. He had made his reputation by building cheaper bridges than anyone had built before, but in the Tay Bridge he went too far, in economising in the inspection of the ironwork during both construction and operation.

The wind, on the night of the collapse, was strong but no stronger than assumed during design. The high wind, like the slight rise in pressure in the temporary pipe at Flixborough, was a triggering event, not a cause.

References

- 1 Advisory Committee on Major Hazards, *First, Second and Third Reports*, Her Majesty's Stationery Office, London, 1976, 1979 and 1984.
- 2 Lewis, D. J., The Chemical Engineer, No. 462, July 1989, p. 4.
- 3 Parker, R. J. (Chairman), *The Flixborough Disaster: Report of the Court of Inquiry*, Her Majesty's Stationery Office, London, 1975.
- 4 Lees, F. P., *Loss Prevention in the Process Industries*, 2nd edition, Vol. 3, Butterworth-Heinemann, Oxford, UK, 1996, Appendix 2.
- 5 Kletz, T. A., *Process Plants: A Handbook for Inherently Safer Design*, Taylor & Francis, Philadelphia, PA, 1998.
- 6 Crowl, D. A. (ed.), *Inherently Safer Chemical Processes*, American Institute of Chemical Engineers, New York, 1996.
- 7 Ramshaw, C., Private communication.
- 8 Litz, L. M., Chemical Engineering Progress, Vol. 81, No. 11, Nov. 1985, p. 30.
- 9 Kletz, T. A., The Chemical Engineer, No. 426, June 1986, p. 62.

102 Learning from Accidents

- 10 Malpas, R., in *Research and Innovation for the 1990's*, edited by B. Atkinson, Institution of Chemical Engineers, Rugby, UK, 1986, p. 26.
- 11 Kletz, T. A., Process Safety Progress, Vol. 18, No. 1, Spring 1999, p. 64.
- 12 Guide Notes on the Safe Use of Stainless Steel in Chemical Process Plant, Institution of Chemical Engineers, Rugby, UK, 1978.
- 13 Mayne, P., about 1950, quoted in Chemical Age, 20 Sept. 1974, p. 21.
- 14 Kletz, T. A., 'The safety adviser in the high technology industries Training and role', *Safety and Loss Prevention*, Symposium Series No 73, Institution of Chemical Engineers, Rugby, UK, 1982, p. B1.
- 15 Barnett, C., *Engineering First The Journal of the Engineering Council*, No. 3, Feb. 1997, p. 4.
- 16 Guidance for the Design of Occupied Buildings on Chemical Manufacturing Sites, Chemical Industries Association, London, 1998.
- 17 Kletz, T. A., Loss Prevention, Vol. 13, 1980, p. 147.
- 18 Mecklenburgh, J. C. (ed.), Process Plant Layout, Godwin, London, 1985.
- 19 Kletz, T. A., Lessons from Disaster How Organisations have No Memory and Accidents Recur, Institution of Chemical Engineers, Rugby, UK, 1993, Chapter 5.
- 20 Control of Industrial Major Accident Hazard Regulations, Statutory Instrument No 1902, Her Majesty's Stationery Office, London, 1984. See also A Guide to the Control of Industrial Major Accident Hazard Regulations 1984, Her Majesty's Stationery Office, London, 1990.
- 21 Health and Safety Executive, Preparing Safety Reports Control of Major Accident Hazard Regulations 1999, Report No. HSG 190, HSE Books, Sudbury, UK, 1999.
- 22 European Community: Council Directive of 24 June 1982 on the Major Accident Hazards of Certain Industrial Activities, *Official Journal of the European Communities*, 1989, No. L230, 5 August 1982, pp. 1–18. Now replaced by Directive 96/82/EC.
- 23 Offord, D. V., in *Her Majesty's Inspectors of Factories: Essays to Commemorate 150 Years of Health and Safety Inspection*, Her Majesty's Stationery Office, London, 1983, p. 57. This book gives a good account of the way in which the UK Factory Inspectorate, part of the Health and Safety Executive, goes about its work.
- 24 Hurst, N. W. et al., Journal of Hazardous Materials, Vol. 26, 1991, p. 159.
- 25 Williams, J. C. and Hurst, N. W., 'A comparative study of the management effectiveness of two technically similar major hazard sites', in *Major Hazards Onshore and Offshore*, Institution of Chemical Engineers Symposium Series No. 130, 1992, p. 73.
- 26 Hurst, N. W., Bellamy, L.J. and Wright, M.S. 'Research models of safety management of onshore major hazards', in *Major Hazards Onshore and Offshore*, Institution of Chemical Engineers Symposium Series No. 130, 1992, p. 129.
- 27 Kletz, T. A., Plant/Operations Progress, Vol. 7, No. 4, Oct 1988, p. 226.
- 28 King, R., *Safety in the Process Industries*, Butterworth-Heinemann, Oxford, UK, 1990 and 2nd edition, Arnold, London, 1998, Chapter 4.
- 29 King, R., The Chemical Engineer, No. 696, 24 Feb. 2000, p. 18.
- 30 Kletz, T. A., What Went Wrong? Case Histories of Process Plant Disasters, 4th edition, Gulf, Houston, Texas, 1998, Sections 9.1.1, 12.2 and 12.4.5.
- 31 Teng-yang, R., Sollows, K. F. and Venart, J. E. S., Flow in a scale model of the Flixborough by-pass pipe, *Hazards XV The Process, its Safety and the Environment: Getting it Right*, Symposium Series No. 147, Institution of Chemical Engineers, Rugby, UK, 2000.
- 32 Thomas, J., The Tay Bridge Disaster, David and Charles, Newton Abbot, UK, 1972.

Chapter 9 Seveso

I ought to have known... the possibility of Singapore having no landward defences, no more entered my mind than that of a battleship being launched without a bottom.

Winston Churchill¹

At Seveso near Milan in Italy, on 10 July 1976, a discharge containing highly toxic dioxin contaminated a neighbouring village over a period of about 20 minutes. About 250 people developed the skin disease chloracne and about 450 were burned by caustic soda. A large area of land, about 17 km², was contaminated and about 4 km² was made uninhabitable. Although no one was killed it has become one of the best known of all chemical plant accidents. It led to the enactment by the European Community of the Seveso Directive², which requires all companies which handle more than defined quantities of hazardous materials to demonstrate that they are capable of handling them safely. In the UK the Seveso Directive was implemented in the CIMAH (Control of Industrial Major Accident Hazard) Regulations³ now replaced by the Control of Major Accident Hazard (COMAH) Regulations⁴. No accident has resulted in greater 'legislative fall-out' than Seveso, although in the UK the CIMAH and COMAH Regulations owe their origin to Flixborough and would have been enacted, in a slightly different form, if Seveso had never occurred.

The discharge came from a rupture disc on a batch plant for the manufacture of 2,4,5-trichlorophenol (TCP) from 1,2,4,5-tetrachlorobenzene and caustic soda, in the presence of ethylene glycol. TCP is used to make the herbicide 245T (2,4,5-trichlorophenoxyacetic acid). Dioxin (actually 2,3,7,8-tetrachlorodibenzodioxin or TCDD) is not normally formed, except in minute amounts, but the reactor got too hot, a runaway reaction occurred, dioxin was formed and a rise in pressure caused the rupture disc to burst. The propelling gas was probably hydrogen formed in the runaway reaction. There was no catchpot to collect the discharge and the contents of the reactor, about 6 tonnes, including about 1 kg of dioxin, were distributed over the surrounding area. A foreman heard the noise produced by the discharge and opened the cooling water supply to the reactor coils. If he had not done so the discharge would have been greater.

9.1 How did the reactor get too hot?

Italian Law required the plant to shut down for the weekend, even though it was in the middle of a batch. On the weekend of the accident the operator had to shut it down at a stage in the batch, the end of the reaction but before all the ethylene glycol has been removed by vacuum distillation, at which it had not been shut down before. Perhaps he had got behindhand with his duties. However, he had no reason to believe that it would be hazardous to shut it down at this stage. The reaction mixture was at 158°C, well below the temperature (230°C) at which an exothermic reaction was believed possible. It is now known that it can start at 180°C, though it is very slow until the temperature reaches 230°C. It was at first difficult to see how the reactor could reach 180°C.

It was heated by an external steam coil (Figure 9.1) which used exhaust steam, at a pressure of 12 bar and a temperature of about 190°C, from a turbine on another unit. The turbine was on reduced load, as units were shutting down for the weekend, and the temperature of the exhaust steam rose to about $300^{\circ}C^{5,8}$.

The temperature of the liquid could not get above its boiling point at the operating pressure, about 160°C, and so below the liquid level there was a temperature gradient through the reactor wall, the outside being at 300°C and the inside at 160°C. Above the liquid level the wall was at 300°C right through. When the steam was isolated the wall below the liquid level soon fell to the temperature of the liquid, but above the liquid level it remained hotter. Heat passed from the upper wall to the surface of the liquid. When, 15 minutes later, the stirrer was switched off, the

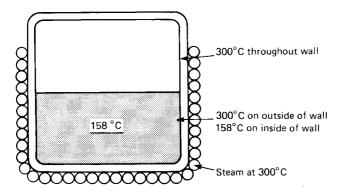


Figure 9.1 The Seveso reactor. The hot upper portion of the reactor wall heated the surface of the liquid

upper few centimetres of the liquid rose in temperature from 158°C to 180–190°C and the slow exothermic reaction started; after about seven hours a runaway occurred^{6–8}. It is possible that the rise in temperature was catalysed by material which had been stuck to the upper wall of the reactor, was degraded by the heat and fell into the liquid.

The runaway would not have occurred if:

- well-meaning legislators had not passed laws which left the management of the plant with no freedom to complete a batch before the weekend;
- the batch was not stopped at an unusual stage; or
- a hazard and operability study (Hazop) had been carried out on the design. Provided the service lines were studied as well as the process lines, under the heading, 'more of temperature' this would probably have disclosed that when the turbine was on low load the temperature of the steam supplied to the reactor would rise. It is a well-established principle that, whenever possible, a heating medium should not be so hot that it can dangerously overheat the material being heated, and it was said to be a safety feature of the process used that there was a safety margin of 40°C between the temperature of the steam (192°C) and the runaway temperature (believed to be 230°C).

It is, of course, necessary when carrying out a Hazop on a batch plant to consider each deviation, such as more of temperature, for each stage of the batch. All Hazops should include service lines as well as process lines.

During a Hazop we ask if the operator will know if a deviation occurs. (This is important for operability as well as safety.) Asking the question would have drawn attention to the fact that the temperature of the steam was not measured and a temperature measurement could have been added. In general, for every variable which can effect safety or operability significantly we need a measurement. On many plants the temperature of the steam cannot vary significantly or it does not matter if it does. If it can vary significantly, and it does matter, it should be measured.

9.2 Why was there no relief system catchpot?

When hazardous materials may be discharged from relief devices or vents it is normal practice to install a collection system: a flare system for flammable gases and vapours, a scrubbing system for toxic gases and vapours or a catchpot for solids and high-boiling liquids. Often more than one of these devices has to be provided. If a catchpot had been installed at Seveso the name would still be unknown.

It is possible that no catchpot was installed because the designers did not foresee that a runaway reaction could occur and that the relief device was intended to protect against other causes of overpressure such as overfilling or overpressurisation with the compressed air used to empty the reactor⁹. However, it is not good practice to discharge even relatively harmless liquids into the open air and there had been three runaway reactions on other similar plants which should have been known to the designers. One of the worst occurred at Ludwigshaven, Germany in 1953; 55 men were affected by dioxin, some seriously, and it was found to be impossible to decontaminate the building which had to be destroyed^{8,10}. Another occurred in 1968 in Bolsover, Derbyshire, UK when the escaping gases exploded and one man was killed. In this case the reactor was heated by hot oil at 300°C and the manual heating control system failed⁷.

Grossel¹¹ has reviewed the equipment available for containing discharges from relief systems.

The absence of a catchpot at Seveso nullified the other safety precautions as effectively as the lack of landward defences at Singapore nullified its seaward defences (see quotation at the head of this chapter). It 'was little more than an offshore island with a few guns pointing out to sea' (T. Hall¹).

9.3 The official investigation

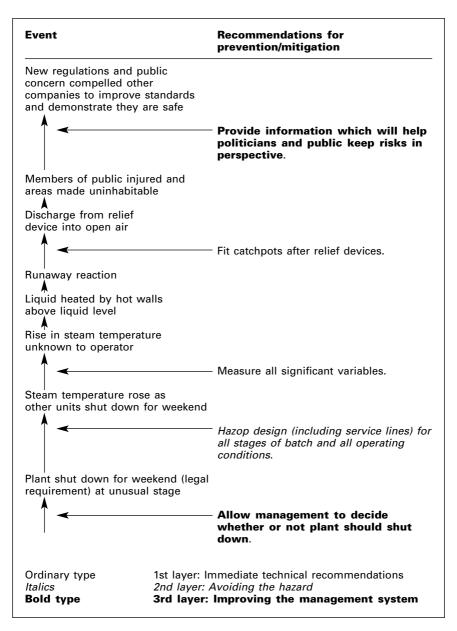
A year after Seveso the Italian Parliament set up a Parliamentary Commission of Inquiry and its report has been translated into English¹². It criticised the company (ICMESA) for changing the procedure described in the original 1947 patent application; they had changed the ratio of the raw materials and the order in which various steps were carried out. However, according to Marshall⁹, there is no evidence that this caused the runaway. The Commission, he says, did not seem to realise that all processes change with the passage of time and that the first description of a process is not sacrosanct.

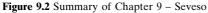
The Italian procedure is thus very different from that followed in the UK where serious accidents such as Flixborough (see Chapters 8, 13 and 17–20) are investigated by a judge or senior lawyer, assisted by technical experts. Many other experts are asked to give evidence and the data are examined exhaustively.

9.4 Public response

The public response was similar to that of Flixborough, rather less in the UK, rather greater in the rest of Europe and it is not necessary to add anything to the discussion in Chapter 8.

Although dioxin is very toxic, one of the results of Seveso is that public concern over its hazards has greatly exceeded the real risk^{13,14}. The only confirmed deaths from dioxin poisoning occurred in the Netherlands in 1963 following a leak in a pharmaceutical plant. Of the fifty or so men





involved in cleaning up the spillage, estimated as 30–200 g, four died and about twelve developed chloracne¹⁵. This is an unpleasant disease but recovery is complete except for slight scarring.

Dioxin is formed by combustion and is very persistent. Traces are present in soil, in many manufactured products and in fish, meat and dairy

products, the result of animals eating plankton or vegetation on which smoke particles containing dioxin have fallen. It is formed naturally by volcanos and forest fires and man-made sources include fires, furnaces and incinerators. Changes in incinerator design and operating conditions have greatly reduced the amount of dioxin they produce. There is no evidence that the minute traces present in paper and disposable nappies that have been bleached with chlorine are harmful¹⁶.

9.5 Other similar incidents

Overheating of the bare metal, above a liquid layer, has caused a number of other incidents, though in a rather different way. The best known are Boiling Liquid Expanding Vapour Explosions or BLEVEs. These occur when a pressure vessel containing liquid is exposed to fire. The liquid cannot get above its boiling point and so, below the liquid level, the liquid keeps the walls of the vessel cool. However, if the flames impinge on the upper unwetted parts of the walls they soon become so hot that they soften and the vessel bursts even though the pressure is at or below the set point of the relief valve. If the liquid in the vessel is flammable the escaping vapour and liquid immediately ignite and produce an immense fireball¹⁷.

A very different incident occurred in the reboiler of an ethylene oxide (EO) distillation column. The EO was in the tubes and the steam in the shell. Minor upsets during a start-up caused the liquid level in the tubes to fall. The temperature of the vapour above the liquid rose by about 60°C and approached that of the steam. A thin film of polymer peeled off the walls of the tubes and iron oxide in it catalysed a previously unknown reaction which made the vapour even hotter, so hot that the EO decomposed explosively. One man was killed, the distillation column was destroyed and the rest of the plant was damaged extensively¹⁸.

Recommendations made after the explosion included actions to prevent a fall in the liquid level in the tubes and the use of the coolest possible heating medium.

Other incidents have occurred because relief devices discharged to atmosphere instead of a catchpot¹⁹. For example, in Frankfurt, Germany in 1993 2 tonnes of chemicals were discharged through a relief valve. This prevented a vessel bursting but the chemicals damaged roofs and cars and contaminated soil and plants²⁰. Relief valves are designed to lift so a discharge from one is a foreseeable event. If we were sure a relief valve would not lift we would not need to install it.

References

1 This quotation from the British Prime Minister on the fall of Singapore in 1942 is displayed in the museum on Sentosa Island, Singapore. T. Hall (*The Fall of Singapore*,

Methuen, Port Melbourne, Australia, 1983, p 71) writes, 'He had always believed what his generals had told him, that Singapore was impregnable. Now they said that what they meant was that it was impregnable providing the mainline was defended'.

- 2 European Community: Council Directive of 24 June 1982 on the Major Accident Hazards of Certain Industrial Activities, *Official Journal of the European Communities*, 1989, No. L230, 5 August 1982, pp. 1–18. Now replaced by Directive 96/82/EC.
- 3 Control of Industrial Major Accident Hazard Regulations, Statutory Instrument No. 1902, Her Majesty's Stationery Office, London, 1984. See also A Guide to the Control of Industrial Major Accident Hazard Regulations 1984, Her Majesty's Stationery Office, London, 1990.
- 4 Health and Safety Executive, Preparing Safety Reports-Control of Major Accident Hazard Regulations 1999, Report No. HSG 190, HSE Books, Sudbury, UK, 1999.
- 5 Bretherick, L., Loss Prevention Bulletin, No. 054, Dec. 1983, p. 38.
- 6 Theofanous, T. G., Nature, Vol. 291, 25 June 1981, p. 640.
- 7 Cardillo, P. et al., Journal of Hazardous Materials, Vol. 9, 1984, p. 221.
- 8 Urben, P. G. (editor), *Bretherick's Handbook of Reactive Chemical Hazards*, 6th edition, Butterworth-Heinemann, Oxford, UK, 1999, p. 669 (entry on 1,2,3,4-tetrachlorobenzene).
- 9 Marshall, V. C., Loss Prevention Bulletin, No. 104, April 1992, p. 15.
- 10 Lees, F. P., *Loss Prevention in the Process Industries*, 2nd edition, Vol. 3, Butterworth-Heinemann, Oxford, UK, 1996, Appendix 3.
- 11 Grossel, S. S., Journal of Loss Prevention in the Process Industries, Vol 3, No. 1, Jan. 1990, p. 112.
- 12 *Translation of the Italian Parliamentary Commission into the Seveso Disaster*, Health and Safety Executive, Sheffield, UK.
- 13 Emsley, J., The Consumer's Good Chemical Guide, Freeman, Oxford, UK, 1994, Chapter 7.
- 14 Whelan, E. M., Toxic Terror, Prometheus, Buffalo, New York, 1993, Chapter 9.
- 15 Withers, J., Major Industrial Hazards, Gower, Aldershot, UK, 1988, p. 34.
- 16 Environmental Issues, Imperial Chemical Industries, Runcorn, UK, Dec. 1991.
- 17 Kletz, T. A., *What Went Wrong? Case Histories of Process Plant Disasters*, 4th edition, Gulf, Houston, Texas, 1998, Section 8.1.
- 18 Viera, G. A. and Wadia, P. H., 'Ethylene oxide explosion at Seadrift, Texas. Part 1 Background and technical findings', *Proceedings of the American Institute of Chemical Engineers 27th Loss Prevention Symposium*, March 1993.
- 19 Kletz, T. A., What Went Wrong? Case Histories of Process Plant Disasters, 4th edition, Gulf, Houston, Texas, 1998, Section 10.4.6.
- 20 The Chemical Engineer, No. 538, 11 March 1993, p. 8.

The gas leak just can't be from my plant. The plant is shut down. Our technology just can't go wrong, we just can't have such leaks.'

The first reaction of the Bhopal works manager¹

The worst accident in the history of the chemical industry occurred in the Union Carbide plant at Bhopal, India on 3 December 1984 when a leak of over 25 tonnes of methyl isocyanate (MIC) from a storage tank spread beyond the plant boundary, killing over 2000 people. The official figure was 2153² but according to some reports the true figure was nearer 10 000^{3,4}. In addition about 200 000 people were injured. Most of those killed and injured were living in a shanty town that had grown up close to the plant.

Before 1984 the worst accidents that had occurred in the chemical industry were the explosion of a 50/50 mixture of ammonium sulphate and ammonium nitrate at Oppau in Germany in 1921, which killed 430 people including fifty members of the public, and the explosion of a cargo of ammonium nitrate in a ship in Texas City harbour in 1947, which killed 552 people, mostly members of the public⁵. If conventional explosives are classified as chemicals then we should include the explosion of an ammunition ship in Halifax, Novia Scotia in 1917 which killed about 1800 people. Earlier in 1984, on 19 November, 550 people were killed when a fire occurred at a liquefied petroleum gas processing plant and distribution centre in San Juanico, a suburb of Mexico City⁶ and on 25 February at least 508 people, most of them children, were killed when a petrol pipe ruptured in Cubatao, near Sao Paulo, Brazil and the petrol spread across a swamp and caught fire⁷. In both cases most of those killed were living in shanty towns. 1984 was thus a bad year for the chemical industry.

The Bhopal tragedy started when a tank of MIC – an intermediate used in the manufacture of the insecticide carbaryl – became contaminated with water – probably as the result of sabotage – and a runaway reaction occurred. The temperature and pressure rose, the relief valve lifted and MIC vapour was discharged into the atmosphere. The protective equipment which should have prevented or minimised the discharge was out of action or not in full working order: the refrigeration system which should have cooled the storage tank was shut down, the scrubbing system which should have absorbed the vapour was not immediately available and the flare system, which should have burnt any vapour which got past the scrubbing system, was out of use.

10.1 'What you don't have, can't leak'

There are many lessons to be learnt from Bhopal but the most important is that the material which leaked need not have been there at all. It was an intermediate, not a product or raw material, and while it was convenient to store it, it was not essential to do so. Originally MIC was imported and had to be stored but later it was manufactured on site. Nevertheless over 100 tonnes were in store, some of it in drums. After the tragedy it was reported that Du Pont intended to eliminate intermediate storage from a similar plant that they operated. Instead they use the MIC as soon as it is produced, so that instead of 40 tonnes in a tank there will be only 5–10 kg in a pipeline⁸. Mitsubishi were said to do this already^{8.9}. During the next few years other companies described plans for reducing their stocks of other hazardous intermediates¹⁰. At the end of 1985 Union Carbide claimed that the inventories of thirty-six toxic chemicals had been reduced by 74%¹¹.

The main lesson of Bhopal is thus the same as that of Flixborough: 'What you don't have, can't leak'. Whenever possible, we should reduce or eliminate inventories of hazardous materials, in process or storage. It is unfortunate, to say the least, that more notice was not taken of the papers written after Flixborough which stressed the desirability of inherently safer designs, as they are called^{12–14}. It seems that most companies felt so confident of their ability to keep hazardous materials under control that they did not look for ways of reducing inventories. Yet to keep lions under control we need expensive added-on protective equipment which may fail or may be neglected. It is better to keep lambs instead.

Intermediate storage is usually wanted by plant managers as it makes operation easier: one section of the plant can continue on line when another is shut down. Computer studies on equipment availability always show that intermediate storage is needed. However, they do not allow for the fact that if intermediate storage is available it will always be used, and maintenance will be carried out at leisure, but if it is not available people do everything possible to keep the plant on line, carrying out maintenance as soon as possible. The need for intermediate storage is thus a self-fulfilling prophecy.

Another alternative to intermediate storage is to build a slightly larger plant and accept fewer running hours per year. Although intermediate storage, including working capital, is expensive, as well as hazardous, this alternative is rarely considered.

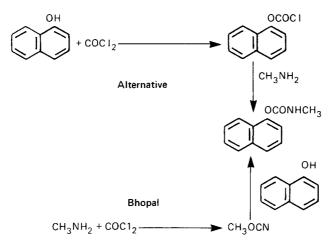


Figure 10.1 Routes to carbaryl

If reducing inventories, or intensification as it is called, is not practicable an alternative is substitution, that is, using a safer material or route. At Bhopal the product (carbaryl) was made from phosgene, methylamine and alpha-naphthol. The first two were reacted together to make MIC which was then reacted with alpha-naphthol. In an alternative process used by the Israeli company Makhteshim, alphanaphthol and phosgene are reacted together to make a chloroformate ester which is then reacted with methylamine to make carbaryl. The same raw materials are used but MIC is not formed at all (Figure 10.1)¹⁵.

Of course, phosgene is also a hazardous material and its inventory should be kept as low as possible, or avoided altogether. If carbaryl can only be made via phosgene, perhaps another insecticide should be manufactured instead.

Or instead of manufacturing pesticides perhaps we should achieve our objective – preventing the harm done by pests – in other ways, for example, by breeding pest-resistant plants or by introducing natural predators? I am not saying we should, both these suggestions have disadvantages, merely saying that the question should be asked.

10.2 Plant location

If materials which are not there cannot leak, people who are not there cannot be killed. The death toll at Bhopal would have been much smaller if a shanty town had not been allowed to grow up near the plant. In many countries planning controls prevent such developments, but not apparently in India. Of course, it is much more difficult to prevent the growth of shanty towns than of permanent dwellings, but nevertheless it is essential to stop them springing up close to hazardous plants. If the government or local authorities cannot control their growth then industry should be prepared, if necessary, to buy up the land and fence it off. As already mentioned the high death tolls at Mexico City and Cubatao earlier in 1984 occurred in shanty towns.

It is generally agreed that if a leak of toxic gas occurs people living in the path of the plume should stay indoors with their windows closed. Only if the leak is likely to continue for a long time, say, more than half-anhour, should evacuation be considered. However, this hardly applies to shanties which are usually so well ventilated that the gas will enter them at once. It may be more difficult to prevent the growth of shanty towns than of permanent buildings, but it is also more important to do so.

The need to keep hazardous plants and concentrations of people apart has been known for a long time. In the 19th century a series of explosions in fireworks and explosives factories in the UK led ultimately to regulations on location and an inspectorate to enforce them. In 1915, however, the government insisted that TNT should be manufactured in a factory at Silvertown, a heavily built-up area near London. The owners of the factory, Brunner Mond, objected but were overruled as explosives were urgently needed to support the war effort. In 1917 54 tons of TNT exploded, devastating the site and the surrounding area. Seventy-three people were killed, including everyone working in the factory, and a hundred were seriously injured. Eighty-three houses were flattened or so badly damaged that they had to be demolished and 765 were seriously damaged and needed new interiors. After the explosion the officials who had insisted that production of TNT at Silvertown was essential now said that the loss of the factory would make no practical difference to the output of munitions¹⁶.

The immediate cause of the explosion is unknown but the underlying cause was the erroneous belief that TNT was not very dangerous. It was not covered by the Explosives Act, although another TNT factory had blown up in 1915. Compare the quotation at the head of this chapter.

10.3 Why did a runway reaction occur?

The MIC storage tank became contaminated by substantial quantities of water and chloroform, up to a tonne of water and 1½ tonnes of chloroform, and this led to a complex series of runaway reactions, a rise in temperature and pressure and discharge of MIC vapour from the storage tank relief valves¹⁷. The precise route by which the water entered the tank is not known, though several theories have been put forward^{18,19}. One theory is that it came from a section of vent line some distance away that was being washed out. This vent line should have been isolated by a slipplate (spade) but it had not been fitted. However, the water would have

had to pass through six valves in series and it seems unlikely that a tonne could have entered the tank in this way. Another theory is that the water entered via the nitrogen supply line. Kalelkar has argued convincingly that there was a deliberate act of sabotage by someone who did not realise what the results of his actions would be²⁰. This theory has been criticised by many people who sympathised with the victims and thought an attempt was being made to whitewash Union Carbide. This was not the case. The company is still responsible for stocking more MIC than is necessary, for allowing a shanty town to grow alongside the plant, for not keeping protective equipment in working order (see next section) and for all the other deficiencies discussed later in this chapter.

When we are looking for the underlying causes of the accident, rather than the immediate cause, the route by which the water entered the MIC tank hardly matters. Since it is well-known that water reacts violently with MIC, no water should have been allowed anywhere near the equipment, for washing out lines or for any other purpose. If water is not there, it cannot leak in or be added deliberately. If any of the suggested routes were possible, then they should have been closed before the disaster occurred. So far as is known, no hazard and operability study (Hazop)^{21,22} was carried out on the design though Hazop is a powerful tool, used by many companies for many years, for identifying routes by which contamination (and other unwanted deviations) can occur.

10.4 Keep protective equipment in working order – and size it correctly

The storage tank was fitted with a refrigeration system but it was not in use. The scrubbing system which should have absorbed the MIC discharged through the relief valve was not in full working order. The flare system which should have burned any MIC which got past the scrubbing system was disconnected from the plant for repair. The high temperature and pressure on the MIC tank were at first ignored, as the instruments were poorly maintained and known to be unreliable²³. The high temperature alarm did not operate as the set point had been altered and was too high²⁴. One of the main lessons from Bhopal is thus the need to keep all protective equipment in full working order.

It is easy to buy safety equipment; all we need is money and if we make enough fuss we get it in the end. It is much more difficult to make sure that the equipment is kept in full working order, especially when the initial enthusiasm has worn off. Procedures, including testing and maintenance procedures, are subject to a form of corrosion more rapid than that which affects the steelwork and can vanish without trace in a few months once managers lose interest. A continuous auditing effort is needed by managers at all levels to make sure that procedures are maintained (see Chapter 6). Sometimes procedures lapse because managers lose interest. Unknown to them, operators discontinue safety measures. At Bhopal it went further than this. Disconnecting the flare system and shutting down the refrigeration system are hardly decisions that operators are likely to take on their own. The managers themselves must have taken these decisions and thus shown a lack of understanding and/or commitment.

It is possible that the protective equipment was out of use because the plant that produced the MIC was shut down and everyone assumed that the equipment had been installed to protect the plant rather than the storage. Runaway reactions, leaks, and discharges from relief valves are commoner on plants than on storage systems but they are by no means unknown on storage systems. Twenty-four of the hundred largest insurance losses in a thirty-year period occurred in storage areas and their value was higher than average²⁵. Furthermore, since a relief valve was installed on the storage tank, it was liable to lift and the protective equipment should have been available to handle the discharge. As stated in Chapter 9, if the designers were sure that a relief valve would never lift there would have been no need to install one.

It has been argued that the refrigeration, scrubbing and flare systems were not designed to cope with a runaway reaction of the size that occurred and that there would have been a substantial discharge of MIC to atmosphere even if they had all been in full working order. This may be so, but they would certainly have reduced the size of the discharge and delayed its start.

The relief valve was too small for the discharge from a runaway reaction. The pressure in the storage vessel, designed for a gauge pressure of 40 psi (2.7 bar), reached 200–250 psi (14–17 bar). The vessel was distorted and nearly burst. If it had burst the loss of life might have been lower as there would have been less dispersion of the vapour. The relief valve was designed to handle vapour only but the actual flow was a two-phase mixture of vapour and liquid²⁶.

If the protective equipment was not designed to handle a runaway, or two-phase flow, we are entitled to ask why. Were the possibilities of a runaway or two-phase flow not foreseen or were they considered so unlikely that it was not necessary to guard against them? What formal procedures were used during design to answer these questions?

Although the managers (and also the operators, but they take their cue from the managers) showed less competence and commitment to safety than might reasonably have been expected, we should not assume that Indian managers (and operators) are in general less competent than those in the West. There are poor managers in every country and there is no reason to believe that the standard in India is any lower than elsewhere. In one respect the managing director of Union Carbide India showed more awareness than his US colleagues: he queried the need for so much MIC storage but was overruled¹⁸.

Bhopal illustrates the limitations of hazard assessment techniques. If asked, before the accident, to estimate the probability of a leak of MIC,

by fault tree or similar techniques, most analysts would have estimated the failure rates of the refrigeration, scrubbing and flare systems but would not have considered the possibility that they might all be switched off. Hazard assessments become garbage if the assumptions on which they are based are no longer true.

Similarly, estimates of human error are usually estimates of the probability that a man will forget to carry out a task, such as closing a valve, or carry it out wrongly. We cannot estimate the probability that he will make a conscious decision not to close it, either because he considers it unnecessary to do so or because he wishes to sabotage operations²⁷.

Some reports on Bhopal suggested that the instrumentation there was less sophisticated than on similar plants in the United States and that this may have led to the accident. This is a red herring. If conventional instrumentation was not adequately maintained and its warnings were ignored, then there is no reason to believe that computerised instrumentation would have been treated any differently. In fact the reverse may be the case. If people are unable or unwilling to maintain basic equipment, they are less likely to maintain sophisticated equipment. Nevertheless, during the investigation of accidents which have occurred because the safety equipment provided was not used, people often suggest that more equipment is installed (see Chapter 6).

Another protective device was a water spray system which was designed to absorb small leaks at or near ground level. It was not intended to absorb relief valve discharges at a high level and failed to do so.

10.5 Joint ventures

The Bhopal plant was half-owned by a US company, Union Carbide, and half-owned locally. Although Union Carbide had designed the plant and had been involved in the start-up, by the time of the accident the Indian company had become responsible for operations, as required by Indian law.

In the case of such joint ventures it is important to be clear as to who is responsible for safety in design and operation. The technically more sophisticated partner has a special responsibility if it is not directly responsible. It should make sure that the operating partner has the knowledge, skill, commitment and resources necessary for safe operation. If not, it should not go ahead with the venture. It cannot shrug off responsibility by saying that it is no longer in full control. Soon after Bhopal one commentator wrote, '. . . multinational companies and their host countries have got themselves into a situation in which neither feels fully responsible'28.

People who sell or give dangerous articles to children are responsible if the children injure themselves or others. Similarly, if we give dangerous plant or material to people who have not demonstrated their competence to handle it we are responsible for the injuries they cause. For Union Carbide the Bhopal plant was a backwater, making little contribution to profits, in fact often losing money, and may have received less than its fair share of management resources²⁹.

At Flixborough (Chapter 8) the partner with knowledge of the technology (Dutch State Mines) was in control.

10.6 Training in loss prevention

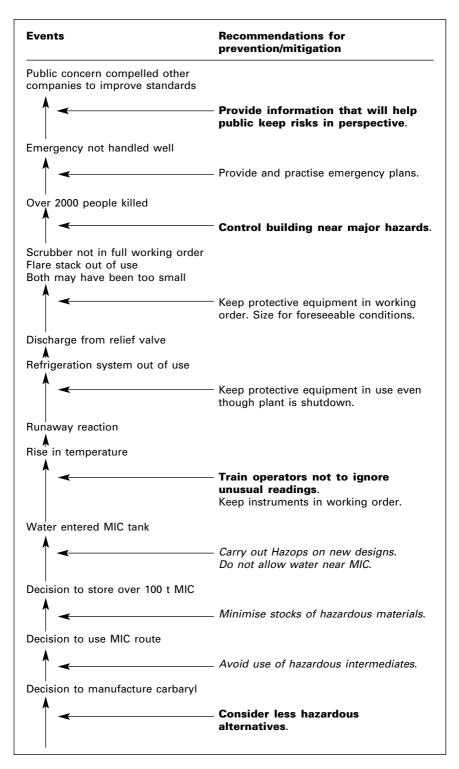
Bhopal makes us ask if the people in charge of the plant, and those who designed it, received sufficient training in loss prevention, as students and from their employers. In the United Kingdom all chemical engineering undergraduates receive some training in loss prevention³⁰. If they do not they are not able to join the Institution of Chemical Engineers as full or corporate members. In most other countries, including the United States, most undergraduate chemical engineers receive no such training, although the American Institute of Chemical Engineers is now encouraging universities to introduce it³¹.

There are several reasons why loss prevention should be included in the training of chemical engineers³²:

- (1) Loss prevention should not be something added on to a plant after design like a coat of paint but an integral part of design. Hazards should, whenever possible, be removed by a change in design, such as reduction in inventory, rather than by adding on protective equipment. The designer should not ask the safety adviser to add on the safety features for him; he should be taught to design a plant which does not require added-on safety features.
- (2) Most engineers never use much of the knowledge they acquire as students but almost all have at some time to take decisions on loss prevention. Universities which give no training in loss prevention are not preparing their students for the tasks they will have to undertake.
- (3) Loss prevention can be used to illustrate many of the principles of chemical engineering and to show that many problems which at first sight do not seem to lend themselves to numerical treatment can in fact be treated quantitatively.

Since in many countries universities are not providing training in chemical engineering, companies should make up the deficiency by internal training. Many try to but often in rather a haphazard way – an occasional course or lecture. Few companies put all new recruits through a planned programme.

At Bhopal the original managers had left and had been replaced by others whose experience had been mainly in the manufacture of batteries. There had been eight different managers in charge of the plant in 15 years³³. Many of the original operators had also left and one wonders how well their successors were trained³⁴.



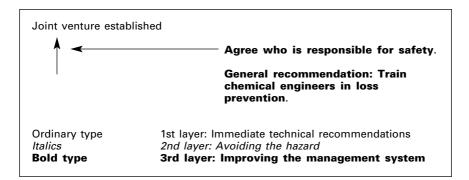


Figure 10.2 Summary of Chapter 10 - Bhopal

However, while these facts, and reductions in manning, may be evidence of poor management and a lack of commitment to safety I do not think that they contributed directly to the accident. The errors that were made, such as disconnection of safety equipment and resetting trips at too high a level, were basic ones that cannot be blamed on inexperience of the particular plant. No manager who knew and accepted the first principles of loss prevention would have allowed them to occur.

10.7 Handling emergencies

More than any other accident described in this book Bhopal showed up deficiencies in the procedures for handling emergencies, both by the company and by the local authorities. It showed clearly the need for companies to collaborate with the emergency services in identifying incidents that might occur and their consequences, drawing up plans to cope with them and exercising these plans. In the United Kingdom this has been required by law since 1984³⁵. This aspect is discussed in reference 36.

10.8 Public response

In the United States Bhopal produced a public reaction similar to that produced in the United Kingdom by Flixborough (Chapter 8) and in the rest of Europe by Seveso (Chapter 9). Many companies spent a great deal of money and effort making sure that a similar accident could not occur on their plants. Even so, Bhopal seems to have produced less 'regulatory fallout' than Flixborough or Seveso. The US chemical industry has tried to convince the authorities that it can put its own house in order. In particular the American Institute of Chemical Engineers set up a Center for Chemical Process Safety, generously funded by the chemical industry, to provide advice on loss prevention. One of its objectives is to have loss prevention included in the training of undergraduates. The Chemical Manufacturers Association has launched a Community Awareness and Response (CAER) programme to encourage companies to improve their emergency plans and a National Chemical Response Information Center to provide the public and emergency services with advice and assistance before and during emergencies.

Nevertheless in a paper called 'A field day for the legislators' Stover³⁷ listed thirty-two US Government proposals or activities and thirty-five international activities that had been initiated by the end of 1985. In addition there have been state and local responses in the US. These have ben reviewed by Horner³⁸.

In India there were, of course, extensive social effects. They are reviewed in reference 39.

After Bhopal many international companies reviewed the extent to which they controlled and audited their subsidiaries. Chapters 4 and 5 also showed what can happen when they are left to do as they wish. Whiston has described the changes made by ICI in the years after Bhopal⁴⁰.

Terrible though Bhopal was, we should beware of over-reaction and of suggestions that insecticides, or even the whole chemical industry, are unnecessary. Insecticides, by increasing food production, have saved far more people than Bhopal has killed. But Bhopal was not an inevitable result of insecticide manufacture. By better design or by better operation, by just one of the recommendations summarised in Figure 10.2, Bhopal could have been prevented. The most effective methods of prevention are those near the bottom of the diagram, such as reduction in inventory or change in the process. The safety measures at Bhopal, such as the scrubber and the flare stack, were too near the top of the chain, too near the top event. If they failed there was nothing to fall back on. To prevent the next Bhopal we need to start at the bottom of the chain.

References

- 1 Bidwai, P., quoted by Bogard, W., *The Bhopal Tragedy*, Westview Press, Boulder, Colorado, 1989, p. 14.
- 2 Tachakra, S. S., Journal of Loss Prevention in the Process Industries, Vol. 1, No. 1, January 1988, p. 3.
- 3 *Free Labour World*, International Federation of Free Trade Unions, Brussels, Belgium, No. 1/86, 18 January 1986, p. 1.
- 4 Shrivastava, P., *Bhopal Anatomy of a Crisis*, Ballinger, Cambridge, Massachusetts, 1987, p. 64.
- 5 Lees, F. P., *Loss Prevention in the Process Industries*, 2nd edition, Vol. 3, Butterworth-Heinemann, Oxford, UK, 1996, Appendix 4.
- 6 BLEVE The Tragedy of San Juanico, Skandia International, Stockholm, 1985.
- 7 Hazardous Cargo Bulletin, June 1984, p. 34.
- 8 Chemical Week, 23 January 1985, p. 8.
- 9 Chemistry in Britain, Vol. 21, No. 2, Feb. 1985, p. 123.

- 10 Wade, D. E., Proceedings of the International Symposium on Preventing Major Chemical Accidents, American Institute of Chemical Engineers, Washington, DC, 3–5 February 1987, Paper 2.1.
- 11 Chemical Insight, Late Nov. 1985, p. 1.
- 12 Kletz, T. A., Chemical Engineering, Vol. 83, No. 8, 12 April 1976, p. 124.
- 13 Kletz, T. A., Chemistry and Industry, 6 May 1978, p. 37.
- 14 Kletz, T. A., Hydrocarbon Processing, Vol. 59, No. 8, Aug. 1980, p. 137.
- 15 Reuben, B. M., Private communication.
- 16 Neal, W., With Disastrous Consequences. . ., Hisarlik Press, London, 1992, Chapters 3 and 7.
- 17 Bhopal Methyl Isocyanate Incident: Investigation Team Report, Union Carbide Corporation, Charleston, South Carolina, March 1985.
- 18 The Trade Union Report on Bhopal, International Federation of Free Trade Unions and International Federation of Chemical, Energy and General Workers' Unions, Geneva, Switzerland, 1985.
- 19 Varadarajan, S. et al., Report on Scientific Studies on the Factors related to Bhopal Toxic Gas Leakage, Indian Planning Commission, Delhi, India, Dec. 1985.
- 20 Kalelkar, A. S., 'Investigations of large magnitude incidents Bhopal as a case study', *Preventing Major Chemical and Related Process Accidents*, Symposium, Series No 110, Institution of Chemical Engineers, Rugby, UK, 1988, p. 553.
- 21 Kletz, T. A., *Hazop and Hazan Identifying and Assessing Process Industry Hazards*, 4th edition, Institution of Chemical Engineers, Rugby, UK, 1999.
- 22 Knowlton, R. E., A Manual of Hazard and Operability Studies, Chemetics International, Vancouver, Canada, 1992.
- 23 New York Times, 28 Jan-3 Feb 1985.
- 24 Shrivastava, P., The Accident at Union Carbide Plant in Bhopal A Case Study, Air Pollution Control Association Conference on Avoiding and Managing Environmental Damage from Major Industrial Accidents, Vancouver, Canada, 3–6 Nov. 1985.
- 25 One Hundred Largest Losses, Marsh and McLennan, Chicago, Illinois, 8th edition, 1985.
- 26 Swift, I., in *The Chemical Industry after Bhopal, Proceedings of a Symposium*, London, 7/8 November 1985, IBC Technical Services, London.
- 27 Kletz, T. A., *An Engineer's View of Human Error*, 3rd edition, Institution of Chemical Engineers, Rugby, UK, 2000, Chapter 5.
- 28 Smith, A. W., The Daily Telegraph, 15 Dec. 1984, p. 15.
- 29 As ref. 4, p. 51.
- 30 Accreditation of University Chemical Engineering Courses A Guide for University Departments, Institution of Chemical Engineers, Rugby, UK, 1996.
- 31 Willey, R.J., Process Safety Progress, Vol. 18, No. 4, Winter 1999, p. 195.
- 32 Kletz, T. A., Plant/Operations Progress, Vol. 7, No. 2, April 1988, p. 95.
- 33 As ref. 4, p. 52.
- 34 The Bhopal Papers, Transnationals Information Centre, London, 1986, p. 4.
- 35 *Control of Industrial Major Accident Hazard (CIMAH) Regulations*, Statutory Instrument No. 1902, Her Majesty's Stationery Office, London, 1984, now replaced by the Control of Major Accident Hazard (COMAH) Regulations, 1999.
- 36 As ref. 4, Chapter 6.
- 37 Stover, W., in *The Chemical Industry after Bhopal, Proceedings of a Symposium*, London, 7/8 November 1985, IBC Technical Services, London.
- 38 Horner, R. A., *Journal of Loss Prevention in the Process Industries*, Vol. 2, No. 3, July 1989, p. 123.
- 39 As ref. 4, Chapters 4 and 5.
- 40 Whiston, J. (editor), 'Corporate SHE policy and implementation of international SHE standards', *Health, Safety and Loss Prevention in the Oil, Chemical and Process Industries*, Butterworth-Heinemann, Oxford, 1993, p. 19.

Chapter 11 Three Mile Island

...more disasters are caused by those who command than by those who fortuitously turn the wrong knob or dump the wrong chemical.

P. T. W. Hudson¹

This chapter and the next one describe two nuclear accidents that have many lessons for other industries. Recommendations of purely nuclear interest are not discussed.

On 28 March 1979 the nuclear power station at Three Mile Island in Pennsylvania overheated and a small amount of radioactivity escaped to the atmosphere. Even in the long term no one is likely to be harmed but nevertheless the incident shattered public confidence in the nuclear industry and led to widespread demands for a halt to its expansion.

Figure 11.1 is a simplified diagram of a pressurised water reactor (PWR), the type used at Three Mile Island and in most nuclear power stations (except for the PWR at Sizewell, all UK reactors are gas-cooled). Heat is generated in the core by nuclear fission and is removed by pumping primary water round and round. The water is kept under pressure so that it is not boiling. (It is called a pressurised water reactor to distinguish it from a boiling water reactor, the type used at Chernobyl.) The primary water gives up its heat, in a heat exchanger, to the secondary water which does boil. The steam produced drives a turbine and is condensed. The condensate is recycled. All radioactive materials, including the primary water, are enclosed in a containment building so that they will not escape if there is a leak²⁻¹⁰.

11.1 Phase A – The trouble starts

The secondary water was passed through a resin polisher unit to remove traces of impurities. There were several parallel paths and one of them choked. Less attention had been paid to the design of this off-the-shelf ancillary unit than to the design of the main radioactive equipment. In particular its reliability had not been studied to the same extent.

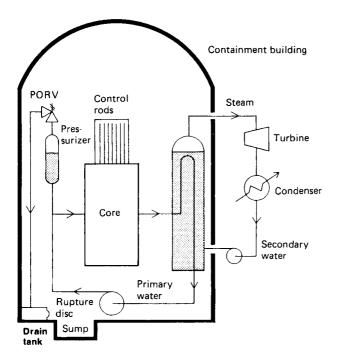


Figure 11.1 A pressurized-water reactor - simplified

The first lesson to be learned, therefore, is that *packaged units, ancillary units, off-plots and so on need as much attention as the main stream,* especially when their failure can cause a shutdown of the main stream.

To try to clear the choke the operators used instrument air. Its pressure was lower than that of the water so some water got back into the instrument air lines.

The second lesson is that we should *never connect service lines to process* equipment at a higher pressure. This has often been done and another case is described in Sections 2.1 and 2.4, which also list the precautions that should be taken if the pressures of the process or services lines are liable to change. In addition *it is bad practice to use instrument air lines for line blowing*. Ordinary compressed air should be used instead as the results of any contamination of the air are then less serious.

There was a non-return valve in the compressed air line but it was faulty. Non-return valves have a poor reputation but in many plants they are never inspected or maintained. We cannot expect any piece of equipment, especially one containing moving parts, to operate correctly for ever without attention. On non-nuclear plants *non-return valves should be scheduled for regular inspection*, say every year or two. However nonreturn valves are designed to prevent gross flow, and should not be relied on to prevent a slight flow. Fluidic non-return valves, which contain no moving parts, should be considered in place of conventional ones if some reverse flow can be tolerated¹¹. Their flow rate in the wrong direction, if the pressure is reversed, is higher, about 1/200th of the normal flow.

The water in the instrument air lines caused several instruments to fail and the turbine tripped. This stopped heat removal from the radioactive core. The production of heat by fission stopped automatically within a few minutes. (Metal rods dropped down into the core. They absorb neutrons and stop radioactive fission.) However, some heat was still produced by radioactive decay, at first about 6% of the total load, falling to about 1.5% after an hour, and this caused the primary water to boil. The pilot-operated relief valve (PORV) on the primary circuit lifted and pumps started up automatically to replace the water evaporated from the primary circuit.

Unfortunately the PORV stuck open.

11.2 Phase B – Things worsen

The operators did not realise that the PORV was stuck open because a light on the panel told them it was shut. However, the light was not operated by the valve position but by the signal to the valve. The operators had not been told this or had forgotten.

Whenever possible *instruments should measure directly what we want to know*, not some other property from which it can be inferred. If a direct measurement is impossible, then the label on the panel should tell us what is measured, in this case, 'Signal to PORV', not 'PORV position' (see Section 11.8).

Several other readings should have suggested to the operators that the PORV was stuck open and that the water in the primary circuit was boiling:

- (1) The PORV exit line was hotter than usual, 140°C instead of 90°C, but this was thought to be due to residual heat.
- (2) The pressure and temperature of the primary water were lower than usual.
- (3) There was a high level in the containment building sump.
- (4) The primary water circulation pumps were vibrating.

On the other hand the level in the pressuriser was high as it was raised by bubbles of steam.

The operators decided to believe the PORV position light and the pressuriser level and ignore or explain away the other readings, probably because (a) they did not really understand how the temperature and pressure in the primary circuit depended on each other and when boiling would occur, and (b) their instructions and training had emphasised that it was dangerous to allow the primary circuit to get too full of water. They had not been told what to do if there was a small leak of primary water (although they had been told what to do if there was a major leak such as a pipe fracture).

The operators thought the PORV was shut. Conditions were clearly wrong and their training had emphasised that too much water was dangerous. They therefore shut down the water pumps. Note that the only action taken by the operators made matters worse. If they had done nothing, the plant would have cooled down safely on its own.

However, it is superficial to say that the accident was due to operator error. The operators were working under stress and were inadequately trained; a hundred alarms were indicating an alarm condition and the crucial instrument was misleading. The work situation – that is, the design and the management system – were at fault, not the operators. To quote Reason¹²:

Rather than being the main instigators of an accident, operators tend to be the inheritors of 'pathogens' created by poor design, incorrect installation, faulty maintenance, inadequate procedures, bad management decisions, and the like. The operators' part is usually that of adding the final garnish to a lethal brew that has been long in the cooking. In short: unsafe acts in the front-line stem in large measure from bad decisions made by the rear echelons.

People sometimes say that automatic response is necessary if action has to be taken quickly but that we can rely on operators if they have plenty of time, say half-an-hour or more. However, this is true only if the operators can diagnose what is happening and know what action to take.

Three Mile Island shows us that we cannot operate complex plant by writing a series of precise instructions which must be followed to the letter. Problems will arise which are not foreseen or instruments will give conflicting results. Operators therefore need:

- To understand what goes on in the plant.
- To be trained in diagnostic skills.
- To be given diagnostic aids.

One method of diagnostic training has been described by Duncan and co-workers^{13,14}. The operator is shown a copy of the control panel on which certain readings are marked. He is asked to diagnose the fault and say what action he would take. The problems gradually increase in difficulty. The operator learns to identify and correct foreseeable faults and also learns general diagnostic skills that enable him to identify faults which have not been foreseen. Such training could have prevented Three Mile Island. (The fault which occurred there had not been foreseen though it should have been.)

Expert systems can be used to aid diagnosis¹⁵.

Three Mile Island was not the first plant at which a PORV had stuck open. Similar incidents had happened before though with less serious consequences. But unfortunately the lessons of these incidents had not been passed on. We pay a high price for the information that accidents give us – deaths, injuries and damage to plant. We should make full use of that knowledge¹⁶.

11.3 Phase C – Damage

With the make-up water isolated the level in the primary circuit fell. The top of the radioactive core was uncovered, steam reacted with the zirconium alloy cans which protect the uranium and hydrogen was formed. At the same time the steam which was being discharged through the PORV condensed in a drain tank, overflowed into the containment building sump and was automatically pumped outside the containment building.

Changes in design to minimise these consequences were recommended but they are not of general interest.

Damage did not occur until two hours after the start of the incident. The operators could have prevented the damage if, at any time during this period they had realised that the PORV was open and that the water level was low. However, they had made their diagnosis and they stuck to it, even though the evidence against it was overwhelming. They had developed a mind-set.

This happens to us all. We have a problem. We think of an explanation, sometime the first explanation that comes to mind. We are then so pleased with ourselves for solving the problem that we fail to see that our explanation is not fully satisfactory. Reference 17 describes some other accidents that occurred as the result of mind-sets. They are very difficult to avoid. Perhaps it would help if our training included examples of mindsets so that we are aware that they occur and are thus a little less ready to grab the first explanation that we think of.

11.4 Following the rules is not enough

As already stated, it was believed at Three Mile Island, to a large extent, that all the operators had to do was to follow the rules. There was something of the same attitude amongst the managers and designers. They seem to have believed that if they followed the rules laid down by the US Nuclear Regulatory Commission they would have a safe plant. There is much less of this attitude in UK industry where instead of a lot of detailed rules and regulations there is a general requirement, under the Health and Safety at Work Act, to provide a safe plant and system of work and adequate instruction, training and supervision, so far as is reasonably practicable. It is the responsibility of those who manage the plant, and know most about it, to say what is a safe plant, etc., but if he does not agree the HSE inspector will say so and, if necessary, issue an improvement or prohibition notice. If there is a generally accepted code of practice

this should be followed, unless the employer can show that it is inapplicable or he is doing something else which is as safe or safer. Nevertheless, arguments in favour of more regulation surface from time to time in the UK so it may be worthwhile summarising the case for the UK approach:

- Codes are more flexible than regulations. They can be changed more easily when new problems arise or new solutions are found to old problems.
- We do not have to follow to the letter regulations which are inappropriate or out-of-date.
- Managers (and regulators) cannot hide behind the regulations. They cannot say, 'My plant must be safe because I have followed all the rules'.
- It is not possible to write regulations to cover the details of complex and rapidly-changing technologies.
- The regulator has more, not less, power under the UK system. He does not have to prove that a regulation has been broken. It is sufficient for him to say that the plant or method of working is not safe. His case is stronger if a generally accepted code of practice is not being followed.

In brief, designers should have to demonstrate that their designs are safe, not just follow the rules. There has been much more emphasis on this approach since 1979.

11.5 Consider minor failures as well as major ones

At Three Mile Island there was much concern with major failures, such as complete fracture of a primary water pipe, but smaller and more probable accidents were ignored. There was a belief that if large-scale accidents can be controlled, minor ones can be controlled as well. This is not true, and as a result what started as a minor incident became a major one. Similarly in the process industries most injuries and damages are caused by minor failures, not major ones, and failures of both sorts should be considered (see Chapter 15).

11.6 Public response

Three Mile Island produced a greater public reaction than any other incident described in this book, with exception of Bhopal and Chernobyl. The US nuclear industry received a setback from which it has not yet recovered and in other countries the accident has been extensively quoted to show that the nuclear industry is not as competent as it had led us to believe and that improbable accidents can happen; better therefore to stick to the hazards we know, such as coal mining and oil production. One of the lessons of Three Mile Island is that emergency plans should include plans for briefing the press and providing simple explanations of what has occurred and the extent of the risk.

Although no one was killed as a direct result of Three Mile Island nor by the subsequent radioactive fallout, because the plant was shut down more coal has had to be mined and burnt and this will have caused a few extra deaths by accident and pollution, perhaps two per year.

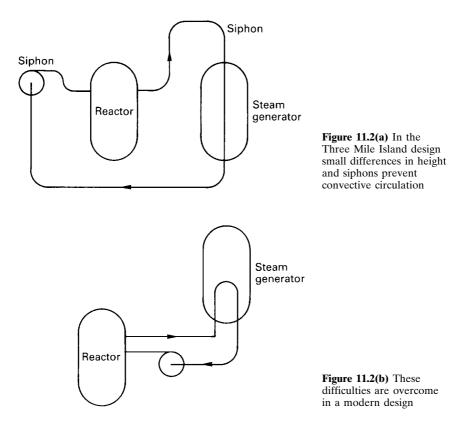
Three Mile Island was a new reactor and fission products had not had time to build up to the equilibrium level. If the reactor had been older the release of radioactivity would have been greater¹⁸.

11.7 Must nuclear power stations be so hazardous?

I have left until near the end the most important lesson to be learned from Three Mile Island, one ignored by most commentators. The lesson is the same as that taught us by Bhopal (Chapter 10): whenever possible we should design plants that are inherently safer rather than plants which are made safe by adding on protective equipment which may fail or may be neglected. At Bhopal instead of storing the intermediate MIC, it should have been used as soon as it was produced, or the product should have been manufactured by a route that did not involve MIC. In designing nuclear power stations we should prefer those designs which are least dependent on added-on engineered safety systems to prevent overheating of the core and damage to it if coolant flow is lost. The damage at Three Mile Island was, of course, much less serious than that which might have occurred or that which occurred at Chernobyl (Chapter 12).

Gas-cooled reactors are inherently safer than water-cooled ones as if the coolant pressure is lost convection cooling, assisted by a large mass of graphite, prevents serious overheating. In addition, the operators have more time in which to act and are therefore less likely to make mistakes. Franklin writes, 'when operators are subject to conditions of extreme urgency . . . they will react in ways that lead to a high risk of promoting accidents rather than diminishing them. This is materially increased if operators are aware of the very small time margins that are available to them' and '. . . It is much better to have reactors which, even if they do not secure the last few percent of capital cost effectiveness, provide the operator with half-an-hour to reflect on the consequences of the action before he needs to intervene'¹⁹. (At Three Mile Island the operators did have time, before damage occurred, to reconsider their decision to shut down the water pumps but in general less time is available on watercooled reactors than on gas-cooled ones. Compare Section 3.3.)

Other designs of reactor are more 'user-friendly' than gas-cooled ones. The sodium-cooled fast reactor can remove heat from the core by natural circulation if external power supplies fail and if its temperature rises heat production falls off more rapidly than in other designs and ultimately becomes zero. Development of this design in the UK has stopped. In the



high temperature gas reactor a small graphite-moderated core is cooled by high pressure helium. The high temperature resistance of the fuel and the high surface-to-volume ratio ensure that the after-heat is lost by radiation and conduction. In the Swedish Process Inherent Ultimate Safety (PIUS) Reactor a water-cooled core is immersed in a solution of boric acid in water. If the coolant pumps fail the boric acid solution is drawn through the core by convection. The boron absorbs neutrons and stops the chain reaction while the water removes the residual heat. No makeup water is needed for a week^{20,21}.

A halfway-house to inherently safer designs are those containing passive safety features. For example, in Three Mile Island and other early PWR designs the heat source, the core, is only a little below the heat sink, the steam generator, and so there is little or no convection cooling if the circulation pumps stop (Figure 11.2a). In addition, at Three Mile Island, siphon loops (high points in the piping) filled with steam and prevented flow and other obstructions increased the pressure drop. These problems are overcome in the modern design shown in Figure 11.2b. The steam generator is well above the core and there are no siphon loops. Convection cooling can supply 25% of the full cooling load²¹.

The designers of Three Mile Island may have been familiar with advanced nucleonics but they did not have an instinctive grasp of the principles of flow, of what will go where without being pumped. Or perhaps they were being conservative and copying the first PWR designs which were intended for installation in submarines where all the equipment has to be on much the same level.

There are lessons here for the chemical industry. Chemical engineers do not always make as much use of convection cooling as they might. Safety apart, money can be saved if convection cooling can replace or assist pumped flow. Unfortunately it is easier to draw a pump on a flowsheet than juggle equipment to maximise convection. A new plant was a copy of an existing one except that the floors were 10 feet (3 m) apart instead of 8 feet (2.5 m). The increase was just enough to prevent convective flow²².

An example of passive safety in the chemical industry is the use of insulation for fire protection instead of water cooling, which is active, that is, it has to be commissioned by people and/or equipment and they may fail to do so. Insulation does not have to be commissioned, it is ready for immediate use, but it is not inherently safe as bits may fall off or be removed for maintenance and not be replaced. The inherently safer solution is to use non-flammable materials, if we can, and remove the risk of fire.

A nuclear engineer opposed to inherently safer designs has written, 'building on what is already proven could bring swifter results with greater confidence than launching into radically new methods that purport to offer inherent safety'²³. This sounds convincing until we remember that similar arguments could have been (and probably were) used 180 years ago to advocate the breeding of better horses instead of developing steam locomotives.

In the earlier editions of this book I wrote that pressurised water reactors (PWRs) with their complex replicated added-on safety systems might be the right answer for the UK but the advantages of the inherently safer designs are so great that we may be building PWRs for only a few decades. I no longer feel so confident. Plentiful supplies of natural gas and the development of combined cycle gas turbine and combined heat and power plants provide powerful competition. Though these plants are not without hazard^{24,25}, the worst that could happen is less serious than for nuclear plants and there is no public opposition to them. Though the combustion of natural gas produces some carbon dioxide, it produces much less than coal and oil.

I also wrote that PWRs are not suitable for those countries that lack the resources, culture or commitment necessary to maintain complex added-on safety systems and they should wait until inherently safer designs are available. There was renewed interest in them by the year 2000. High temperature gas test reactors were commissioned in Japan and China and a 115 MWe commercial reactor was under consideration in South Africa. Fast reactors, using molten lead or lead/bismuth mixtures instead of molten sodium as coolant, were being developed in Russia²⁶.

11.8 Measure directly what we need to know

Not measuring what we need to know but instead measuring something from which it can be inferred (see Section 11.2) has caused accidents or operating problems in the process industries. Here are two examples.

In plants that handle flammable gases the control building is often pressurised to prevent the entry of flammable gas. Sparking electrical equipment can then be used in the building. An alarm sounds if the pressurising fails. The actual pressure in the building is low and difficult to measure so the voltage applied to the fan motor, or the current flowing through the motor, is sometimes measured instead. However, even though the motor is turning, the coupling to the fan may be broken, the impellor may be damaged or loose, there may be an obstruction in the ducting, such as a choked filter or a plastic sheet over the air inlet, or doors and windows may be open.

Ethylene oxide is manufactured by oxidising ethylene gas with oxygen. If a fault condition, such as a high oxygen level, occurs, a valve in the oxygen supply line is closed automatically. One day a light on the panel told the operator that this had happened. He knew the nature of the fault and that he would be able to start up the plant immediately so he did not close the hand valve on the oxygen line as well. Before he could restart the plant it exploded. The oxygen valve had not closed and oxygen had continued to enter the plant.

The valve was a pneumatic one and was closed by venting the air supply to the valve diaphragm, via a solenoid valve (Figure 11.3). The light on

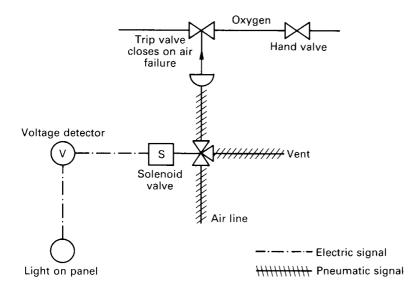
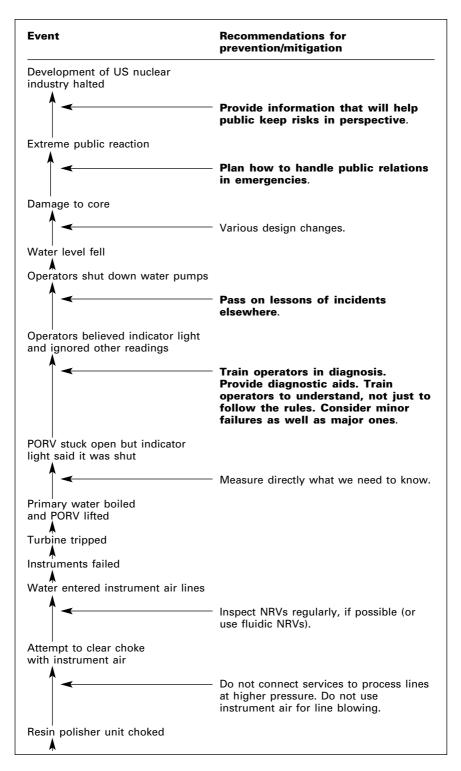


Figure 11.3 The light shows that the solenoid is de-energised, not that the oxygen flow has stopped






Figure 11.4 Summary of Chapter 11 - Three Mile Island

the panel merely said that the solenoid valve had been de-energised. Even though this occurs the solenoid valve may not move, the air may not be vented or the trip valve may not move. With some designs of valve the spindle can move without the valve closing. Actually, the air was not vented as the 1 inch vent line was plugged by a wasp's nest. The incident occurred in Texas where the wasps are probably bigger than anywhere else.

References

This chapter is based on an article which was published in *Hydrocarbon Processing*, Vol. 61, No. 6, June 1982, p. 187 and thanks are due to Gulf Publishing Co. for permission to quote from it.

- 1 Hudson, P. T. W., 'Psychological aspects of management for reduction of environmental risks', *Studiecentrum von Bedrief en Overheid*, Scheveningen, The Netherlands, 16–17 May 1988, p. 1.
- 2 Brooks, G. L. and Siddall., E., An Analysis of the Three Mile Island Accident, CNS First Annual Conference, Montreal, Canada, 18 June 1980.
- 3 Lewis, H. W., Science, March 1980, p. 33.
- 4 Lanouette, W. J., The Bulletin of the Atomic Scientists, January 1980, p. 20.
- 5 Schneider, A., Loss Prevention, Vol. 14, 1981, p. 96.
- 6 Report of the President's Commission on the Accident at Three Mile Island (The Kemeny Report), Pergamon Press, New York, 1979.
- 7 *TMI-2 Lessons Learned Task Force Report*, Report No NUREG-0585, US Nuclear Regulatory Commission, 1979.
- 8 Investigation into the March 28, 1979 Three Mile Island Accident by the Office of Inspection and Enforcement, Report No 50-320/79-10, US Nuclear Regulatory Commission, 1979.

- 134 Learning from Accidents
- 9 Accident at the Three Mile Island Nuclear Power Plant: Oversight hearings before a task force of the Subcommittee on Energy and the Environment of the Committee on Interior and Insular Affairs of the House of Representatives, Serial No. 96–8, 1979.
- 10 Moss, T. H. and Sills, D. L. (eds), *The Three Mile Island Nuclear Accident: Lessons and Implications*, Annals of the New York Academy of Science, Vol. 365, 1981.
- 11 The Chemical Engineer, No. 467, December 1989, p. 28.
- 12 Reason, J., *Human Factors in Nuclear Power Operations*, Submission to a Sub-Committee of the House of Lords Select Committee on Science and Technology, undated.
- 13 Marshall, E. C. et al., The Chemical Engineer, Feb. 1981, p. 66.
- 14 Duncan, K. D., *New Technology and Human Error*, edited by J. Rasmussen, K. D. Duncan and J. Leplat, Wiley, Chichester, UK, 1987, Chapter 19.
- 15 Andow, P. K., Plant/Operations Progress, Vol. 4, No. 2, April 1985, p. 116.
- 16 Kletz, T. A., Lessons from Disaster How Organisations have No Memory and Accidents Recur, Institution of Chemical Engineers, Rugby, UK, 1993.
- 17 Kletz, T. A., *An Engineer's View of Human Error*, 3rd edition, Institution of Chemical Engineers, Rugby, UK, 2001, Section 4.2.
- 18 Hicks, D., Process Safety & Environmental Protection, Vol. 71, No. B2, May 1993, p. 75.
- 19 Franklin, N., The Chemical Engineer, No. 430, Nov. 1986, p. 17.
- 20 Weinberg, A. M. and Spiewak, I., Science, Vol. 224, No. 4656, 29 June 1984, p. 1398.
- 21 Forsberg, C. W. et al., Proposed and Existing Passive and Inherent Safety-Related Structures, Systems, and Components (Building Blocks) for Advanced Light-Water Reactors, National Technical Information Service, Springfield, Virginia, 1989, especially pages 5–4 and 6–65.
- 22 Crowl, D. A., Private communication.
- 23 Atom, No. 394, August 1989, p. 35.
- 24 Santon, R. C., Explosion hazards at CHP and CCGT plants, *Hazards XIII: Process Safety – The Future*, Symposium Series No. 141, Institution of Chemical Engineers, Rugby, UK, 1997.
- 25 Santon R. C., Pritchard D. K. and Thyer, A., Studies into the role of ventilation and the consequences of leaks in gas turbine power plant acoustic enclosures and turbine halls, *Hazards XV: The Process, its Safety and the Environment Getting it Right*, Symposium Series No. 147, Institution of Chemical Engineers, Rugby, UK, 2000.
- 26 McGraw-Hill Yearbook of Science and Technology, McGraw-Hill, New York, 2001, p. 281.

Chapter 12 Chernobyl

What are you worried about? A nuclear reactor is only a samovar.

The manager of a Russian nuclear power station¹.

It is, it seems, in the nature of human beings to seek scapegoats. In the aftermath of a major catastrophe there is an instinctive search for an individual, or individuals to blame.

A. Cruikshank²

Like the accident at Three Mile Island (Chapter 11) the accident at Chernobyl, in the Ukraine, then part of the USSR, on 26 April 1986 was the result of overheating of a water-cooled nuclear reactor and both accidents were said to be due to human error. Three Mile Island was clearly due to a failure to understand what was going on, the result of inadequate training. In the first edition of this book I said that Chernobyl was the result of a deliberate decision to ignore the normal safety instructions and override the normal protective equipment. While it is true that the normal safety equipment was overridden, the Russian authorities now admit that the safety instructions were not as clear as they should have been and that the operators may not have fully understood the consequences of their actions. There is little doubt that throughout the Russian design, operating and regulatory organisations the safety culture was deficient and that the first reaction, after the accident, was to look for culprits rather than look for the underlying weaknesses in the organisation, a common failing².

At Three Mile Island the discharge of radioactive material was too small to cause any harm. At Chernobyl 28 people were killed immediately or died within a few months and another 17 died during the next ten years. It has been estimated that several thousand more will die from cancer during the next forty years³. (For comparison, about thirty million people will die from cancer in Europe during this period.) However, this figure is subject to considerable uncertainty. It assumes that the effects of small doses of radiation are proportional to the dose, an assumption that may

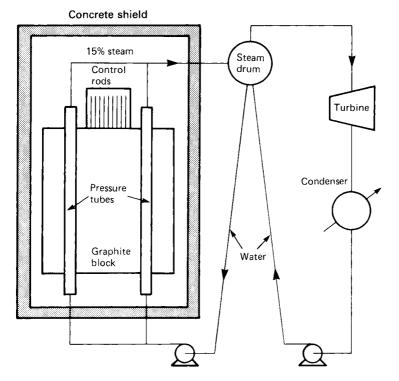


Figure 12.1 The Chernobyl reactor, simplified. The fuel is contained in 1661 zirconium alloy pressure tubes set in a graphite block. Water passes through the tubes. There are over 200 control rods

not be correct, and that no significant advances in the treatment of cancer will be made. We shall never know whether or not the estimate is correct as such a small increase (one part in 10 000) will never be noticed (see also Section 12.5).

Chernobyl released a million times more radioactivity than Three Mile Island but the atomic bomb tests of the late 1950s and early 1960s released a hundred times more than Chernobyl¹².

12.1 The reactor and the experiment

At Three Mile Island the water that cooled the reactor was kept under pressure and did not boil. In contrast the Chernobyl reactor was cooled by boiling water. About half the USSR reactors were of this type; the design is one that is not used outside the USSR, though other designs of boiling water reactor are used.

Figure 12.1 is a simplified diagram of the Chernobyl reactor. The uranium fuel is contained in 1661 pressure tubes, made of zirconium alloy, through which the water is passed. About 15% of the water is turned into

steam which is separated from the water in a steam drum and drives a turbine. The exhaust steam is condensed and recycled. Note that there is only one water stream – not two, as in a pressurised water reactor. The pressure tubes are located in a large block of graphite which acts as a moderator, that is, it slows the neutrons down so that they will react with the uranium. (In a pressurized water reactor the water is the moderator; steam formation, should it occur, results in less moderation and less reaction. In the Chernobyl design the water layer is too thin to do much moderating but nevertheless absorbs neutrons; steam formation results in less absorption and thus more reaction.)

The graphite block is surrounded by a concrete shield, 2 m thick at the side and 3 m thick on top. About 200 control rods can move in and out of the reactor to absorb neutrons (and thus control the rate at which heat is produced) and to shut down the reactor in an emergency.

If reaction is stopped heat is still produced, initially at about 6% of the normal rate, by radioactive decay, so cooling has to be kept in operation or the reactor will overheat (as in a pressurised water reactor). As the reactor is not now producing power, the power to drive the water pumps and other auxiliary equipment has to come from the grid. Diesel generators are provided in case the grid supply is not available. They take about a minute to start up. During this time there may be no power available. The managers of the power station wanted to know if the turbine, as it slows down, will generate enough power to keep the auxiliaries on line during this minute. An experiment had shown that it would not but some changes had been made to the electrical equipment and they decided to repeat the experiment when the reactor was shutting down for a planned overhaul.

The experiment was a perfectly reasonable one to undertake and had been carried out before without incident but now we come to the fatal errors of judgement. The managers wanted to carry out the experiment several times. If they shut the reactor down it would take time to get it back on line, time that was not available, so they decided to keep the reactor on low rate and simply isolate the steam supply to the turbine. The reactor was steadied out, with some difficulty, at 6% of full output although it should not have been operated at less than 20% output (for reasons which will be clear later) and it was intended to carry out the experiment at 25% output. An instruction forbidding operation at low outputs had not been issued², though it should have been, and there was no trip system to prevent operation at low outputs.

It took a long time to get the reactor steadied out at this low rate – the test had to be postponed as power was required urgently – and while operating under these abnormal conditions there was a build-up of xenon in the core. Xenon is formed during operation at low rates and is used up at high rates. It is a 'poison', as it absorbs neutrons and slows down the rate of nuclear fission, and therefore most of the control rods had to be withdrawn to keep the reactor running. In addition, because of the low

rate, the cooling system contained few steam bubbles and the water absorbed more neutrons. As a result the equivalent of only six rods were fully inserted though at least thirty should always have been present. It was thought originally that this was due to a deliberate violation of a clear rule by the operators but it now appears that the computer which calculated the minimum number required was unreliable and that the operators did not understand why it was important, from a safety point of view, to keep a minimum number of rods inserted².

Finally the automatic trip system, which shuts down the reactor if there is a fault, was isolated. There were thus at least three departures from safe operation:

- Operating at 6% output instead of more than 20%.
- Inserting only the equivalent of six rods instead of thirty or more.
- Isolating the automatic trip system.

The emergency cooling system had to be isolated for the experiment to take place. It was isolated, with the approval of the chief engineer, 11 hours before the experiment started but not reinstated when the experiment was postponed. Although this did not affect the outcome of the accident in any way it does indicate the attitude towards safety on the plant¹.

12.2 The experiment goes wrong

The experiment was not successful. The turbine, as it slowed down, did not produce enough power to keep the water pumps running at full speed and the reactor temperature started to rise. The automatic trip should have dropped the control rods and stopped the nuclear reaction but it had been switched off. The operators tried to insert the control rods by manual control but they could not insert them quickly enough, the reactor temperature continued to rise, the heat production increasing a hundred times in one second, and the temperature reached 3000–4000°C.

The temperature rose so rapidly because at low output rates, below 20%, the reactor had a positive power coefficient, that is, as the temperature rose the rate of heat production also rose. (No other design of commercial reactor anywhere in the world has this feature.) For this reason the reactor should never have been operated below 20% load. In fact, it is doubtful if even the automatic equipment could have inserted the control rods quickly enough at low output rates. As the temperature rose, the water boiled more vigorously, more bubbles were formed and the heat transfer coefficient fell. The rising temperature in the fuel caused an increase in its internal pressure, as it contained volatile fission products, and this caused the fuel to disintegrate. The steam produced burst some of the pressure tubes, damaged the graphite and blew the 3 m thick concrete shield on the top of the reactor to one side. The building was damaged and fuel and fission products discharged into the atmosphere. Forty-five people were killed immediately or died within a few months and, as already stated, many more will probably die in the years to come. Over 100 000 people were evacuated from an area 30 km in radius around the reactor and part of this area will be unfit to live in for many years. The fission products were detected in most parts of Europe.

12.3 The lessons to be learned

The most obvious lessons are protective equipment should not be isolated and basic safety rules should be clearly stated and should not be ignored. In addition, as the consequences of breaking the rules were so serious, the plant should have been designed so that the rules could not be ignored, that is, so that the automatic trip could not be isolated, so that at least thirty control rods had to be left in the core and so that the plant could not remain on line if the output was reduced below 20%. The Russian designers seem to have assumed that instructions would always be clearly stated and obeyed and that therefore there was no need for them to install protective equipment to prevent unsafe methods of operation. They assumed that those who issue and enforce operating rules and those who are supposed to follow them would be more reliable than automatic equipment, but they were not. (This is not a universal rule. Sometimes operators are more reliable than automatic equipment, but not in this case.)

Russians have a reputation for rule-based behaviour and for referring every detail to higher authority so it is at first sight surprising that the procedures at Chernobyl were so slipshod. The operating staff seem to have had contradictory instructions: to carry out the tests as quickly and effectively as possible and to follow normal operating procedures. They may have assumed that the instruction to carry out the experiment overrode the normal procedures. In the process industries managers have often had to argue with research workers who wanted to carry out experiments on the plant but did not want to be bound by the normal safety instructions. Safety instructions should be followed at all times unless an exception has been authorised at the appropriate level after a systematic consideration of the hazards. In addition, managers who talk a lot about output or efficiency or getting things done, without any mention of safety, inevitably leave operators with the impression that safety is less important. Managers should remember, when giving instructions, that what you don't say is as important as what you do say.

It seems that the local managers and perhaps the operators had been departing from the rules, or from good operating practice, for some time. Everything had to be referred to the top so it was necessary to break the rules in order to get anything done. Regular audits, if there had been any, would have picked up the fact that rules and good practice were not being followed but perhaps those at the top preferred not to know so that they would not be responsible. Holloway¹³ cites an incident at another Russian nuclear power station when the director told the deputy premier responsible for energy production that the plant would not be ready on time as equipment was delivered late. The minister exploded, 'Who gave you the right, comrade, to set your own deadlines in place of the government's?' In this sort of climate people say nothing or tell lies. The Russians have no independent inspection service similar to the UK Nuclear Installations Inspectorate.

The early reports on Chernobyl did not make it clear at what level the decisions to operate at low rate, withdraw most of the control rods and switch off the trip were taken but we now know that the deputy chief engineer was present throughout the experiment¹⁶. It is clear, however, that when the normal procedures were suspended the operators had insufficient understanding of the process to be able to replace rule-based behaviour by skill-based behaviour. At Three Mile Island, when an unforeseen fault occurred, the operators were similarly unable to cope.

Rule-based behaviour is appropriate when straightforward tasks have to be performed but process plants do not come into this category. (In theory, if rule-based behaviour is all that is needed a computer can be used instead of a person.) On process plants we should never rely solely on rule-based behaviour as circumstances may arise, in fact probably will arise, which were not foreseen by those who wrote the rules. Note also that knowledge-based behaviour requires motivation as well as knowledge. The operators may not have understood why it was so important to operate above 20% output or why so many control rods should have been lowered. Like many operators, they may have relied more on process feel than theoretical knowledge and felt confident of their ability to control the reactor under all circumstances.

On process plants protective equipment sometimes has to be isolated, for example, if it goes out-of-order or if the plant is operating under abnormal conditions – a low flow trip may have to be isolated during start-up, for example – but they should be isolated only after authorisation at an appropriate level and the fact that the trip is isolated should be signalled in some way, for example, by a light on the panel (see Section 2.5). If possible the trip should reset itself after a period of time. When the potential consequences of a hazard are serious, as in a nuclear power station, isolation of a trip should be impossible. High reliability is then essential and it can be achieved by redundancy. Similarly, it is neither necessary nor possible to install protective equipment to prevent operators breaking every safety rule but certain modes of operation may have such serious consequences that it should be impossible to adopt them.

The managers do not seem to have asked themselves what would occur if the experiment was unsuccessful. *Before every experiment we should list all possible outcomes and their effects and decide how they will be handled.*

Underlying the above was a basic ignorance of the first principles of loss prevention among designers and managers and the comments made in Chapter 10 on Bhopal apply even more strongly to Chernobyl. The Russians now agree that there were errors in the design of the reactor and they have made changes to their other reactors, for example, they have limited the extent to which control rods can be withdrawn and they are now kept in a region of high neutron flux so that their movement will have an immediate effect. In addition, they have made it harder for the protective systems to be defeated. They also agree that there were errors of judgement by the managers, who have been prosecuted and sent to prison (rather unfairly as the culture of the whole organisation was at fault), and they have agreed that the training of the operators was inadequate, but it is not clear that they recognise the need for changes in their approach to loss prevention or the need to answer questions such as those asked by Mosey¹. He describes several institutional failings, as he calls them, but institutions have no minds of their own and I prefer to call them senior management failings.

- Why were the deficiencies in the Chernobyl design, well known in the Soviet nuclear industry as the result of incidents elsewhere², not addressed more thoroughly and conscientiously?
- Why was an electrical engineer, who was not a reactor specialist, put in charge of a nuclear power station?
- Why did the senior managers turn a blind eye to rule breaking?
- Why was the test programme not reviewed and approved?
- Why was there no effective regulatory or audit system?

One Russian who saw clearly what was wrong, was Valery Legasov, First Deputy Director of the Atomic Energy Institute, who killed himself two years after the accident¹. He wrote¹³:

... the accident there was the apotheosis and culmination of all the improper management of the branch that had been going on for many decades... There was a total disregard of the point of view of the designer and the scientific manager, and it took a real fight to see that all the technological requirements were fulfilled. No attention was paid to the condition of instruments and the condition of equipment...

12.4 The need for inherently safer designs

The comments made in Chapter 11 on Three Mile Island apply with greater force to Chernobyl. In addition to the need for emergency cooling systems, which is common to all water-cooled reactors, the Chernobyl design was inherently less safe than the reactor at Three Mile Island. As already stated, if it got hotter the rate of heat production increased. In addition, at temperatures above 1000°C the water reacted with the zirco-nium pressure tubes, generating hydrogen. The hydrogen may have caught

fire after the top was blown off the reactor. Once the pressure tubes burst the water may have reacted with the graphite, also producing hydrogen, but this is an endothermic reaction and therefore less serious than the zirconium–water reaction. Whenever possible we should *avoid using in close proximity materials which react with each other* even though reaction does not occur until the temperature rises, a container leaks or there is some other departure from normal operating conditions (compare Section 10.3 on Bhopal).

Another weakness of the Russian reactor was its susceptibility to knockon effects. Once a number of pressure tubes burst – considered an 'incredible' event by the designers – other tubes and the graphite were damaged and the concrete top was blown off the reactor. The roof of the building was flammable and caught fire.

12.5 Public response

Chernobyl was by far the worst nuclear accident that has occurred, though comparable with Bhopal if the probable long-term results are taken into account, and the public response was correspondingly great. The official attitude in the West was that the design of the reactor, and licensing procedures, were so different from those in use elsewhere that there was no reason to doubt the safety of reactors in other countries but the public and press remained sceptical. Though the public is inclined to treat the nuclear industry as one, it does not treat other industries in the same way. Collapse of a dam in India does not make people doubt the safety of UK dams or result in demands for them to be phased out. Perhaps the difference is due to the fact that the discharge from Chernobyl spread across national boundaries. (London is more exposed to fall-out from French and Belgian reactors than from UK ones.) While the detailed lessons of Chernobyl have been studied in the West there does not seem to have been any major change in designs or procedures, legislative or otherwise. In this respect it has had less effect than Flixborough, Seveso or Bhopal. However, in the long run Chernobyl may encourage the development of inherently safer or more user-friendly reactors, as discussed in Chapter 11, and the need for the nuclear industry to sell itself to the public is now greater than ever.

For some time after the accident people in the West were asking the Russian government to shut down all reactors of the Chernobyl design immediately but we now realise that this would have had serious economic and social effects and instead Western governments helped Russia and other former Communist countries to improve their designs and methods of operation¹⁴, for all designs of reactor¹⁵.

We should keep the widespread effects of Chernobyl in perspective. If a UK smoker who is worried about the effects smokes one cigarette less – not one per day or per year but one once and for all – he will have reduced his risk of getting cancer more than Chernobyl has increased it.

In fact, it is now alleged that more people were harmed and even killed by the stress of excessive and unnecessary evacuation or by being told that it was dangerous not to leave than by the radioactivity. The morbidity and mortality rates of the 400 000 persuaded to move were higher than those of the people who remained. Some of those who moved were exposed to lower radiation levels than residents of Cornwall. In addition, 200 000 unnecessary abortions were carried out¹⁶.

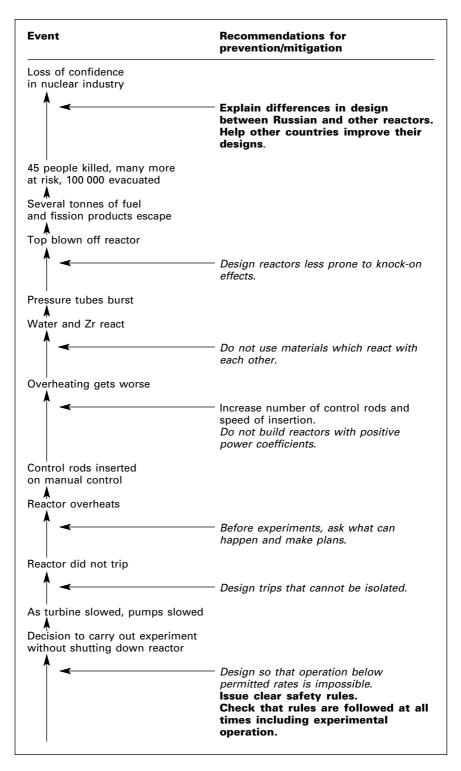
Arrangements in the UK for monitoring fall-out and its accumulation in food and for informing and advising the public were found to be lacking and many changes have been made in this area.

12.6 Further reading

A very readable account of Chernobyl is *Ablaze – The Story of Chernobyl*, by P.P. Read¹⁷. It is not strong on the technical causes of the disaster and adds little to what we already know but it does bring out very clearly the following underlying weaknesses in the safety culture and management system:

- (1) Supply problems led to improvisation on site and poor working and living conditions that did not attract skilled and experienced workers (pp. 40, 61 and 68).
- (2) The director of the power station had many outside responsibilities (pp. 49, 74).
- (3) Patronage was rampant and the chief engineer was a political appointee in poor health (pp. 53, 58, 60 and 73).
- (4) Accidents elsewhere were hushed up. Employees did not even know what had happened on the other reactors on the same site (pp. 53–57).
- (4) There was a belief that if the regulations were followed nothing could go wrong (p. 54).
- (5) Information display was poor (p. 54).
- (6) Rules had to be broken to start the reactor on time and to keep it running (pp. 53 and 64).

Read's book also shows that at the time of Chernobyl Gorbachev's new policy of *glasnost* (openness) was still in its early days and the Soviet government was not willing to admit that there was anything wrong with their designs or safety culture. The accident had therefore to be blamed on human error and the last of the Stalinist show trials was organised. In time errors were admitted (see the quotation from Legasov on page 141) and those sent to prison were released (p. 141).



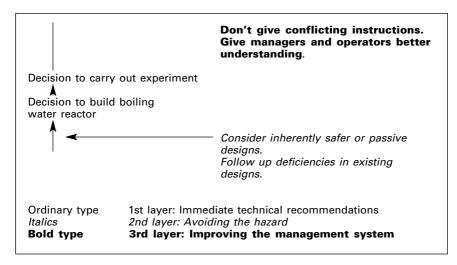


Figure 12.2 Summary of Chapter 12 - Chernobyl

References

The text is based mainly on references 1-11:

- 1 Mosey, D., Reactor Accidents, Butterworth-Heinemann, Oxford, 1990, p. 81.
- 2 Cruikshank, A., Atom, No. 427, March/April 1993, p. 44.
- 3 Atom, No. 366, April 1987, p. 16.
- 4 Gittus, J. H. and Dalglish, J., Atom, No. 360, Oct. 1986, p. 6.
- 5 Gittus, J. H., Atom, No. 386, June 1987, p. 2.
- 6 Franklin, N., The Chemical Engineer, No. 430, Nov. 1986, p. 17.
- 7 Physics Bulletin, Vol. 37, No. 11, Nov. 1986, p. 447.
- 8 Hohenemser, C., Deicher, M., Ernst, A. et al., Chemtech, Oct. 1986, p. 596.
- 9 Rowland, P. R., Chemistry in Britain, Vol. 22, No. 10, Oct. 1986, p. 907.
- 10 Gittus, J. H., Hicks, D., Bonell, P. et al., The Chernobyl Accident and its Consequences, Her Majesty's Stationery Office, London, 1987.
- 11 Reason, J., Bulletin of the British Psychological Society, Vol. 40, 1987, p. 201.
- 12 Grimston, M., Atom, No. 413, May 1991, p. 12.
- 13 Holloway, D., Chemtech, Feb. 1991, p. 82.
- 14 Tyror, G., Atom, No. 423, July/August 1992, p. 10.
- 15 Laaksonen, J., EQE Review, Fall 1992, p. 1.
- 16 Bate, R., Life's Adventure Virtual Risk in a Real World, Butterworth-Heinemann, Oxford, UK, 2000, Chapter 13.
- 17 Read, P.P., Ablaze The Story of Chernobyl, Secker and Warburg, London, 1993.

Chapter 13 Aberfan

They take back bright to the coiner the mintage of man The lads that will die in their glory and never be old.

A. E. Housman, A Shropshire Lad

On 21 October 1966 a waste tip from a coal mine collapsed onto the village of Aberfan in South Wales. A school lay in the path of the waste and the 144 people killed were mainly children. Compared with the other accidents described in this book the immediate technical causes of the disaster were simple – the tip was constructed above a stream on sloping ground – but the official report¹ brought out very clearly the underlying weaknesses in the management system, namely, a failure to learn from the past, a failure to inspect regularly and a failure to employ competent and well-trained people with the right professional qualifications. The official report, on which this chapter is based, also includes many perceptive remarks which apply to accidents generally. Quotations from the report are in *italics* and the references are to paragraph numbers.

13.1 A failure to learn from the past

...forty years before it occurred, we have the basic cause of the Aberfan disaster being recognised and warned against. But, as we shall see, it was a warning which went largely unheeded (§44).

In 1927 Professor George Knox presented a paper on 'Landslips in South Wales Valleys' which became widely known at the time. He gave full warning of the menace to tip stability presented by water and said that 'if you do not pay for drainage, you will have to pay for landslips in other ways'.

Tip slides are not new phenomena. Although not frequent, they have happened throughout the world and particularly in South Wales for many years, and they have given rise to quite an extensive body of literature available long before the disaster (§72). In 1939 there was a tip slide at Cilfynydd in South Wales. Its speed and destructive effect were comparable with the disaster at Aberfan, but fortunately no school, house or person lay in its path.... It could not fail to have alerted the minds of all reasonably prudent personnel employed in the industry of the dangers lurking in coal-tips... the lesson if ever learnt, was soon forgotten (§82).

In 1944 another tip at Aberfan slid 500–600 feet. Apparently, no-one troubled to investigate why it had slipped, but a completely adequate explanation was to hand ... it covered 400 feet of a totally unculverted stream (§88). To all who had eyes to see, it provided a constant and vivid reminder (if any were needed) that tips built on slopes can and do slip and, once having started, can and do travel long distances (§89).

Why was there this general neglect? Human nature being what it is, we think the answer to this question lies in the fact that ... there is no previous case of loss of life due to tip stability ... (§68). The Inspectorate of Mines and Quarries were not even informed of the 1944 slide as no one was killed or injured and they never looked on tip stability as a problem meriting close inspection or recommendation.

Aberfan therefore shows very clearly that we should learn from all accidents, those that could have caused death or injury as well as those that did, and that a conscious management effort is needed to make sure that the lessons of the past are not forgotten. Reference 2 describes many other accidents that were forgotten and then repeated, often in the same company.

13.2 A failure to inspect adequately

The simple truth is that there was no regular inspection of the tips. On the contrary, their inspection (such as it was) was wholly haphazard in point of time and had no reference to their stability at all, but simply related to such matters as the condition of the mechanical equipment for tipping (§64).

In 1965 there was a tip slide at Tymawr Colliery in South Wales. A main road was flooded and two or three cars in the colliery car park were damaged. The Chief Engineer of the South Western Division of the National Coal Board sent a memorandum, 'Precautions to Prevent Sliding', an update of one issued after the 1939 slide, to the Area Chief Engineers, Mechanical Engineers and Civil Engineers under his control. In the covering letter he said, 'I should be pleased, therefore, if you would arrange with your colleagues, for a detailed examination of every tip within your Area, and to take the necessary action for its immediate safety and ultimate good management' (§162).

The inspection of the Aberfan tips was carried out by the Area Mechanical Engineer. ... it was remarkably inadequate. It was purely visual; (he) had no plans or surveys with him and he made no notes ... and he never climbed to the top of Tip 7 to see conditions for himself or to seek information from the tipping gang ... There was in truth much for him to note – the extent of the 1944 slip, the results of the incident of 1963,

and the deep bowl-like depression, to mention just some of the unusual features ... Had these obvious features been noted and properly enquired into, it seems inconceivable that there would have been a disaster (§170).

13.3 A failure to employ competent and well-trained people

The Area Mechanical Engineer was strongly criticised by the Enquiry (*for failing to exercise anything like proper care in the manner in which he purported to discharge the duty of inspection laid upon him* [§171]) but he was a mechanical engineer, not a civil engineer, and had had no training to qualify him for the task of tip inspection. In addition, like the engineers who built the pipe which failed at Flixborough (Chapter 8), he had no professional training or qualification but had started as an apprentice at the age of 15. Like them he did not know what he did not know.

It was customary in the coal industry for tips to be the responsibility of mechanical rather than civil engineers. *It was left to the mechanical engineer to do with tips what seemed best to him in such time as was available after attending to his multifarious other duties* (§70). For our part, we are firmly of the opinion that, had a competent civil engineer examined Tip 7 in May, 1965, the inevitable result would have been that all tipping there would have been stopped (§73). The tragedy is that no civil engineer ever examined it and that vast quantities of refuse continued to be tipped there for another 18 months (§168).

Why did the Area Civil Engineer, who also received the 1965 memorandum, not take an interest in the tip? It was *traditional that tips were the responsibility of mechanical engineers*. In addition, the Civil Engineer was heavily overshadowed by the far more dominant Mechanical Engineer and took it for granted that his assistance was not wanted (§165).

Tip 7 was started at Easter 1958... The two men who took the decision to start it were... quite unfitted by training to come to an unaided decision as to the suitability of the proposed site... They had no Ordnance Survey map, and they took no plan with them, because none existed; they made no boreholes; they came to no conclusion regarding the limits of the tipping area; and they consulted no one else – not even the Colliery Surveyor. They arranged for no drainage, for they considered none necessary. It was a case of the blind leading the blind... in a system which had been inherited from the blind (§104). In our judgment, such inspection as they made was worthless. They were unfitted by training to judge the matter, and what stared them in the face they ignored (§105).

13.4 Personal responsibility

We found that many witnesses, not excluding those who were intelligent and anxious to assist us, had been oblivious of what lay before their eyes. It did

not enter their consciousness. They were like moles being asked about the habits of birds (§17).

... the Report which follows tells not of wickedness but of ignorance, ineptitude and a failure in communications. Ignorance on the part of those charged at all levels with the siting, control and daily management of tips; bungling ineptitude on the part of those who had the duty of supervising and directing them; and failure on the part of those having knowledge of the factors which affect tip stability to communicate that knowledge and to see that it was applied (§18).

The stark truth is that the tragedy of Aberfan flowed from the fact that, notwithstanding the lessons of the recent past, not for one fleeting moment did many otherwise conscientious and able men turn their attention to the problem of tip stability ... These men were not thinking or working in a vacuum. All that was required of them was a sober and intelligent consideration of the established facts (§46).

... the Aberfan disaster is a terrifying tale of bungling ineptitude by many men charged with tasks for which they were totally unfitted, of failure to heed clear warnings, and of a total lack of direction from above. Not villains, but decent men, led astray by foolishness or by ignorance or by both in combination, are responsible for what happened at Aberfan (§47).

The incidents preceding the disaster ... should, in our judgement, have served ... to bring home vividly to all having any interest in coal-mining that tips placed on a hillside can and do slip and, having started, can move quickly and far; that it was accordingly necessary to formulate and maintain a system aimed at preventing such a happening; and for that purpose to issue directions, disseminate information, train personnel, inspect frequently and report regularly. These events were so spread out over the years that there was ample time for their significance to be reflected upon and realised and so to lead to effective action. But the bitter truth is that they were allowed to pass unheeded into the limbo of forgotten things (§48).

... most of the men whose acts and omissions we have had to consider have had, as it were, a bad upbringing. They have not been taught to be cautious, they were not made aware of any need for caution, they were left uninformed as to the tell-tale signs on a tip which should have alerted them. Accordingly, if in the last analysis, any of them must be blamed individually for contributing to the disaster ... a strong 'plea in mitigation' may be advanced ... personal responsibility is subordinate to confessed failure to have a policy governing tip stability ... It is in the realm of an absence of policy that the gravest strictures lie, and it is that absence which must be the root cause of the disaster (§182).

Change a few words and the passages just quoted would apply to many more of the accidents discussed in this book, and many others.

The local Member of Parliament admitted at the Inquiry that he entertained the thought that the tip 'might not only slide but in sliding reach

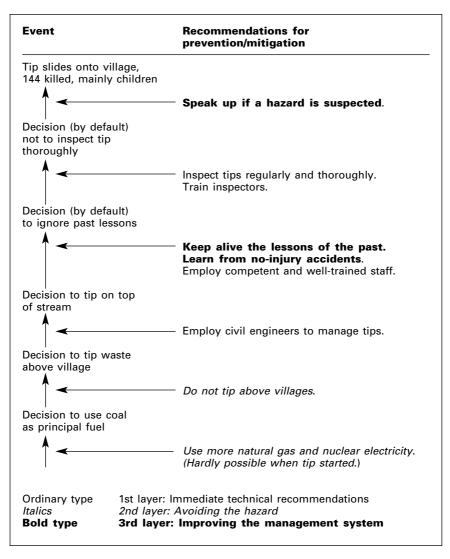


Figure 13.1 Summary of Chapter 13 – Aberfan

the village' but did nothing as he feared that the result of drawing attention to the tip might be closure of the colliery (§61). He presumably did not realise how serious the consequences of a slide might be but nevertheless it reminds us that anyone, especially someone in a position of authority, should speak up if he sees a hazard. If we see a hole in the road, then morally (though not legally, ... *the law recognises no general duty to protect another from harm* [§77]) we are obliged to prevent other people falling in it (see Section 8.4).

13.5 Inherently safer designs

Chapters 10–12 have stressed that whenever possible we should try to avoid hazards rather than control them. This is not discussed in the official Report but applying that philosophy leads to the suggestion that whenever possible we should locate tips so that, if they do slide, casualties are likely to be small.

Going further, what you don't have, can't slide. The less coal we use, the fewer tips we shall need. Increased use of natural gas and nuclear electricity will decrease our need for coal. We can hardly blame the National Coal Board for not pointing this out, especially as most of the tips in existence were started before natural gas and nuclear electricity became available. However, the opponents of nuclear electricity make much of the hazards of nuclear waste but the quantities involved are tiny compared with the waste produced by coal-mining. (If all electricity was made from nuclear energy, instead of 20% as in the UK, then each person in his lifetime would account for a piece of highly-active waste the size of an orange.) They do not remind us of Aberfan but it is just as relevant to point out what actually happened at Aberfan as what might happen in the disposal of nuclear waste. Of course, coal-mining tips can be managed safely, but so can nuclear waste disposal.

13.6 Buffalo Creek

On 26 February 1972, a little more than five years after Aberfan, a similar incident occurred in the United States. It has been described in a book, *The Buffalo Creek Disaster*, by one of the lawyers who represented the survivors in their claims for compensation³: this was a much greater problem than at Aberfan.

The Buffalo Mining Company, in the coal-mining area of West Virginia, used to put dirty water from a coal washing plant into Buffalo Creek. This made the creek black and in the 1950s the State told them to stop. As a response, in the 1960s the Company built a dam from coal-mining waste, 60 feet tall and 400–600 feet wide, across the valley, blocking the stream and forming a reservoir behind the dam. Some of the dust settled out in the reservoir and the rest was filtered out as the water seeped through the dam. There were other similar dams in the area.

In 1972, following heavy rain, the dam overflowed and gave way, and a flood of water swept down the valley, through 17 miles of small coalmining towns, destroying everything in its path. Over 125 people were killed and thousands were left without homes or possessions. Nothing was left of the twenty homes and the church in the community of Saunders.

Buffalo Mining and its parent company argued that the catastrophe was an Act of God, the result of exceptionally heavy rain, and offered only minimal compensation. The State decided there were no grounds for prosecution. However, further investigation disclosed a different story, somewhat similar to that of Aberfan.

The Mining Company argued that the dam had been built in accordance with recognised techniques 'characteristic of the manner in which such water impoundments have been constructed throughout West Virginia and elsewhere'. However, a court held that custom and usage was no defence. If every coal company is doing something wrong then every company is at fault. It is no defence for one of them to say that the others are just as careless.

In fact, the Buffalo Mining Company was not following custom and usage. Most similar dams were not built over streams and were provided with overflow channels. On several occasions from 1967 onwards a State inspector had drawn the Company's attention to the lack of an overflow channel at Buffalo Creek. However, the topography made it difficult to provide one. It would have been necessary to close the only road to the mine, shut it down for several weeks and lay-off 90 men.

As at Aberfan, there had been a number of other failures beforehand. In 1955 and 1967 dams belonging to other subsidiaries of the same parent company had failed and in the 1955 failure a 40 feet high wall of water had destroyed two houses. The precautions necessary to prevent failure were documented as far back as 1926 but no earlier failure had caused such serious damage or loss of life.

The 'bungling ineptitude' (to use a phrase from the Aberfan report) continued right up to the end. Thirty minutes before the dam failed, when the water level was a foot from the top and rising, the man in charge of Buffalo Mining told the sheriff that the situation was not alarming. Once the overflow started the dam rapidly eroded.

The book blames the company and managers for putting profit before safety but I get the impression that there was also a lack of ability and a failure of imagination. As at Aberfan, the 'engineer' responsible for the design and management was a self-made man without any relevant professional knowledge or qualifications and, because other dam failures had had only minor consequences, few realised that catastrophe was possible. There was less excuse than at Aberfan as that event received a lot of publicity in the United States and the official report on it was available. No one in Buffalo Mining or its parent company seems to have read it.

There were also several illegalities. A West Virginia law prohibits the construction of a dam more than 15 feet high across a stream unless the State has determined that it is safe. It had not done so. The Mining Company tried to get round this by arguing that the dam was not really a dam but an embankment or 'water impoundment'. (Before the King's Cross fire London Underground referred to escalator fires as smoulderings to make them seem less serious (see Section 18.2.1).) A draft Federal law would have prevented the use of refuse piles as dams (as they often contained slowly burning coal). The Mining Company argued that there

was no other site for the refuse and did not draw the attention of its staff to the forthcoming regulation. One gets the impression that the law was not enforced too rigidly when this might affect employment.

The book is easier to read than most official accident reports and contains many interesting observations and asides on the US legal system, for example, 'some judges decide motions on the written briefs and pay no attention to oral argument. Other judges never read the written material and rely instead on the oral argument'. The book also shows the level of detail that lawyers have to investigate to uncover the whole story. There is a message here for those managers who take just a helicopter view and leave the detail to others.

To sum up, Buffalo Mining was told to remove unsightly but not harmful pollution. At the time it was a small company and not yet part of a larger group. A safe solution would have been expensive so they opted for a cheap one. Having taken this decision they continued to defend it despite increasing evidence that it was unsafe. The company that bought Buffalo Mining may not have realised that they were buying a problem.

Eight years after Buffalo Creek the Federal Emergency Management Agency completed a survey of non-federal and privately owned dams and concluded that the majority were 'poorly engineered, badly constructed and improperly maintained'⁴.

13.7 Opuha dam

The management of Buffalo Creek did not learn from Aberfan, and the builders of a dam in the Opuha River in the South Island of New Zealand did not learn from Buffalo Creek.

As part of a hydro-electric project, an earth dam was under construction. The builders were required by their insurers to build the dam in such a way that it could cope with a one in ten-year flood during construction. The river was diverted through a 1.8 m diameter pipe but this proved insufficient. During heavy rain in 1997 water began to build up behind the dam. There was no overflow channel but one was hurriedly made with bulldozers. Water coming through this channel swirled around and scoured the downstream face of the dam. Eventually, a major break occurred. Ten million cubic metres of water and 200 000 cubic metres of silt, gravel and rocks were swept downstream. There was no loss of life but damage to farmland and stock was extensive. It was alleged that the pipe was not in fact adequate to take a one in ten-year flood. The builders were held responsible⁵.

There are accounts of other dam collapses in Sections 14.4 and 22.4.

In the *March of Folly*⁶ Barbara Tuchman describes historical events, from the Trojan Wars to Vietnam, which occurred despite warnings beforehand. Aberfan, Buffalo Creek and Opuha come into this category.

References

- 1 Report of the Tribunal appointed to inquire into the Disaster at Aberfan on October 21st, 1966, Her Majesty's Stationery Office, London, 1967. Thanks are due to the Controller of Her Majesty's Stationery Office for permission to quote from this report.
- 2 Kletz, T. A., *Lessons from Disaster How Organisations have No Memory and Accidents Recur*, Institution of Chemical Engineers, Rugby, UK, 1993.
- 3 Stern, G, M., The Buffalo Creek Disaster, Random House, New York, 1976.
- 4 Wearne, P., Collapse Why Buildings Fall Down, Macmillan, London, 1999, p. 149.
- 5 Keey, R. B., *Management of Engineering Risk*, Centre for Advanced Engineering, Christchurch, New Zealand, p. 137.
- 6 Tuchman, B., The March of Folly, Knopf, New York, 1984.

Chapter 14 Missing recommendations

Up to this moment I have stated, so far as I know, nothing but wellauthenticated facts, and the immediate conclusions which they force upon the mind. But the mind is so constituted that it does not willingly rest in facts and immediate causes, but seeks always after a knowledge of the remoter links in the chain of causation.

Thomas H. Huxley, On a Piece of Chalk, 1868

We should include in accident reports all the facts that have come to light, even though no conclusions are drawn from some of them, so that readers with different backgrounds, experience or interests can draw additional conclusions which were not obvious to the original investigators.

For example, the official report on Flixborough (Chapter 8), though outstanding in many ways, did not discuss inherently safer designs. But the report did contain the information from which others could draw an important additional conclusion: the most effective way of preventing similar accidents in the future is to design plants which do not contain such large inventories of hazardous materials.

This chapter summarises several accident reports from which some readers were able to draw conclusions not apparent to the original authors. Two of the reports are United Kingdom official ones. This does not imply that the authors of official reports are poor at drawing conclusions, they are not, but they do take care to include information from which readers may be able to draw additional conclusions.

Perhaps the most extreme example of a report which failed to draw the necessary conclusions was one which said that there was no need to recommend any changes in design as the plant had been destroyed!

14.1 A tank explosion

A hydrocarbon storage tank had to be gas-freed for entry. Air was blown into it with a fan. The vapour/air mixture in the tank had to pass through

the explosive range. The fan impellor disintegrated and the resulting sparks ignited the vapour/air mixture. An explosion occurred.

The recommendation was to use a better fan.¹

Most readers will have drawn the conclusion that tanks should be gasfreed with nitrogen, steam or other inert gas. If air is used an explosive mixture will be formed and experience shows that sooner or later a source of ignition will turn up. Using a better fan merely ensures that one particular source of ignition is less likely to turn up again. It does not deal with the underlying problem, that flammable mixtures are potentially hazardous and should never be permitted except under rigidly defined conditions where the risk of an explosion can be accepted.

14.2 The unforeseen results of technical change

Eleven men were killed in an explosion at a steelworks in Scunthorpe, Lincolnshire in 1975. Molten iron at 1500°C was being run out of a blast furnace into a closed ladle or torpedo, a long, thin vessel mounted on a railway truck and able to carry 175 tonnes of iron. The molten iron entered the torpedo through a hole in the top, 0.6 m in diameter. About 2–3 tonnes of water from a leak also entered the torpedo and rested on top of the molten iron, separated from it by a thin crust of iron and slag. When the torpedo was moved, the water came into direct contact with the molten iron and vaporised with explosive speed and violence. Ninety tonnes of molten iron were blown out and the pouring spot, weighing over a tonne, was blown onto the roof of the building.

A flow of water onto the top of molten iron in an old-fashioned open ladle did not matter as when it turned to steam there was plenty of room for the steam to escape. No one realised, when the design of the ladle was changed, that entry of water would now be very dangerous.

The official report² described the cause of the water leak in detail – for twenty years plugs in the cooling system had been made of steel instead of brass and the report includes many photographs of corroded plugs – but this is irrelevant. If anyone had realised that water was dangerous the flow of water from the leak could have been dammed or diverted.

Both the official report and the company report, which it quotes, made a series of recommendations designed to prevent water leaks. They also recommended that torpedoes should not be moved until any water in them has evaporated and that better protective clothing should be provided. The underlying cause of the explosion, however, was the failure to see the result of technical change. The weakness in the management system was the lack of any formal or systematic procedure for examining technical changes in order to see if there were any unforeseen side-effects. The same weakness was present at Flixborough (Chapter 8) and in the accident discussed in Chapter 7. The official report does quote the Safety Policy statement of the organisation which required 'a progressive identification of all hazards involving injury and/or damage potential'. The official report concluded that 'senior management had not implemented the declared safety policy' and that they 'should take urgent and comprehensive action to implement it'. However, this advice is not very helpful. How do we identify all hazards? No advice was given.

For major modifications hazard and operability studies³, referred to several times already in this book, are now widely recommended. Simpler techniques have been described for minor modifications⁴. Both hazard and operability studies and the simpler techniques have been developed with the process industries in mind and may require some modification before they can be applied to industries such as steel production.

14.3 An explosion in a pumping station

In 1984 an explosion in the valvehouse of a water pumping station at Abbeystead, Lancashire killed sixteen people, most of them local people who were visiting the station. Water was pumped from one river to another through a tunnel. When pumping was stopped some water was allowed to drain out of the tunnel and leave a void. Methane from the rocks below accumulated in the void and, when pumping was restarted, was pushed through vent valves into an underground valvehouse where it exploded.

If the presence of methane had been suspected, or even considered possible, it would have been easy to prevent the explosion by keeping the tunnel full of water or by discharging the gas from the vent valves into the open air. In addition, smoking, the probable source of ignition, could have been prohibited in the valvehouse (though we should not rely on this alone; as mentioned in Section 14.1 and in Chapter 4 we should always try to prevent formation of a flammable mixture). None of these things were done because no one realised that methane might be present. Although there were references to dissolved methane in water supply systems in published papers, they were not known to engineers concerned with water supply schemes.

The official report⁵ recommends that the hazards of methane in water supplies should be more widely known but this will prevent the last accident rather than the next. Many more accidents have occurred because information on the hazards, though well known to some people, was not known to those concerned. The knowledge was in the wrong place. Another example was described in Chapter 4. Hazard and operability studies (Hazops) will prevent these accidents only if a member of the Hazop team knows of the hazard. Perhaps engineers should be encouraged to read widely and acquire a rag-bag of bits of knowledge that might come in useful at some time. At Abbeystead, if a Hazop had been carried out, and if one member of the team had known, however vaguely, that methane might be present, and had expressed his misgivings, then the accident could have been prevented. It was not necessary for him to know the precise degree of risk or exactly what action to take; it would be sufficient for him to suspect that methane might be present and alert his colleagues.

Why was the water tunnel emptied when not in use? At first it was emptied every few weeks to flush out silt and then filled again. This made the river muddy for days, anglers complained and instead the tunnel was emptied and a small trickle of water was kept flowing. No one considered the possible effects of the change but even if they had it is doubtful if anyone would have realised that methane would accumulate⁶.

Two significant points are not considered in the official report. The first is that an underground building is a confined space and many people have been overcome in such spaces. In particular carbon dioxide has often accumulated in underground confined spaces, with fatal results. Confined spaces in which there is any reason to suspect the presences of hazardous gas or vapour should be entered only after testing of the atmosphere, formal consideration of the hazards, gas-freeing and isolation (if necessary) and authorisation by a competent person. In the UK this is required by the Confined Spaces Regulations 1997⁷.

The second point is the reason why the vent discharged into the valvehouse, an unusual place for a vent discharge. The report does state (in paragraph 2) that as the area was one of 'outstanding scenic beauty ... everything possible should be done to minimise the effect of the scheme on the landscape' and for this reason the valvehouse was constructed underground. It seems that the vent pipe was routed into the valvehouse for the same reason⁸. The explosion is thus another example of a design made with the admirable intention of protecting the environment which had unforeseen effects on safety (see also Chapter 26).

Three years earlier another explosion had been caused by a vent discharging into a building. A small factory recovered solvent by distillation. The cooling water supply to the condenser failed and hot vapour was discharged into a building where it exploded, killing one man, injuring another, seriously damaging the factory and causing some damage to surrounding houses. Again, the reason for the extraordinary location of the vent pipe discharge is not stated. It may have been routed into the building to try to minimise smells which had produced some complaints⁹.

14.4 The collapse of the Dale Dyke dam

The collapse of the Dale Dyke dam, 9 miles west of Sheffield, in 1864, when it was filled for the first time, was Britain's worst dam disaster. Destruction in the downstream valley was extensive and 250 people were

drowned. At the inquest the design and construction were both criticised and a landslide was also said to be responsible. The jury expressed the view that:

there has not been that engineering skill and that attention to the construction of the works, which their magnitude and importance demanded; that, in our opinion, the Legislature ought to take such action as will result in a governmental inspection of all works of this character; and, that such inspection should be frequent, sufficient and regular; that we cannot separate without expressing our deep regret at the fearful loss of life which has occurred from the destruction of the reservoir.

It was to be 66 years before Government introduced legislation on reservoir inspection.

There was no official enquiry into the cause of the disaster. The Sheffield Members of Parliament put no pressure on the government to hold one, perhaps because the victims were all of the labouring class and without votes; the voters were more likely to be shareholders of the Water Company.

For many years the true cause of the disaster remained unknown but many years later G. M. Binnie¹⁰ reviewed the extensive surviving evidence, including drawings of the dam and statements made at the inquest and to a committee considering a proposed new Water Bill.

The dam consisted of a central vertical wall of puddle clay supported on both sides by embankments of rubble, stone and shale. The clay wall was 5 m (16 feet) thick at the bottom, tapering towards the top and rested in a trench 18 m (60 feet) deep at the centre of the dam, less so at the sides. G. M. Binnie quotes from a book written by his grandfather, A. R. Binnie, in 1887:

Formerly it was the custom to finish off the bottom of the trench longitudinally into long level benches or planes divided by abrupt vertical steps of greater or less height; but this is a very dangerous practice, for it must be remembered that clay puddle is a very plastic and compressible substance, and apt to crack under unequal strain, consequently it has been found that, owing to the unequal depth of puddle which occurs at the steps, the superincumbent weight has caused that on the deeper side to settle more than on the higher, and so produce a vertical crack or fault in the puddle which has led to serious consequences; the practice now is to form the bottom of the trench into long inclines, and so avoid abrupt changes of depth in the puddle.

A construction drawing for the dam found by G. M. Binnie shows such an abrupt change of depth in the bottom of the Dale Dyke trench. It thus seems that a crack formed in the clay and water seeped through, ultimately forming a hole in the dam. The hole collapsed, the water overflowed and the dam rapidly disintegrated, as seen by an eyewitness. Sections 13.6, 13.7 and 22.4 describe other dam failures.

14.5 Look for what is not said

In reading a report, reviewing a book, refereeing a paper or marking a dissertation we note and comment on the accuracy, relevance, clarity and so on of what is written. We should also, though it is less easy to do so, train ourselves to look out for what might have been written but is not.

Deliberately suppressing facts that do not support the writer's argument is fortunately rare in technical writing – we leave that to politicians. But we may fail to recognise facts as important or draw certain conclusions from them because our experience and education or the culture of our organisation has trained us to think in certain ways. One example, Flixborough, has already been mentioned in the opening paragraphs of this chapter. Here are a few more:

- Most writers on Bhopal (Chapter 10) failed to see that there was no need to store so much methyl isocyanate: it could have been used as it was made. We had become so confident of our ability to keep large stocks of hazardous chemicals under control that we hardly thought of them as a hazard.
- In the incident described in Chapter 2 the third layer recommendations were not made at the time but only suggested later when the incident was selected for detailed discussion during safety training. The same is true of the third, fourth and fifth reports in Chapter 3.
- The serious incidents described in Chapters 4 and 5 were very thoroughly investigated at the time but the major weaknesses in the management systems, the insularity and amateurism, were not recognised until much later.
- A biblical scholar has written¹¹:

(Do not look) for what is present in the text but in its absences, in the silences of what is suppressed and in the spaces between conflicting propositions. It is the role of the reader not to read *out* what is there but to read *in* what is not; not to follow what is said but to speak up for the unsaid.

References

- 1 Kletz, T. A., Loss Prevention, Vol. 9, 1975, p. 65.
- 2 Health and Safety Executive, *The Explosion at the Appleby-Frodingham Steelworks, Scunthorpe on 4 November 1975*, Her Majesty's Stationery Office, London, 1976.
- 3 Kletz, T. A., *Hazop and Hazan Identifying and Assessing Process Industry Hazards*, 4th edition, Institution of Chemical Engineers, Rugby, UK, 1999.
- 4 Kletz, T. A., Chemical Engineering Progress, Vol. 72, No. 11, Nov. 1976, p. 48.
- 5 Health and Safety Executive, *The Abbeystead Explosion*, Her Majesty's Stationery Office, London, 1985.
- 6 Wynne, B., Social Studies in Science, Vol. 18, 1988, p. 147. Quoted by Hopkins, A., Lessons from Longford – The Esso Gas Plant Explosion, CCH Australia, Sydney, 2000.

- 7 Health and Safety Executive, Safe Work in Confined Spaces, HSE Books, Sudbury, UK.
- 8 Wearne, P., Collapse: Why Buildings Fall Down, Macmillan, London, 1999, Chapter 1.
- 9 Health and Safety Executive, *The Explosion and Fire at Chemstar Ltd on 6 September* 1981, Her Majesty's Stationery Office, London, 1982.
- 10 Binnie, G. M., Early Victorian Water Engineers, Telford, London, 1981, Chapter 13.
- 11 Greenstein, E., quoted by Shanks, H., Biblical Archaeology Review, March/April 1991, p. 64.

Three weeks in a works

I have walked round many factories in my 35 years with ICI and although I have not had in-depth experience of working on the shop floor, I can tell you that I can recognise pretty quickly the difference between a really good factory and one that has been tidied up specifically for my visit.

Sir Denys Henderson, Former Chairman of ICI

The accidents described so far in this book have been serious or unusual, usually both. By concentrating on these have we been giving a wrong impression and making recommendations that will have little impact on the majority of accidents?

To try to answer this question I have, on several occasions, with the help of colleagues, investigated every accident that occurred in a works during a three-week period. This chapter describes the results of one such investigation. I describe the accidents first and then make some general observations. We shall see that, as with the major incidents described so far, we can learn much more if we look beyond the immediate technical recommendations for ways of avoiding the hazards or for ways of improving the management system.

Ferry¹ has also examined some simple accidents and come to the same conclusion.

During the three weeks we devoted more time to the investigation of the accidents than might be practicable in the ordinary way. Nevertheless the results showed that the investigations normally carried out were often superficial and that there was more to be learnt from the accidents than was in fact being learnt. In addition, conclusions could be drawn from the accidents as a whole that could not be drawn from individual incidents. Information bought at a high price was not being used.

The works employed about one thousand people, including maintenance workers; apart from a few clerical and laboratory workers, they were all male. Half the works consisted of large continuous plants making a few chemicals in large tonnages while the other half consisted of batch plants making a range of small tonnage products, many of which were corrosive.

An accident was defined as any incident that resulted in attendance at the ambulance room for first-aid treatment. Many of the accidents were therefore very trivial, for example, dust in eye. Only one accident resulted in lost-time. We also investigated dangerous occurrences, that is, incidents that caused damage to plant or loss of product or raw material. Altogether there were thirty-two injuries and five dangerous occurrences (one of which caused injury) during the three weeks. We visited and photographed the scene of every accident and spoke to the injured men and to other people who were involved and we obtained copies of the accident reports. A hand-written report was started by the foreman and completed by the manager for every incident. In addition, for the more serious incidents, including all chemical burns and all dangerous occurrences, a more extensive typed report was produced and circulated to the senior management and the company safety adviser. These typed reports were models of their kind; the descriptions were crisp but no relevant details were omitted and clear recommendations for action were made and accepted. In contrast, the hand-written reports were often superficial and some of them did not arrive at the safety foreman's office until weeks later. A few never arrived at all, despite prompting by the safety foreman who had the unenviable job of trying to extract them from foremen and managers who did not see the need to fill in a form every time someone got dust in his eye. However, as we shall see there is something to be learnt from almost every incident.

Nine of the accidents were due to dirt or liquid entering the eye. Most of them occurred in circumstances where men would not normally be expected to wear goggles. The only effective method of prevention would be for every employee to wear safety spectacles at all times, but the management of the works did not feel that the effort required to persuade everyone to do so could be justified. An attempt had been made, with some success, to persuade workshop employees to wear safety spectacles and for some years all laboratory workers had been required to wear them. As they were staff employees it was easier to make rules and enforce them.

One company claims to have reduced eye injuries from four per week to about three per year by persuading all 150 employees, and contractors, to wear safety spectacles at all times. They were given a number of types to choose from².

Although there are a few criticisms of the works in the following pages, nevertheless its accident record was good and on the whole the attitude to safety was above average. At the time of the survey the works was well on the way to completing a million hours without a lost-time accident.

15.1 The accidents

The incidents are described in the order in which they occurred.

Accident 1

A process operator on one of the batch plants, brushed his forehead with his arm and some dirt from his overalls entered his eyes.

According to the report he was told to take more care, a piece of accident prevention liturgy that we will meet again and again. The report also recommended that after carrying out dirty jobs, men should change into clean overalls. It did not discuss the practicality of this proposal. How often would they have to change? Are the overalls available? It might have been better to have looked round the plant to see if overalls generally were dirty. In general, when investigating accidents we need to know whether we have uncovered an isolated incident or if there is an ongoing and unsatisfactory state of affairs.

Accident 2

Half-an-hour later the *same man* dipped a small tank manually, using a dip-stick. His goggles steamed up so he lifted them up to read the dip and then forget to replace them. As he was replacing the cover on the diphatch a splash of liquid entered his eye. He was again told to take more care.

Eye injuries were discussed above. The liquid in the tank was very viscous but even so it ought to be possible to provide a level measuring instrument and thus avoid the situation that led to the accident.

Accident 3

A laboratory assistant complained of sore eyes. He may have rubbed them with contaminated hands, though he normally wears gloves. As the cause was uncertain no recommendations could be made.

Accident 4

The first dangerous occurrence: liquid was pumped intermittently from an atmospheric pressure storage tank to one which was kept at a gauge pressure of 1 bar. The pump suction and delivery valves were kept open and a non-return valve was relied on to prevent backflow (Figure 15.1).

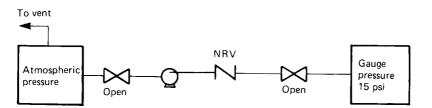


Figure 15.1 When the NRV failed, a leak was inevitable (see item 4)

A piece of wire, about 3 inches long, became stuck in the non-return valve and the atmospheric pressure storage tank overflowed. Two tonnes of liquid were spilt.

The operators claimed that they had used this method of operation for seven years without incident. However, non-return valves are always liable to fail and a spillage in the end was almost inevitable. The incident is a classic example of an accident waiting to happen.

Note that seven years experience without a spillage does not prove that the method used is safe. All it tells us is that we can be 86% confident that the chance of a spillage is once in $3\frac{1}{2}$ years, or less³.

Accident 5

While a welder was burning a hole in a pipe, 6 inches (150 mm) diameter, with walls 1/2 inch (12 mm) thick, in a workshop, a sudden noise made him jerk, his gun touched the pool of molten metal and a splash of metal hit him on the forehead. If the wall thickness had been above 1/2 inch a hole would have been drilled in the pipe first and the foreman said, on the accident report, that this technique should be used in future for all pipes. However, this would be troublesome. A crane would be needed to move the pipe to the drilling bay and back and this could cause delay. In practice, nothing was done.

The welder had cut thousands of holes before without incident, the chance of injury was small and it may have been reasonable to do nothing and accept the slight risk of another incident. In practice this is what the foreman, and the engineer in charge, decided to do. However, they were not willing to say so and instead they recommended action that they had no intention of enforcing.

After an accident many people feel that they have to recommend something even though they know it will be difficult and they have no intention of carrying out the recommendation with any thoroughness. It would be better to be honest and say that the chance of another incident is so low that the risk should be accepted. The law in the UK does not expect us to do everything possible to prevent accidents, only what is 'reasonably practicable'. Whether or not that was the right decision in the present case is a matter of opinion.

Accident 6

A small leak of liquefied petroleum gas (LPG) occurred from a drain valve on a pump suction line. It was detected by flammable gas detectors which were permanently installed nearby and was stopped by closing the valve before the gas ignited.

The drain valve was far below the company standards: it was a brass valve, of a type stocked for use in domestic water systems, it was connected by screwed joints, was inadequately supported, and was a single valve though the company standard called for two valves, 1 m apart (or one valve and a blank if the drain point is used only occasionally). The works had spent a substantial sum of money upgrading the standard of its LPG installations, the programme had been completed less than a year before and it is not known how the sub-standard valve came to be introduced. The incident showed up weaknesses in the system for controlling plant modifications. It was far too easy for any foreman who wanted to do so, to alter the plant.

A foreman entered the cloud of vapour (about 2 m across) to close the valve. Fortunately it did not ignite or he would have been seriously hurt. He should not have done so unless protected by water sprays. Perhaps practice in closing valves in this way should be included in fire training.

This incident resulted in three separate actions at company level:

- (a) Improvement in the methods for controlling plant modifications. Other incidents, including the Flixborough explosion (Chapter 8) which occurred soon afterwards, emphasised the need for such improvements.
- (b) An effort to discourage people from entering clouds of leaking gas to isolate leaks. I would not go so far as to say that no one should ever do so, there may be occasions when, by taking a change for a few moments, someone has prevented a leak developing and ultimately exploding, but such cases should be exceptional. We should try to avoid putting people in situations where they have to make such decisions. Remotely operated emergency isolation valves should be installed on the lines leading to equipment which experience shows is liable to leak (see Section 4.2).
- (c) A survey of other plants to see if there were any more sub-standard drain valves. Several were found.

If I had not been involved in the 'Three Weeks in a Works' exercise I might not have realised the significance of this incident and recommended the three actions above.

Accident 7

During fog a motor-cyclist hit a curb and came off. Though he was on company land the accident did not count towards the works record as he was on his way home and for this reason very little interest was taken in it, though it caused the most serious injury that occurred during the whole three weeks and was the only lost-time one.

Accident 8

A line had to be drained into a drum. The end of the line was 0.5 m above the drum so not surprisingly the operator was splashed on the face with corrosive liquid. Fortunately he was wearing goggles. A few years earlier there had been a number of accidents during sampling and the need to locate the sample bottle immediately below the sample point had been emphasised in operator training. No one recognised that the operation being carried out was similar to sampling and that the same precautions should be taken.

Other failures to recognise the true nature of a situation were described in Section 1.2 (no one realised that a heavy lid under which a man was working produced hazards similar to those of lifting gear) and in Section 7.2 (no one realised that an open vent is a relief valve).

Accident 9

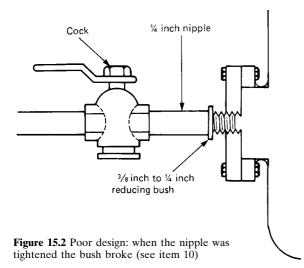
While three men were lifting a long bent pipe (20 feet by 3 inches bore; 6 m by 75 mm) onto a trailer, one man let go too soon and trapped another man's finger, breaking a bone. He did not lose any time.

Could men be persuaded in cases like this to lift the pipe with straps rather than bare hands?

Accident 10

A 1/4 inch (6 mm) nipple on an instrument line was screwed into a 1/4 inch to 3/8 inch reducing bush (Figure 15.2). The nipple was leaking. While an artificer was trying to tighten it the bush broke and he was splashed in the face with a corrosive liquid. Fortunately he was wearing goggles.

The plant had been built about ten years earlier and the connection was below the current standards which required robust flanged or welded connections between process equipment and the first isolation valve. Screwed connections of the type which broke would not have been permitted anywhere, even on instrument lines, for corrosive materials and only



after the first isolation valve for other materials. How far should we go in bringing old plants up to modern standards? Some changes are impossible. Replacement of any connections similar to the one that broke is so cheap and easy that it should certainly be carried out (see Appendix to this chapter). In other cases we have to balance the seriousness of the risk against the cost of improvement.

Perhaps we should list all equipment which is not up to modern standards and decide how far to go in removing it (see Section 22.7).

Accident 11

A laboratory assistant knocked her elbow. She did not know where or when so no recommendations could be made.

Accident 12

A welder lifted up his helmet in order to chip, did not put on ordinary goggles and a piece of slag entered his eye. Similar incidents had occurred before and the welders had been supplied with some helmets in which the blue glass is hinged and there is white glass underneath. When a welder wants to chip he lifts up the blue glass. However, the welders never used these helmets. When asked why they said that the windows were smaller than those in the ordinary helmets. This should not be difficult to put right but people find it easier to fling protective equipment aside as unsuitable rather than suggest improvements.

We noticed that most of the welders found their helmets too long and had cut about 2 inches (50 mm) off the bottom of them. No one had ever told the manufacturer.

Accident 13

A fitter burnt his wrist on a small hot, uninsulated pipe. As he stretched his arm he exposed his wrist. The accident could be prevented by a campaign to persuade the fitter to wear gloves, but it is not certain that the risk justifies the effort required. Perhaps it is sufficient to publicise the risk and remind fitters that gloves are available. The incident would have been a suitable one for 'tool-box talks' had they been the practice on the works.

Accident 14

A small hydrogen fire occurred in a small open pit in which some residues were dissolved in acid. The flames were lazy, and confined to the pit, and there was no hazard. The fire was soon extinguished with foam. Nevertheless the question was asked, 'Should we continue this operation in the open or would it be safer to change to a closed vessel?' It was then realised that if this was done the vessel would have to be inerted with nitrogen and fitted with an oxygen alarm; a level measuring instrument would be required and numerous other complications, which were expensive and might go wrong. It was simpler and safer to continue with the present method but a foam generator was permanently installed nearby. I have drawn a line diagram of the equipment that would be required if the operation was carried out in a vessel and asked people attending a course to simplify it⁴. Only a few are able to do so.

Accident 15

A craft assistant sprained a finger while helping a fitter to pack a gland on a reciprocating pump. The job was being done by an incorrect but quick method which gives poor results but was often winked at by foremen and engineers. Could a safe and efficient but quicker method have been found? If not, the foremen should have explained why the correct method should have been used and then have enforced its use.

Accident 16

Before moving some liquid from one tank to another an operator failed to check the position of all the valves; a valve leading to a third tank had been left open and this tank was overfilled. Two tonnes of liquid were spilt. The valve had been left open because the line, a long one, was not fitted with thermal relief valves.

It is easy to blame the operator but the mistake was one that it is easy to make. If thermal relief is needed a relief valve should be fitted. We should not in a case such as this rely on operators who may forget to open (or close) a valve.

Accident 17

While making a thermocouple an artificer caught his thumb on the sharp end of the insulation. A tool could be devised so that the operator's thumb is not in direct contact with the insulation but the operation is carried out infrequently and it is therefore doubtful if the effort involved would be justified or if the tool would be found when required.

Accident 18

An electrician was running a temporary cable on a construction site when he stumbled on a piece of wire mesh, lost his balance and hurt his foot on a metal bar.

The foreman told the man to be more careful when crossing ground disturbed by contractors. The engineer endorsed the comment. Our first reaction was to agree. However, when we visited the site we found that the area where the electrician was working had not been disturbed by the contractors. It was covered by weeds, 2 feet tall, which hid numerous tripping hazards, many sharp and sticking up at all angles. The ground should have been bull-dozed by the contractors before work started.

An accident report may seem plausible when read in the office but a visit to the site may tell a different story. An accident report should never be completed before the site has been seen (see Accident 33).

This was the only accident due to junk left lying around, though in UK industry as a whole it is one of the biggest causes of accidents, the biggest according to some reports.

Accident 19

While picking up some bolts from above eye level a man dislodged some rust which entered his eye. This is another of those eye injuries which could have been prevented only by the wearing of safety spectacles at all times.

Accident 20

A laboratory assistant was wearing thin plastic gloves while handling a corrosive chemical. The gloves split and he burnt his hand. It was agreed that thicker gloves should be used in future.

Accident 21

A choke occurred in a steam-traced line. The insulation was removed and while a man was fixing up a steam lance, to clear the choke, he burnt his hand on the steam tracing. The steam tracing was inadequate and chokes were common. The most effective method of prevention was better tracing, not easy on an old plant but something to note for new plants.

Accident 22

While a process operator was using a wheel-dog to open a valve it moved suddenly and trapped his finger against a bracket. The bracket served no useful purpose and was removed.

Accident 23

Dust in eye. See comments on Accident 19.

Accident 24

A man slipped and fell in an area which was known to be very slippery. The manager commented, 'The need to be more careful will be stressed once again'. The manager, the foreman and the injured man all agreed that nothing could be done and that occasional accidents were inevitable. In fact, it would have been easy to fit a non-slip coating on the wooden blocks on which the man slipped, or to fit studs to his boots. In UK coal mines slipping, a major cause of accidents, has been greatly reduced by fitting anti-slip studs to boots⁵.

Accident 25

While climbing into the space below the roof of a floating roof tank, which was being repaired, a foreman bumped his head. His hard hat fell off and he hit his head on the steelwork. Afterwards it was found possible to improve the access.

Accident 26

A man forgot to put on his safety spectacles before using a portable grinder and got a speck of dust in his eye. Though he blamed himself, the oversight is an easy one to make. If he had worn spectacles at all times, the injury would not have occurred.

Accident 27

An electrician caught his wrist on a metal fixing band. Plastic bands are cheaper and safer.

Accident 28

A man was removing empty 40-gallon drums which were stacked four high on their sides (Figure 15.3). The method used was to chock the tier next to the end, remove the end chock and allow four drums to roll down. One drum rolled to one side and as the area was congested the man could not move out of the way. The accident report said, 'To be extra careful when de-stacking drums'. In fact, the only effective method of prevention was to remove the congestion; not easy, as space is limited.

Accident 29

Full 40-gallon drums were being loaded onto a flat wagon with a fork lift truck. The drums were stored on their sides in tiers, as in Figure 15.3. Two drums were lifted onto the wagon at a time (Figure 15.4) and then tipped into a vertical position with the ends of the forks (Figure 15.5). One tipped too far and fell onto the foot of the driver who was standing on the wagon to adjust the position of the drums.

Several similar accidents had occurred before. Despite several investigations no better method had been devised and the problem had been put aside as unsolvable.

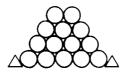
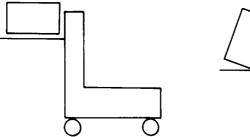


Figure 15.3 Method used for storing drums (see Accident 28)



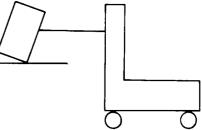


Figure 15.4 Drums are lifted two at a time like this onto a flat wagon

Figure 15.5 . . . and then tipped up like this (see Accident 29)

One possible solution would have been to store the drums on their ends and lift them onto the wagons with a suitable attachment fitted to the fork lift truck. However, this would need extra storage space and would not be the complete answer as a layer of horizontal drums was put on top of the vertical layer (Figure 15.6).

One customer would not accept wagons with the upper horizontal layer of drums as a man had been killed when one of these drums fell off. This illustrates one of the problems of industrial safety. There may be a case for forbidding the top layer of drums at all times; there may be a case for allowing it to continue. There is no logic in stopping it at the site where the accident occurred but allowing it to continue elsewhere.

We felt that this problem called for more expertise than we, or any of the local management, possessed and we recommended that it was referred to consultants.

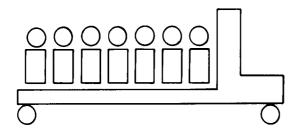


Figure 15.6 Method of carrying drums on a flat wagon (see Accident 29)

Accident 30

A craft assistant cut his finger on a ragged thread while cleaning the threads of a flange with a cloth and cleaning fluid. Safety apart, cloths should not be used for cleaning threads as bits of the cloth get left behind. A brush should be used.

Accident 31

While hoisting a piece of pipe onto a trailer, a speck of dust fell into a man's eye. He was wearing sight-correcting spectacles so safety spectacles would not have helped, unless fitted with side-pieces.

Accident 32

An operator slipped on the deck of a ship (the Works had its own jetty). As with Accident 24, studded footwear might have prevented this accident but in this case we had to balance the decreased risk of slipping with the slightly greater risk that the studs would cause a spark on a concrete floor and ignite any flammable vapour which was present. The latter risk was very slight.

Accident 33

A fitter was fixing a clip onto a hose using a clamping machine. It had been mounted parallel to the edge of the bench instead of at right angles, so that the fitter caught his finger on an object on the bench. The accident report did not say this. As with Accident 18, a visit to the site of the accident told us much more than the report.

Accident 34

A man slipped while entering the Works, put his hand out to steady himself and caught it on a sharp protrusion on the gate. The protrusion, and another one, were removed. The gate is never closed so there is probably no need for it to be there.

Accident 35

Dust in eye, while using an impact wrench out-of-doors on a windy day. See accidents 19 and 23.

Accident 36

A planner slipped while inspecting a construction site. See Accidents 24 and 32.

15.2 General comments

As with the serious accidents discussed in earlier chapters, these trivial accidents can teach us far more than is apparent at first sight. The local managers usually failed to see the inner layers of the onion, partly because they did not realise that there were inner layers waiting to be seen but also because they did not consider that trivial injuries were worth much of their time or attention. As already stated only one accident, involving a motor cycle, caused absence from work. However, many more could have caused more serious injury but by good fortune did not do so.

The most important general lessons to come out of the study were:

(1) If we believe that the accident is so unlikely to happen again that we should do nothing, we should be honest and say so, and not recommend actions that we have no intention of carrying out (see Accident 5). (Of course, after a serious accident we may have to do more than we think is technically necessary, in order to re-assure those exposed.)

(2) A procedure is needed for the control of plant modifications. They should not be made unless authorised by a responsible member of management who should first try to identify the consequences and should also specify the standard to be followed (see Accident 6 and Sections 7.1 and 8.2).

(3) Men should not enter clouds of flammable gas unless protected by water spray (see Accident 6 and Section 4.2).

(4) We should carry out periodic inspections to identify sub-standard equipment (see Accidents 6, 10 and 16) and procedures (see Accidents 4, 8, 15, 28, and 29). These inspections can be carried out in two ways:

- (a) A walk round looking for anything sub-standard. It is a good plan to take a camera loaded with slide film or a digital camera with you and photograph the hazards that you see. They can then be shown to those that work in the area. People are shocked to see the hazards that they have passed every day without noticing.
- (b) However, hazards are more likely to be found if we look at specific items of equipment such as drain points or screwed joints or specific practices such as sampling or drum handling. Recent incidents, on our own works and elsewhere, and a glance at old reports, will provide subjects for inspection.

(5) Visit the scene of an accident. We will get misleading impressions if we rely solely on written reports (see Accidents 18 and 33).

(6) If protective equipment is not being used, ask why (see Accident 12).

(7) Reports which simply suggest that someone should take more care should be investigated further. There is usually something that managers can do to reduce the opportunities for human error or to protect against the consequences (see Accidents 1, 2, 18, 24, and 28 and reference 6).

(8) Do not rely on procedures when there is a cheap and simple way of removing a hazard by modifying the plant (see Accident 16). Safety by

design should always be our aim. Very often there is no 'reasonably practicable' design solution, as these incidents show, and we have to depend on procedures; but if there is one we should make use of it.

Analysis of the accidents suggests that:

- Twelve accidents, 33% of the total (6, 7, 8, 10, 14, 16, 17, 21, 22, 25, 28, and 34), could have been prevented by better design or layout; the changes required were mostly minor.
- Seven accidents, 20% of the total (4, 5, 9, 15, 29, 30 and 33), could have been prevented by better methods of working.
- Thirteen accidents, 36% of the total (1, 2, 12, 13, 19, 20, 23, 24, 26, 31, 32, 35 and 36), could have been prevented by better protective clothing. The Works handles a lot of corrosive chemicals and the figure might be lower elsewhere. On the other hand this group includes a number of 'dust in eye' incidents which could have been prevented by the wearing of spectacles.
- One accident, 3% of the total (18), could have been prevented by better tidiness.
- Insufficient information was available for three of the accidents, 8% of the total (3, 11 and 27).

(9) People need to be reminded of the limitations of experience. Twenty years without an accident does not prove that the operation is safe unless an accident in the 21st year is acceptable. To be precise, twenty years experience does not even prove that the average accident rate is less than once in twenty years. All it tells us is that we can be 86% confident that the average rate is less than once in ten years (see Accident 4 and reference 3).

15.3 Conclusions

The incidents described in this chapter have confirmed the theme of this book, that there is much more to be learnt from accidents than we usually learn, not because we are not aware of the facts but because we do not consider them deeply enough. In particular, valuable lessons can be learnt from trivial accidents (see also Chapter 1). In addition, two more general conclusions may be drawn:

(1) Too much writing and talking on safety is concerned with generalities. We can learn much more if we discuss specific incidents. No one should ever generalise without at least describing some incidents which illustrate and support his case (see Part 10 of the Introduction).

(2) To quote Grimaldi⁷:

(Improvement in safety) is more certain when managers apply the same rigorous and positive administrative persuasiveness that underlies success in any business function ... outstanding safety performances occur when

management does its job well. A low accident rate, like efficient production, is an implicit consequence of managerial control.

A similar view was expressed over thirty years ago following an enquiry into factory accidents by two Factory Inspectors⁸:

It also produced evidence to confirm that established and generally accepted methods of accident prevention did succeed; and several impressive examples were found of improvements achieved by the energetic and diligent application of principles which had long been advocated, but which had not been put into practice earlier with sufficient thoroughness.

References

- 1 Ferry, T. S., *Modern Accident Investigation and Analysis*, 2nd edition, Wiley, New York, 1988, Chapter 14.
- 2 Howell, D., Health and Safety at Work, Vol. 12, No. 2, February 1990, p. 26.
- 3 Kletz, T. A., *Dispelling Chemical Engineering Myths*, 3rd edition, Taylor & Francis, London and Philadelphia, PA, 1996, Section 33.
- 4 Kletz, T. A., *Process Plants: A Handbook for Inherently Safer Design*, 2nd edition, Taylor & Francis, Philadelphia, PA, 1998, Section 8.3.2.
- 5 Tungsten Carbide Tipped Studs for Anti-Slip Boots, Safety in Mines Research Establishment, Sheffield, UK, 1971.
- 6 Kletz, T. A., *An Engineer's View of Human Error*, 3rd edition, Institution of Chemical Engineers, Rugby, UK, 2001.
- 7 Grimaldi, J. V., *Management and Industrial Safety Achievement*, Information Sheet No 13, International Occupational Health and Safety Information Centre (CIS), Geneva, Switzerland, 1966.
- 8 Employment and Productivity Gazette, October 1968, p. 827.

Appendix: An example of a well-written accident report

Reports such as the following were produced for all the dangerous occurrences, for all the chemical burns and for those other accidents where injuries might easily have been more serious, for example accidents 28, 29 and 32. Handwritten reports were produced for the other accidents. This report deals with accident 10. It is not the original one.

MINOR ACCIDENT REPORT No

Date & time:	17 June 15.00 h.	
Place:	E304 still, ground floor.	
Injured person:	Mr T. Tiffy, instrument artificer, days.	
Injuries:	Chemical burns to face.	
Date of investigation:	18 June	

Investigation team: Mr B. Boss, plant manager Mr T. Trip, process foreman Mr S. Spanner, maintenance foreman Mr W. Watchman, safety representative Mr G. Guardsman, safety officer Mr P. Pump, process operator (witness) Mr T. Tiffy

What happened? At about 14.00 hours on 17 June an operator told Mr Trip that there was a slight leak from a screwed joint on the base of E304 still. After inspecting the leak Mr Trip asked Mr Spanner to repair it and issued a permit-to-work for the job. It stated that the leaking equipment contained corrosive materials (_______) under a hydrostatic pressure of about 4.5 m (7 psi or 0.5 bar) and that gloves and goggles should be worn. The permit was produced and was found to be in order. Mr Spanner accepted the permit and asked Mr Tiffy, an experienced craftsmen, to tighten the joint. He showed him the permit.

The joint is shown in the attached diagram (see Figure 14.2). The leak was coming from the screwed joint between the 1/4 inch (6 mm) nipple and the reducing bush. The liquid was trickling out, not spraying. Mr Tiffy attempted to screw the nipple further onto the bush but while he was doing so the bush broke and a stream of liquid came out. Mr Tiffy was standing to one side, having foreseen the possibility of the bush breaking, and the main stream of liquid passed by him but some spray came in contact with his face. The joint was at chest height. Mr Tiffy was wearing goggles.

Mr Tiffy immediately put his face under a shower which was located about 3 m away. He was assisted by Mr Pump, process operator, who happened to be passing. Mr Pump sent for the ambulance and Mr Tiffy was taken to the Medical Centre but was not detained. There is some discoloration on his face which is expected to last for a few days.

Discussion. The joint which broke was installed about 10 years ago when the plant was built. It is not up to the current standard which states that screwed connections may be used only on narrow bore instrument lines, only after the first isolation valves, and only if the equipment contains non-hazardous materials (that is, does not contain corrosive liquids, toxic liquids or gases or flashing flammable liquids). (See Engineering Dept Standard No -.)

While it is clearly impossible to bring all old equipment up to modern standards the joint which leaked is so far below them that any other similar equipment should be replaced as soon as possible.

Actions. Mr Boss will arrange for one of the process foreman to be released from his normal duties for a day, or longer if necessary, so that he can survey the plant and list any other sub-standard joints. These will be replaced during the shut-down scheduled for September.

ACTION: Mr B. Boss

Mr S. Spanner

The safety officer will ask other plants that handle corrosive or other hazardous materials to carry out similar surveys.

ACTION: Mr G. Guardsman

The Company Safety Adviser will be asked to inform other factories. ACTION: Company Safety Adviser

Completion date. See above. This report should be brought forward on 1 September to confirm that sub-standard joints have been listed and are on the shut-down list and again after the shutdown to confirm that they have been replaced.

ACTION: Works office

Resources required. This depends on the number of sub-standard joints found. A quick look suggests that there could easily be 10–20, perhaps more. If so the cost of replacing them will be about \pounds —-. This will not affect the length of the shutdown.

B. Boss Plant manager

Circulation

Works managerWorks engineerPlant engineerThose present at enquiryEngineering DepartmentCompany safety officerPlant notice boardWorks officeMedical officerPersonnel officer (for file of injured man)Managers of plants with similar hazards

Note added by works manager

There must be many other items of equipment on the works which are below current standards. How far should we go in replacing them? I am writing to the Company Safety Adviser asking him to review this question, with Engineering Department, and prepare a note which will list the types of equipment involved and the extent of the problem and make recommendations.

What would have happened if Mr Pump had not been passing? In some factories operation of a shower sounds an alarm in the control room. Should we adopt this system? What will it cost? Will the safety officer please consider and make recommendations.

I shall also ask the Company Safety Adviser to send a copy of this report, suitably edited, to the Institution of Chemical Engineers Loss Prevention Bulletin, where it can be published anonymously.

B. Bigshot

Chapter 16 Pipe failures

Since piping systems failures are one of the major causes of catastrophes in the oil and chemical industries, the importance of proper installation, maintenance, and operation of process piping systems is essential in preventing major loss of life, property, and income.

B. T. Matusz and D. L. Sadler¹

This chapter discusses a number of pipe failures. The recommendations made for preventing further failures are important in themselves and also show that by looking at a group of related accidents we may be able to draw conclusions which we could not draw from single incidents.

16.1 Why are pipe failures important?

Since Flixborough (Chapter 8) there has been an explosion of papers on the probability of leaks and on the behaviour of the leaking material – how it disperses in the atmosphere, what pressure is developed if it ignites and so on – and expensive experiments have been carried out. In contrast much less attention has been paid to the reasons why leaks occur and to ways of preventing them. It is as if leaks were inevitable. Yet if we could prevent leaks we would not need to worry so much about their behaviour.

Table 16.1, derived from a review of sixty-seven major leaks of flammable gas or vapour², most but not all of which ignited, shows that half were the results of failures of pipes or pipe fittings, over half if we ignore transport accidents. If we want to prevent major leaks, the most effective action we can take is to prevent pipe failures. Other studies have come to similar conclusions. According to Pitblado *et al.* 35% of leaks are due to failures of pipework (excluding valves) and 25% to failures of valves³. The Institution of Chemical Engineers' training module on piping⁴ says that 40% of losses are due to pipework failures and an insurance survey showed that ten out of nineteen major refinery incidents were due to pipework failures⁵.

Origin	Number of incidents	Notes
Transport container	10	Includes 1 zeppelin
Pipeline (inc. valve, flange,	34	Includes 1 sight-glass
glass bellows, sight-glass, etc.)		and 2 hoses
Pump	2	
Vessel	5	Includes 1 internal explosion, 1 foam- over and 1 case of over-heating
Relief valve or vent	8	C C
Drain valve	4	
Maintenance error	2	
Unknown	2	
Total	67	

Table 16.1 Origin of major leaks of flammable gases and vapours

There is not sufficient detail in reference 1 to analyse the reasons for the thirty-four pipe failures so instead I have analysed about fifty pipe failures (or near-failures) on which I have seen reports, most of them unpublished. Many of the failures did not result in fires or explosions as the leaks failed to ignite, the contents were non-flammable or the leak was prevented at the last minute.

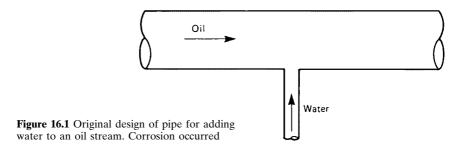
The incidents are summarised below.

16.2 Some pipe failures that could have been prevented by better design

In some cases the piping designer was not provided with the information needed for adequate design.

(A1) Water was added to an oil stream using a simple T-junction (Figure 16.1). The water did not mix with the oil and extensive corrosion occurred downstream of the junction. There was a major fire.

The corrosion would not have occurred if the water pressure had been higher, so that the water hit the opposite wall of the pipe, or if the water had been added to the centre of the oil line as shown in Figure 16.2.



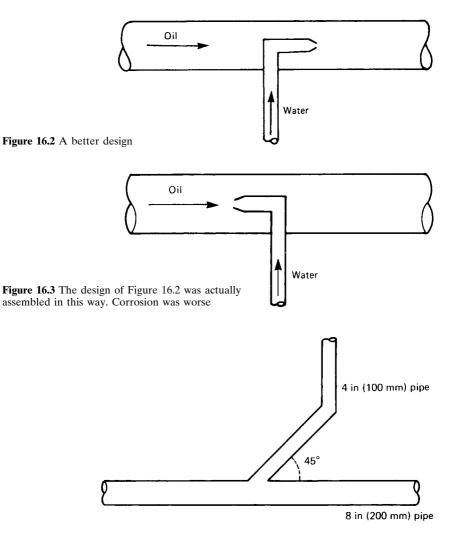


Figure 16.4 A poorly designed joint which failed, causing a major leak

(A2) A device to achieve this was designed for another plant. It was assembled as shown in Figure 16.3. Corrosion was worse! Once the device was assembled it was impossible to tell if it had been assembled correctly. It should have been designed so that there was a tell-tale sign on it or, better still, so that it could not be assembled incorrectly.

(A3) A 4-inch (100 mm) branch was fitted onto an 8-inch (200 mm) pipe at an angle of 45° (Figure 16.4). The line failed and 30 tonnes of hot, flammable hydrocarbon were released; fortunately it did not ignite¹.

Failure was the result of vibration and fatigue, enhanced by the poor detailed design of the joint, the different wall thicknesses of the two pipes and the oval shape of the hole. In addition the smaller line should have been better supported and when vibration occurred, the reason for it should have been investigated.

(A4) A valve was opened in error and cryogenic liquid came into contact with a mild steel pipe which disintegrated.

We would never tolerate a situation in which operation of a valve at the wrong time could result in equipment being overpressured. We would install a relief valve. Similarly, we should not allow equipment to be overcooled by operation of a valve at the wrong time. The designer should have specified a grade of steel suitable for low temperature or installed an interlock to prevent the valve being opened if the temperature is low.

This incident illustrates the very different attitudes adopted towards pressure and temperature. Too little or too much of either may be hazardous and, if so, it is equally important to prevent either condition occurring⁶.

(A5) Some wet hydrocarbon gases had been blown down for a prolonged period. An ice-hydrate plug blocked an 18-inch (0.46 m) blowdown line. It was cleared by external steaming. When the plug became loose the pressure above it caused it to move with such force that the line fractured at a T-junction.

The process designers did not foresee that wet gases might have to be blown down for so long. It was unlikely to occur very often. Nevertheless the incident would not have occurred if the design team had foreseen that prolonged blowdown might occur and had tried to prevent choking, for example by steam heating. In addition, operating teams should know design limitations.

(A6) A stainless steel line intended for use with hydrogen at 360°C was fitted with a branch leading to a relief valve. There would normally be no flow through the branch and it was calculated that 1 m along it the temperature would have fallen below 100°C and that mild steel could be used. However, the line failed by hydrogen attack. Possibly the method used for calculating the temperature in the line did not allow for the shielding effect of surrounding pipes.

(A7) A bellows was found to be distorted. It had been designed for normal operation but the piping designer had not been told that it would be hotter when it was steamed out before a shutdown.

(A8) A line carrying heat transfer oil failed by fatigue as the result of repeated expansion and contraction as the temperature varied. The oil fell onto some cables and attacked them and a short circuit ignited the oil. There should have been more expansion bends in the line. (In addition, flanges on oil lines should be located so that any drips do not fall on cables.)

(A9) Water froze in an LPG drain line and fractured a screwed joint. Screwed joints are not suitable for process materials except for small bore lines after the first isolation valve (see Chapter 15, Accident 10). Flanged or welded joints should be specified.

(A10) A valve in a 10-inch (250 mm) liquefied butane line was located in a pit which was full of rainwater contaminated by sulphuric acid from a leaking underground line nearby. The bolts holding down the valve bonnet corroded and the bonnet flew off. A massive leak of butane exploded, killing seven people and causing extensive damage.

At first there was only a small leak from the valve. It was decided to empty the line by washing it out with water at a gauge pressure of 110 psi (7 bar), more than the usual operating pressure (50 psi or 3.3 bar). The line was designed to withstand this pressure but in its corroded state it could not do so⁷.

Although it was not good practice to install a valve in a pit that was liable to be flooded it was also not good practice for the operating team to tolerate the flooding or to try to sweep out a corroded line using water at a higher pressure than the pressure normally used.

(A11) A beryllium/copper circlip was used to secure the joints in an articulated arm carrying ammonia. The joint blew wide open. Stainless steel should have been specified. Afterwards it was decided to stock only stainless steel circlips so that errors cannot occur.

(A12) The feed line to an ammonia plant failed suddenly as the result of hydrogen attack. The grade of steel used was considered suitable for the duty at the time the plant was built (about 1970) but since then the Nelson curves, which define the conditions under which hydrogen attack will occur, have been revised⁸. This is the only pipe failure I know of which occurred as a result of an error in a code.

(A13) On a methanol plant, the joint between a 6-inch (150 mm) synthesis gas pipe and a flange failed and the escaping gas exploded. No one was hurt but damage was extensive. The report said that weld-neck flanges should be used for cyclic operations as they have ten times the fatigue life of the joint actually used, a combination of lap-joint and stubend⁹.

16.3 Some pipe failures that could have been prevented by better inspection during or after construction

(B1) A temporary support across an expansion loop was left in position. Fortunately it was spotted as the plant was warming up.

(B2) The exit pipe from a high pressure converter was made from mild steel instead of 0.5% Mo. The pipe failed by hydrogen attack, a leak occurred at a bend and the reaction force pushed the converter over.

This was the most spectacular of many incidents that have occurred because the wrong material of construction was used. Following such incidents, during the 1970s and 1980s many companies introduced positive materials identification programmes: whenever the use of the correct material was critical this was indicated on the drawings and all incoming steelwork (pipes, flanges, welding rods as well as fabricated items) was checked before installation. Every piece of pipe, flange etc was checked, not just a sample^{10,11}. During the 1990s some companies abandoned the

procedures when their suppliers obtained quality approval. Some of the incidents described here were the result of slipshod procedures but others occurred because suppliers did not understand why specific grades were required. Good quality control may not prevent the latter.

Reduction in the number of grades of steel used will reduce the chances of error. It is false economy to specify a cheaper grade for a limited number of applications if it increases the chance of error, during maintenance as well as construction (see item A11).

Six pipes in an ammonia plant were found to be cracked. The correct grade of steel had been used but it had received the wrong heat treatment¹².

(B3) A construction worker cut a hole in a pipeline at the wrong place. Discovering his error, he welded on a patch but said nothing. The line was radiographed but this weld was omitted as the radiographer did not know it was there. The line was then insulated.

The weld was sub-standard, leaked and several men were gassed by phosgene, one seriously.

It is easy to talk of criminal negligence but did the man understand the importance of good welding, realise the nature of the materials that would be in the pipeline or what might happen to other people if his work was sub-standard? Unfortunately, many construction engineers do not believe it is practicable to try to explain these things to construction workers.

(B4) Underground propane and oxygen lines leaked and an explosion occurred underground. The report said, 'During the construction of the pipework, doubts were expressed by the works management as to the quality of the workmanship and the qualifications of those workers employed'.

Why did they not do more than just express doubts to each other?

It is not good practice to run pipes underground in a factory as the ground is often contaminated by chemicals which cause corrosion (although that did not occur in this case). If pipes, however, are run underground they should be wrapped, surrounded by clean sand or gravel and cathodically protected. When an unprotected line leaked, 140 tonnes of product were lost over a period of four days through a hole only $\frac{1}{2}$ to $\frac{1}{4}$ inch (3–6 mm) diameter. As the leak occurred over a public holiday the records office did not pick up the discrepancy between the quantities despatched and received.

A leak in an underground line contributed to incident A10.

(B5) A portable hand-held compressed air grinder, in use on a new pipeline, was left resting on a liquefied petroleum gas line. The grinder was not switched off when the air compressor was shut down. When the air compressor was started up some of the line was ground away.

(B6) Several hangers failed and a new pipe sagged, over a length of 14 m. When the pipe was installed, it did not have the required slope, so the contractors cut some of the hangers and welded them together again. One of the welds failed. Other hangers failed as a result of incorrect assembly and lack of lubrication.




Figure 16.5 (a) and (b) Two pipes of slightly different diameter were welded together

After a 22-inch (0.56 m) low pressure steam main developed a crack it was found that the spring on one support was fully compressed, that a support shown on the drawing was not fitted, that another support was fitted but not attached to the pipe and that the nuts on another support were slack.

(B7) Two lengths of 8-inch (200 mm) pipe which had to be welded together were not exactly the same diameter so the welder joined them with a step between them over part of the circumference (Figure 16.5(a) and (b)). The pipe was then insulated. The botched job was not discovered until ten years later when the insulation was removed for inspection of the welds.

(B8) A bellows blew apart a few hours after installation. The split rings which supported the convolutions and equalised expansion were slack, with gaps of up to 1/2 inch (13 mm) between the butts of the half rings. The plant was not inspected before commissioning.

On another occasion a bellows was damaged before delivery and this was not noticed by the construction team.

Other bellows have failed because they were installed between two pipes which were not exactly in line and the bellows were allowed to take up the misalignment. If fixed piping does not meet exactly it can be pushed until it does. If bellows are used the piping must be made with more, not

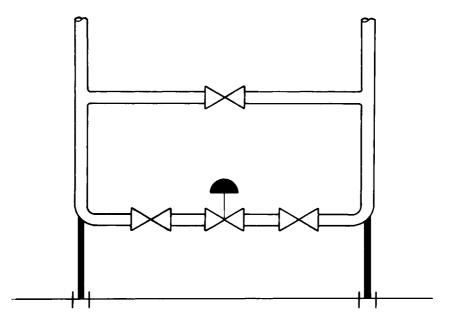


Figure 16.6 The supports were bolted to the concrete bases and welded to the pipes. When the pipe moved, a piece was torn out

less, accuracy. Bellows should not be used to compensate for misalignment, unless specially designed for that purpose.

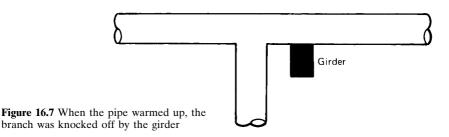
A near failure of a bellows was described in item A7. The most famous bellows failure of all time – Flixborough – was described in Chapter 8 where I suggested that when hazardous materials are being handled designers should avoid the use of bellows and use expansion loops instead. What you don't install, cannot be badly installed.

(B9) The supports shown in Figure 16.6 were bolted to the concrete bases and welded to the pipes. When the control valve closed suddenly, the shock caused the pipe to move suddenly and a piece was torn out of one of the bends. The escaping liquid caught fire and damage was extensive¹³.

It is unlikely that the designer asked for such rigid fixing of the pipe. The details were probably left to the construction team.

(B10) A 10-inch (250 mm) pipe was fitted with a $\frac{3}{4}$ inch (20 mm) branch. The main pipe rested on a girder and there was a gap of 5 inches (125 mm) between the branch and the girder (Figure 16.7). When the pipe was brought into use its temperature rose to 300°C. The branch came into contact with the girder and was knocked off. Calculation showed that the pipe, which was 120 feet (36 m) long, had moved 6 inches (150 mm).

Again, it is unlikely that the designer specified precisely how the branch was to be positioned in relation to the girder and that he left this detail to be decided on site. The construction workers would not have known the operating temperature of the pipe or how much it would expand.



(B11) An old pipe was re-used. Its condition was not checked and it failed as a result of corrosion/erosion which had occurred on the old duty.

On another occasion an old pipe that was re-used had used up much of its creep life and failed in service though a new pipe would not have failed. A stream of high pressure gas produced a flame 30 m long. The pipe that failed had been used for 12 years at 500°C but creep cannot be detected until a pipe is close to bursting.

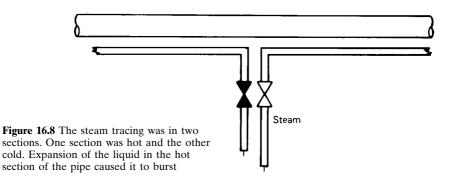
(B12) A pipe was laid on the ground and corroded. The designer probably left the choice of support to the construction team.

(B13) Several pipes were inadequately supported, vibrated and failed by fatigue. Supports for small bore pipes are often not specified by designers but decided on site. It is often difficult to know whether or not a pipe will vibrate until the plant is on line and perhaps therefore the most effective way of preventing these incidents is for the operating team to take action when pipes are vibrating. Unfortunately they are often too busy during start-up and then the pipes become part of the scene and are not noticed.

(B14) A line carrying a material of 40°C melting point was kept hot by steam tracing. One section of tracing was isolated and the line set solid. Expansion of liquid in the rest of the line caused it to burst (Figure 16.8).

The detail of the steam tracing was probably not specified by the designer but left to the construction team. It should not have been possible to isolate the heating on a part of the line.

(B15) A level controller fractured at a weld, producing a massive release of oil, hydrogen and hydrogen sulphide. The report said that the failure



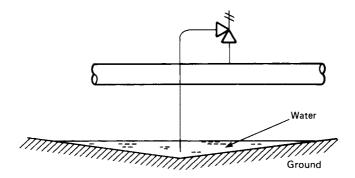


Figure 16.9 The end of the relief valve tail pipe was so close to the ground that it was below the surface of a puddle and was blocked when the puddle froze

was due to poor workmanship and 'emphasises the need for clear instructions on all drawings and adequate inspection during manufacture'.

(B16) A 1-inch (25 mm) screwed nipple blew out of a line carrying heavy oil at 350°C. Most of the plant was covered by an oil mist 30 m deep. Fortunately it did not ignite.

The nipple had been installed twenty years earlier, during construction, for pressure testing and was not shown on any drawing. If its existence had been known it would have been replaced by a welded plug.

(B17) A line carrying liquefied gas was protected by a small relief valve which discharged onto the ground. The ground was not level and after heavy rain the end of the tailpipe was below the surface of a puddle (Figure 16.9). The water froze and the line was overpressured. It did not rupture but an instrument was damaged.

(B18) Sometimes it is necessary to reinforce the wall of a pipe, where there are additional stresses from a branch or a support, by welding on a plate. There is usually a small gap, up to 1/16 inch (1.6 mm), between the plate and the wall of the pipe. This space should be vented, by a 1/4 inch (6 mm) hole or a gap in the welding, or a pressure may develop when the pipe gets hot. The rise in pressure will be greater if any water is trapped in the space and turns to steam.

A steam pipe designed to operate at a gauge pressure of 200 psi (14 bar) collapsed because a reinforcing pad was not vented. A blowdown main collapsed for the same reason, fortunately during heat treatment.

(B19) Many pipes have failed because water collected in dead-ends and froze, or corrosive materials dissolved in the water and corroded the pipe. Many oil streams contain traces of water. A 3-m branch on a natural gas pipeline was corroded in this way; the escaping gas ignited and three men were killed¹⁴.

Dead-ends are often the result of modifications but they are sometimes installed in new plants to make extension easier. Dead-ends should point upwards, not downwards, so that water cannot collect in them. If the

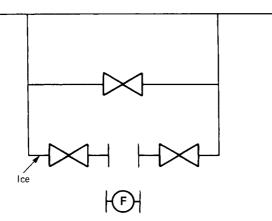


Figure 16.10 When the flowmeter was removed it formed a dead-end in which water collected

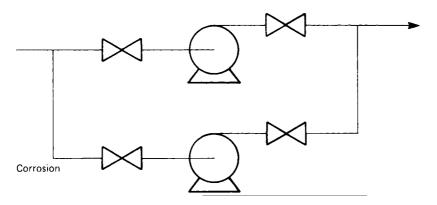


Figure 16.11 The lower pump was rarely used. Water collected and corrosion occurred

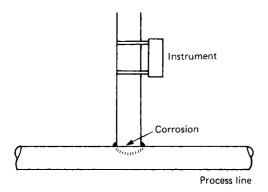


Figure 16.12 Water collected in a piece of pipe, used as an instrument support, and corrosion occurred

liquid in the pipe is denser than water then dead-ends should point downwards.

Dead-ends may be formed by removal of unused equipment (Figure 16.10) or simply by not using equipment. One of the two pumps shown in Figure 16.11 was rarely used. It was at a slightly lower height than the other pump so that water collected in the branch which corroded right through. Prevention of incidents such as these lies more in the hands of the operating team than the constructors.

A piece of pipe was welded onto a liquefied petroleum gas line to support an instrument (Figure 16.12). Water collected in the support and corroded the LPG line. Gas was seen blowing out of the support!

(B20) A leak occurred on a T-piece on a high pressure boiler feed water main four years after start-up. The construction team had found that insufficient forged T-pieces were available and had therefore made three by welding together short lengths of pipe. If they had told the operating team that they had done this then the sub-standard Tpieces could have been scheduled for replacement at the first opportunity. Keeping quiet about the bodging compounded the original error.

(B21) As this section has been a catalogue of construction failures, and of failure to spot the failures, let us end it with a success story. An alert welding inspector was looking through the radiographs of some pipework intended for use with refrigerated ammonia. He noticed that a series of radiographs said to have been taken from different butt welds were in fact actually taken on the same weld. The inspector had been engaged by the client, not the contractor¹⁵.

16.4 Some pipe failures that could have been prevented by better operations

Some such failures have already been mentioned. See items A10, B13 and B19. Here are a few more.

(C1) A crane was used to move a line full of highly flammable liquid so that a joint could be made. A branch on the line was knocked off and a leak occurred.

(C2) After completing a lift a crane had to be moved about 100 m along a road for its next job. The driver decided not to bother lowering the job and he hit and damaged an overhead pipeline.

If cranes frequently travel along a roadway, any pipes that cross can be protected by 'goalposts', girders across the road a few metres either side of the pipes.

(C3) An unforeseen decomposition occurred in a reactor, the temperature in the exit pipe rose rapidly and the pipe ruptured.

(C4) A little-used line was left full of water during the winter and was split by frost.

16.5 An unusual pipe failure

The report on a flood that occurred in London's Victoria and Albert Museum²² gives a better insight into the underlying causes than many reports. Incidents in other industries are often instructive because, not being involved, we see things more clearly.

A clamp joining a temporary water pipe to the building pipe came undone, flooding a basement and causing £250 000 damage to the contents. The contractor had used a type of clamp that was intended for repairing cracked or corroded pipes but not for joining two pipes. In addition, the clamp was designed for pipes of 115–124 mm diameter but the building pipe was 130 mm diameter. Gross carelessness on the part of the contractor? But read on. The clamp they used was immediately available. The type recommended by the manufacturers for joining two pipes was on 4 months delivery, even longer for the non-standard size required (130 mm pipe is no longer standard). What was the contractor expected to do? We are left wondering what is custom and practice in the industry, and how many similar jobs had been bodged in the past. Similarly, the survey of flameproof electrical equipment described in Section 4.3 showed that many bolts were missing and that the special bolts and screwdrivers required were not in stock.

After assembling the pipe the contractors turned on the water and watched it for $1\frac{1}{2}$ hours before going home. However, during the night the water pressure rose by a third and the clamp came adrift. Apparently no one was aware that the pressure rose when demand fell, another example of an accident caused by ignorance of well-known knowledge – or failure to apply it.

A superintending officer (appointed by the government department responsible for the building, the Property Services Agency (PSA)), and a resident engineer were on site at the time the joint was made but according to the report they would not have been expected to examine individual joints in detail and it is doubtful if they would have spotted anything wrong if they had examined the joint.

Basements are always liable to be flooded so it does not seem very wise to store valuable antiques there. However the Museum may have had little choice. If basements must be used, the report recommends water level alarms and water-tight doors.

There seems to have been little systematic consideration of the hazards and one of the recommendations made in the report is that there should be a formal risk assessment during design. It also states that temporary work should be given better scrutiny during design and better supervision and testing during construction.

No single person can be blamed for the incident. Everybody did the job they were expected to do, with the constraints imposed by availability of materials, but it was nobody's job to ask if the existing set-up was adequate, to audit the management system, or to introduce a systematic procedure such as Hazop for identifying hazards and operating problems. It is not clear whether the museum, the PSA or the consulting engineers were in overall control. See Section 3 of the Introduction.

16.6 Conclusions

Some recommendations that arise out of a single incident or a few incidents have already been made. In this section we try to draw some conclusions from the incidents as a whole.

The classification of some of the incidents may be disputed but the general conclusion seems inescapable: The most effective action we can take to prevent pipe failures is to:

- Specify designs in detail.
- Inspect thoroughly during and after construction to make sure that the design has been followed and that good engineering practice has been followed if the design has not been specified in detail but left to the discretion of the construction team. Much more thorough inspection is needed than has been customary in the past.
- Perhaps try to explain to construction workers why it is important to follow the design in detail and to construct details not specified in the design in accordance with good engineering practice.

In the UK the Health and Safety Executive (HSE) have made regulations for the inspection and certification of pressure systems¹⁶ but they emphasise ongoing inspection throughout the life of the plant. Important as this is, the incidents described above suggest that inspection during and after construction will be much more effective in preventing failure.

On cross-country pipelines the HSE require a quantitative assessment of the risk and they have described the methods they use^{17,18}.

Who should carry out inspections during and after construction? Construction teams usually employ their own inspectors but they often are (or used to be) fairly junior people who do not carry much weight and often do not know what to look for. If radiographs are specified they see that they are done but they may not have the knowledge to detect the departures from good engineering practice that are listed below. I suggest that inspections are carried out by:

- A member of the design team he will notice departures from the design intention and
- a member of the start-up team he will have a greater incentive than anyone as he will suffer from the results of the construction defects.

The following is a list of some of the things that should be looked for during these inspections. The numbers refer to the descriptions of the incidents.

During construction

- Equipment has been made of the grade of steel specified and has received the specified heat treatment (A11, B2).
- Old pipe is not re-used without checking that it is suitable for the new duty (B11).
- Pipes are not laid underground (B4).
- Workmanship is of the quality specified and tests are carried out as specified (B3, B4, B15).
- Purchased equipment is undamaged (B8).

After construction and before start-up

- Pipes are not secured too rigidly (B9).
- Pipes are free to expand and will not foul supports or other fixtures when they expand (A8, B10).
- Flanges on liquid lines are not located above cables (A8).
- Supports are correctly installed and assembled and springs are not fully compressed or extended (B6).
- There are no obviously sub-standard joints (A3).
- Pipes are not touching the ground (B12).
- Temporary supports have been removed (B1).
- Temporary branches, nipples and plugs have been removed and replaced by properly designed welded plugs (B16).
- Screwed joints have not been used (A9).
- Trace heating cannot be isolated on part of a line without isolating the whole (B14).
- Equipment has not been assembled wrongly. First identify any equipment which can be assembled wrongly (A2).
- Pipes do not pass through pits or depressions which can fill with water (A10).
- Relief valve tailpipes or drain lines are not so close to the ground that they may be blocked by ice or dirt (B17).
- Lines which contain water can be drained when not in use (C4).
- The slope of lines is correct, for example, blowdown lines should slope towards the blowdown drum (B6).
- There is no bodging (B6, B7, B20).
- Reinforcement pads are vented (B18).
- There are no dead-ends in which water or corrosive materials can collect (B19). Note that dead-ends include little-used branches as well as blanked branches.
- There are no water traps in which water can collect (B19).
- Bellows are not distorted and any support rings are not loose (B8).

After start-up

• Pipes are not vibrating (B13).

Note that the incidents do not suggest that there is anything wrong with the piping codes. (Item A12 described a rare incident due to an error in

a code.) We do not need stronger, thicker pipes. The failures occurred because the codes were not followed or because the plant was not constructed in accordance with good engineering practice. This is a rather elusive quality that is not usually written down. An attempt to list a few of the factors that contribute towards it has been made above. The list is not intended to be complete. It merely summarises the points that come out of the incidents described. It is intended as a starting point to which readers can add their own experiences. The construction inspector has to look out for things that no one has ever dreamt of specifically prohibiting.

As already stated, other writers agree that pipework is the site of most leaks. When it comes to the causes of the leaks another review is broadly in agreement with my conclusions but attaches more importance to operating errors¹⁹.

Hurst and co-workers²⁰ have analysed pipe failures under three headings: the direct (or immediate) cause, such as pressure or vibration; the underlying cause, such as poor construction or maintenance; and the mechanism which might have prevented the failure, such as hazard studies, checks or human factors reviews. In contrast to the conclusions of this chapter they conclude that construction was the underlying cause in only about 10% of the failures and that the most important underlying causes were maintenance (nearly 40%) and design (27%). They recommend more human factor reviews and hazard analyses of maintenance and process tasks and equipment designs and routine inspections but make no special mention of inspection after construction. Details of the pipe failures are not given so readers cannot see if they agree with the allocations.

The objective of Hurst's work is to see if it is possible to multiply the published failure rates of pipes (and vessels) by a factor which measures the competence of the management²¹.

Finally, if we can reduce the quantity of hazardous material in the plant, or use a safer material instead, as discussed in Chapters 8 and 9, we need worry less about pipe failures.

References

This chapter is based on a paper which was published in *Plant/Operations Progress*, Vol. 3, No. 1, Jan. 1984, p. 19, and thanks are due to the American Institute of Chemical Engineers for permission to quote from it.

- 1 Matusz, B. T. and Sadler, D. L., 'A comprehensive program for preventing cyclohexane oxidation process piping failures', *Proceedings of the American Institute of Chemical Engineers Loss Prevention Symposium*, Houston, Texas, March 1993.
- 2 Davenport, J.A., Chemical Engineering Progress, Vol. 73, No. 9, Sept. 1977, p. 54.
- 3 Pitblado, R. M., Williams, J. C. and Salter, D. H., *Plant/Operations Progress*, Vol. 9, No. 3, July 1990, p. 169.
- 4 Safer Piping, Interactive Training Package No 12, Institution of Chemical Engineers, Rugby, UK, undated.

- 5 Loss Prevention Bulletin, No. 99, June 1991, p. 1.
- 6 Kletz, T. A., *Dispelling Chemical Engineering Myths*, Taylor & Francis, Philadelphia, PA, 1996, Section 2.
- 7 Vervalin, C. H., *Fire Protection Handbook for Hydrocarbon Processing Plants*, Vol. 1, 3rd edition, 1985, p. 122.
- 8 Prescott, G. R., Braun, C.F., Blommoert, P. and Grisolia, L., *Plant/Operations Progress*, Vol. 5, No. 3, July 1986, p. 155.
- 9 Lloyd, W. D., Plant/Operations Progress, Vol. 2, No. 2, April 1983, p. 120.
- 10 Vincent, G. C. and Gent, C. W., Ammonia Plant Safety, Vol. 20, 1978, p. 22.
- 11 Dunmore, O. J. and Duff, J. C., Materials Performance, July 1974, p. 26.
- 12 Lawrence, G. M., Plant/Operations Progress, Vol. 5, No. 3, July 1986, p. 175.
- 13 Geisler, V. G., Loss Prevention, Vol. 12, 1979, p. 9.
- 14 Safety Recommendations Nos P-75-14 & 15, US National Transportation Safety Board, Washington, DC, 14 November 1975.
- 15 Health and Safety Executive, *Manufacturing and Service Industries 1982*, Her Majesty's Stationery Office, London, 1983, p. 15.
- 16 Health and Safety Executive, Pressure Systems and Transportable Gas Containers Regulations 1989, Her Majesty's Stationery Office, London, 1989. See also Safety of Pressure Systems: Approved Code of Practice, 1990 and A Guide to the Pipelines Safety Regulations, 1996.
- 17 Jones, D. A. and Gye, T., 'Pipelines protection How protective measures can influence a risk assessment of pipelines', *Pipelines Protection Conference*, Cannes, France, 1991.
- 18 Carter, D. A., *Journal of Loss Prevention in the Process Industries*, Vol. 4, No. 1, Jan. 1991, p. 68.
- 19 Blything, K. W. and Parry, S. T., *Pipework Failures A Review of Historical Incidents*, Report No SRD R441, UK Atomic Energy Authority, Warrington, UK, 1988.
- 20 Geyer, T. A. W., Bellamy, L.J., Astley, J.P. and Hurst, N.W., *Chemical Engineering Progress*, Vol. 86, No. 11, Nov. 1990, p. 66.
- 21 Hurst N. W., Bellamy, L. J. and Wright, M. S., 'Research models of safety management of onshore major hazards and their possible application to offshore safety' in *Major Hazards Onshore and Offshore*, Symposium Series No. 130, Institution of Chemical Engineers, Rugby, UK, 1992, p. 129.
- 22 Bartlett, J. V. (Chairman), *The Accidental Flooding at the Victoria and Albert Museum* on 21/22 March 1986, Property Services Agency, London, July 1986.

Chapter 17 Piper Alpha

Brian Appleton

Behold, how great a matter a little fire kindles.

Epistle of St James, 3:5

The destruction of the Piper Alpha offshore oil platform in 1988 had a similar effect on the UK offshore oil and gas industry as Flixborough had on the chemical industry in the UK in the late 1970s. The destruction of the platform by an explosion and the subsequent massive oil and gas fire and the death of 167 men showed that the potential hazards of the offshore industry were greater than had been generally believed by the public and perhaps by the industry itself. The government set up a public inquiry and its findings and recommendations¹ led to a radical change in the approach to offshore hazards demanded of managements and of the regulatory authorities.

Piper Alpha was a production platform located in the North Sea about 180 km north-east of Aberdeen. The platform had facilities to drill wells to the producing reservoir and extract, separate and process the reservoir fluids, a mixture of oil, gas and water. Gas and water were separated from the oil in production separators. Gas condensate liquid, almost entirely propane, was separated from the gas by cooling and was then reinjected back into the oil to be transported to shore by pipeline. Gas was also exported to shore via a gas gathering platform 55 km from Piper. Piper Alpha not only exported its own production to shore but was also linked to two other platforms, Tartan, 20 km, and Claymore, 35 km away, by gas pipelines, and the oil production from both these platforms was linked into the Piper oil export line to shore.

The disaster originated at 20.00 hours on 6 July 1988 with the explosion of a low lying cloud of condensate. That caused extensive damage and led to an immediate large crude oil fire, the smoke from which made access to any of the platform's lifeboats impossible from the outset. About 20 minutes later there was a second explosion which caused a massive intensification of the fire. It was due to the rupture of the riser on the gas pipeline from the Tartan platform. The fire was further intensified by



Figure 17.1 The fire on Piper Alpha during its early stages, before the rupture of the risers. (Copyright: Robert Gibson)

successive ruptures some 30 minutes and 60 minutes later of risers on the other two gas pipelines, to the gas gathering and the Claymore platforms. Apart from the drilling rig end structure, the Piper platform was totally destroyed within a few hours, its equipment and accommodation falling into the sea which was about 150 m deep (Figure 17.1).

The main loss of life took place in the accommodation block. Most of the men onboard were off duty or in bed and many of those working the night shift made their way there immediately after the initial explosion. The normal method of transport to and from the platforms was by helicopter and with the lifeboats inaccessible the crew expected to be rescued by helicopter. However no helicopter could land in the face of the oil smoke and massive flames and most of those who died did so from carbon monoxide poisoning due to smoke saturating the accommodation building. Some men did escape by jumping from the platform into the sea, which luckily was calm that evening, and they were picked up by fast rescue craft launched from ships in the vicinity.

The exhaustive public inquiry not only brought out the detailed events of the disaster but also examined the background to some of the deficiencies that occurred on the fatal evening. This chapter sets out six major factors which contributed to the accident and high loss of life and develops from these some fundamental lessons about managing safety in a large-scale process industry.

17.1 The initial explosion

The leak of condensate which ignited to cause the initial explosion originated in the process night shift's response to the tripping out of the pump which reinjected condensate into the export oil line. After trying in vain to restart the tripped pump the operators decided to commission the installed spare pump. They knew that a permit-to-work (PTW) for that pump had been issued earlier in the day with the intention of carrying out a major overhaul lasting about two weeks. They were also aware that, while the pump motor had been electrically isolated, its suction and delivery valves closed and the pump drained down, none of the equipment had been opened up and the lines around the pump had not been slip-plated off. Accordingly it would be simple and quick to reconnect the power supply and restart the pump.

However, they were not aware, but should have been, that a second maintenance job had been started on that spare pump during the day. A relief valve on its delivery pipe had been taken off in order to check its set pressure. The work had not been completed by 18.00 hours, the end of the day shift, and refitting the relief valve had been left over for the following day. When the night shift opened up the pump's suction valve in preparation for starting-up, condensate leaked from the site of the removed relief valve. A blank flange assembly at the site of the relief valve was not leak tight. It was that leak which ignited and exploded (Figure 17.2).

The lack of awareness of the removal of the relief valve resulted from failures in the communication of information at shift handover at 1800 hours and in the operation of the PTW system in relation to its removal. Three handovers, those between lead process operators, the condensate area operators, and the maintenance lead operators should have, but did not, include communication of the fact that the relief valve had been removed and had not yet been replaced. However, what is passed on at a shift change cannot be defined exactly and has to be left to the judgement of those involved. That is one reason why throughout the process industry a PTW system is employed. Such a system is a formal, documented method used to control and pass information about maintenance work. It ensures that process equipment is properly isolated and vented before it is opened up, that isolation is maintained throughout the duration of the work, that the correct safety measures are used by maintenance personnel, and that the reinstated equipment is checked before it is returned to service.

On Piper Alpha there were deficiencies in the operation of the PTW system with regard to the relief valve work. The work was carried out by a contract maintenance organisation whose supervisor did not inspect the job site before suspending the permit overnight. He did not discuss the non-completion of the work with the process supervisor but signed off the permit and left it on the control room desk. The condensate injection pump suction and delivery valves were not secured against inadvertent

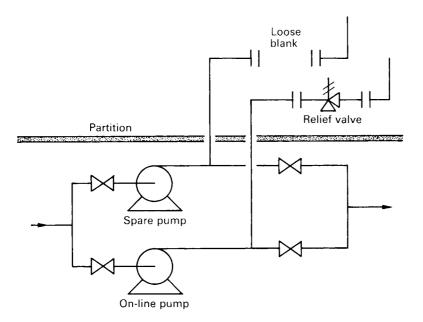


Figure 17.2 Piper Alpha: the on-line pump broke down so the other pump, which was shut down for overhaul and for testing of the relief valve, was brought on line. The operators did not know that the relief valve had already been removed and the open end loosely blanked

opening by locks. The permits for the major overhaul and the relief valve work were not cross-referenced one to the other. However, these were not isolated incidents of failures in the PTW system. The operator's written PTW procedure did not mention the need to cross-reference permits where one piece of work may affect another. It made no reference to methods of isolation or locking-off valves to prevent inadvertent recommissioning. It was essential that operating staff work exactly to the written procedure but that did not take place on Piper Alpha. Numerous errors were regularly made in the way permits were completed. Multiple jobs were undertaken on a single permit. It was common practice for maintenance supervisors to leave permits on the control room desk without discussion as to the state of the work with process staff. Process supervisors frequently signed off permits before having the state of the equipment checked out.

It is essential that staff who are required to operate a PTW system are thoroughly trained in all its aspects. That was not the case on Piper. Neither the operator's own staff nor contractors' supervisors were provided with formal and regular training to ensure they operated the system as laid down. All training was 'on the job', that is learning from other supervisors. That has a part to play but as the sole method, it suffers from the crucial weakness of perpetuating or accumulating errors. The leak of condensate that led to the explosion that initiated the disaster would not have occured if there had been a better PTW system; the deficiencies were due, in part, to a lack of training in the operation of that critical safety system.

17.2 The oil fire

The overpressure from the explosion in the condensate area blew down the fire wall separating it from the section of plant containing equipment to extract crude oil. Containment was breached and there was an immediate and large oil fire. It was that fire and the resultant engulfing of the platform in thick smoke which so hampered attempts to escape.

Evidently, in the design stage of the platform, it had been judged that a fire could occur due to a loss of containment in the condensate section. The probability of that happening was sufficiently likely that fire walls were installed between the various sections of the unit. It is difficult to imagine that, in the light of that assessment, an explosion in the condensate area was any less likely. Nevertheless, Piper Alpha had no explosion walls either side of the condensate area. However, the more crucial deficiency was that, at the design stage, there had not been a systematic and, where necessary, quantified assessment of the major hazards which could occur on the platform. No hazard and operability review had been made of the design.

The oil fire was larger and persisted for longer than the inventory of crude oil on Piper would sustain. This was due to oil leaking back into the fire from the common oil export line, either because the automatic isolation valve had been damaged by the explosion or the oil line had been fractured. Pressure was maintained in the common export oil line because the two platforms which shared it did not decide to begin shutting down production until about one hour after the explosion on Piper. Those delayed decisions were in part due to the lack of any communication from Piper itself, all its radio facilities having been destroyed by the explosion. Additionally there had been no practising of the type of response which should be undertaken in the event of an emergency involving fire or explosion on one of the three linked platforms, another example of deficiency in providing adequate safety training.

17.3 The gas fire

The gas pipelines connecting Piper Alpha to the neighbouring platforms came into Piper itself in the area of the major oil fire. The pipelines operated at pressures up to 120 bar (1750 psi) were 20 to 56 km long and between 400–460 mm diameter. As such they contained a massive inventory of gas which could not be blown down quickly. The pipeline terminals on

Piper were weakened by the oil fire and successively ruptured, engulfing the platform in a ball of fire and making escape for those on board if not impossible extremely hazardous.

The hazard presented by the gas inventory was well understood by the operating management. It had been highlighted just 12 months earlier in a report which considered the possible types of fires which could occur on Piper and their consequences. Nevertheless, no specific provision was made to protect the pipeline end terminals where they joined the platform against being weakened and failing and allowing the pipeline contents to escalate an on-board fire. Either fireproofing or dedicated water sprays could have been used, although each presented operational problems. Either might have delayed the pipeline failures on the night of the disaster and thus provided more time for the crew to effect their escape.

In this example the deficiency was one of satisfactory assessment of the probability of a known major hazard and its consequences and taking whatever precautions were available and justified, if not to avoid it, to at least mitigate its impact.

17.4 Fire-fighting

It is inescapable that any offshore platform has to tackle an emergency with the facilities installed in the platform itself and with the on-board crew. In contrast to an onshore process plant, local emergency services cannot be called in to help. A well-trained, powerfully equipped and ably led fire service cannot be on site in just a few minutes. Some offshore platforms, and Piper was one, do have stand-by fire-fighting ships that can pump water onto the unit but this has little effect.

The primary fire-fighting equipment on Piper was a water deluge system which sprayed a defined quantity of water over all areas which had hydrocarbon-containing equipment. It was fed from electrically driven water pumps which unfortunately were put out of action when the initial explosion destroyed the main power supply. The risk of power failure had been foreseen in the platform design and back-up diesel driven pumps were provided to start up automatically if the main electrical pumps did not work. However, on the night of the disaster those diesel pumps were on manual start, and could not be reached due to the oil fire, although two operators bravely tried. They were never seen again. The pumps were on manual start not in error but by deliberate decision. The pumps used sea water and if they started up while divers were near their suction intakes the divers could be at risk. This was certainly a hazard but the practice on Piper was to have the stand-by diesel pumps on manual start whenever the divers were in the water as opposed to when diving was taking place close to the suction intakes. In the summer months diving occurred almost every night and thus for half of each day the operability of the fire-fighting system was inhibited, and inhibited in an unnecessary and dangerous

way. The practice on other platforms was to have the stand-by pumps on manual start only when diving was taking place near the pump intakes, which was infrequent.

Even if the diesel water pumps had started it is unlikely that the water deluge system would have been fully effective. Part of the system would have been destroyed by the explosion but the whole system had suffered from the blocking of the deluge heads, caused by sea water corroding the pipework and the corrosion products lodging in the spray heads. Various methods had been tried to overcome the problem but without success and finally a decision had been taken to replace the deluge pipework in noncorrosive material. At the time of the disaster only part of the system had been replaced. What was unacceptable was that the problem of blocking spray heads had been identified four years before the disaster and so for that whole time a system critical to the platform safety was less than fully effective.

The deficiencies in the fire water deluge system were not ones of lack of recognition of a problem but of quality of decision on the diesel pumps and timely resolution on the blocking spray heads.

17.5 The accommodation block

It was understandable that the crew should assemble in the accommodation block in the face of the emergency. Many were already there at the time of the explosion. Others on duty made their way there prior to the first gas pipe failure as they expected to be rescued by helicopter, the normal mode of transport to and from the platform. The helicopter pad was located on the roof of the accommodation. At first conditions were not too bad. There was still battery driven emergency lighting and the smoke in the atmosphere was light. However, after the emergency lighting failed panic set in. Smoke became much thicker and eventually intolerable. Nearly all those who died in the accommodation did so as a result of inhaling smoke and gas.

The accommodation block was designed to resist fire for some time but not specifically to prevent smoke ingress. However, the ventilation system dampers were installed to shut on high temperature and so that was not the means by which the smoke entered the accommodation. Smoke ingress was due to people opening doors to assess the possibility of escape and, crucially, to some fire doors being normally hooked open to facilitate movement. In any emergency it should have been axiomatic to shut fire doors and exercise discipline in the opening of others.

It should have been apparent within a few minutes of the oil fire developing, and certainly once the gas fire enveloped the platform, that there was no possibility of a helicopter being able to land. The only chance of survival, however hazardous, for those in the accommodation was to fight their way through the smoke and flames, jump into the sea and hope to be picked up by one of the ships which had come to help. Unfortunately, no orders to do that were given by any of the senior personnel. No one can forecast how anybody will react under such stressful circumstances but it was evident that neither the installation manager nor any of his senior supervisors had received thorough training in how to lead in a major emergency or had undergone regular, simulated emergency exercises. Some men of their own initiative did leave the block and were rescued but the majority stayed inside where death was inevitable

17.6 Safety auditing

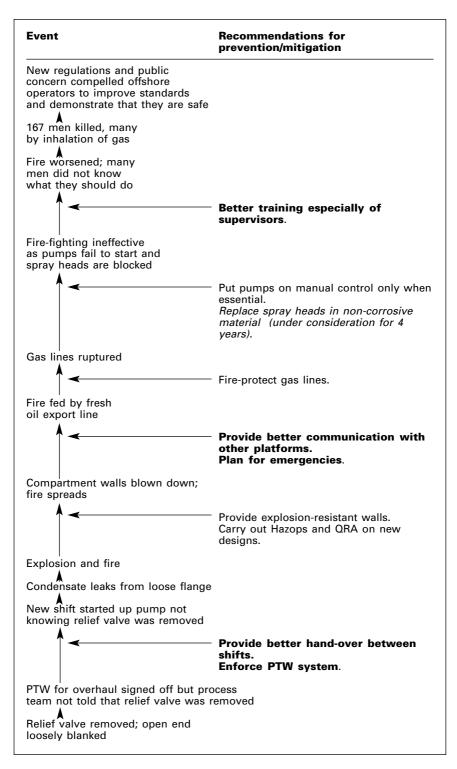
The way that any management ensures that its decisions on safety procedures are carried out in practice is to regularly audit operations. The deficiencies outlined in the previous sections became readily apparent in the inquiry into the accident so why were they not apparent to the operating management? Certainly, the time devoted to safety auditing should have been sufficient.

Compliance with the PTW procedure was monitored each day and had been one subject of a parent company audit just 6 months before the disaster. No deficiencies were reported. An annual fire safety audit was undertaken but its report had not referred to the problem of blocking deluge heads. An audit a few years earlier had picked up the practice of putting the diesel driven fire pump on manual start and recommended that should only be done when divers were working near the pump intakes. That recommendation had never been implemented, nor had the audit team followed up to check that it had been.

Clearly, there was no shortage of auditing of the Piper platform and the way it was being operated. What was deficient was the quality of that auditing. Not only were departures from laid-down procedures not picked up, but the absence of critical comment in audit reports lulled the senior management into believing that all was well.

17.7 Lessons from the disaster

There are many lessons to be learnt from the events and background to the tragedy of Piper Alpha. Permit-to-work systems must involve a secure method of locking off valves to prevent inadvertent opening; there must be a systematic assessment of all potential major hazards at the design stage; interactive effects in emergencies between linked operating units must be thought through; a system for the timely resolution of faults in safety critical equipment must be part of normal operating management. However, history shows that the detailed circumstances of any major accident do not repeat themselves. Each is unique in its train of events and it is for that reason that it is essential to examine the root causes of



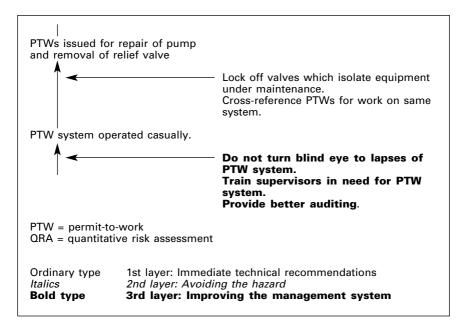


Figure 17.3 Summary of Chapter 17 – Piper Alpha

an accident. From that approach there are four key lessons to be drawn from the Piper disaster which apply to any large-scale process operation.

- (1) Management is responsible. All the deficiencies outlined in the previous sections had one thing in common; they were the responsibility of management and management alone. Only an operator's management has the knowledge, the power to act and the legal responsibility to ensure a safe environment in which employees work. Management is a wide term but in relation to safety it is the line management which is responsible. Specifically, safety is not the responsibility of the Safety Department. That department has important contributions to make, such as supporting and advising line management, monitoring developments in the industry or in regulatory approach and may be used to carry out safety auditing but it cannot be responsible for safety performance. That has to be solely the line management from design through the operating life of any plant.
- (2) A systematic approach is required. The deficiencies on Piper Alpha were failures in systems. Either there was a system but it was inadequately designed and executed, for example, the PTW system, or there was no system where one should have existed, for example, the lack of a systematic method for assessing major hazards or the lack of a system for training in inter-platform emergencies. Good safety performance cannot be achieved by a 'hit or miss' approach based on the experience and imagination of staff. There has to be a carefully

thought out and rigorously executed suite of safety management systems.

- (3) Quality of safety management is critical. Not only does any operation have to have the right safety systems but they have to be quality systems, that is they have to meet the defined requirement each and every time and each and every day. On Piper the installation manager was right to consider the danger to divers posed by the automatic start of the diesel fire pumps but his decision was lacking in quality. The PTW system was not a quality system. Some or perhaps most of the maintenance tasks were carried out safely but the deficiencies in the design and particularly the operation of the system prevented it ensuring that all maintenance work would be achieved without danger to staff or the installation.
- (4) Auditing is vital. In any organisation it is an eternal concern for management to make sure that its decisions and procedures are carried out exactly as it has determined. Nowhere is that more important than in the area of safety. For that reason it is essential that a regular and thorough auditing system is one of the operation's safety management systems. On Piper there appeared to be sufficient effort put into safety auditing but it was evident that it was not of the right quality as otherwise it would have picked up beforehand many of the deficiencies which emerged in the inquiry into the disaster.

17.8 Conclusion

As we saw in Section 8.8, the explosion at Flixborough in 1974 resulted in the UK in the CIMAH (Control of Industrial Major Accident Hazard) Regulations, which require companies that store or process large quantities of hazardous materials to demonstrate that they can do so safely. In the same way the Piper Alpha explosion resulted in new regulations for the offshore oil and gas industry which require operators to do the same. In the offshore industry companies are required to carry out a numerical assessment of the risk; onshore this is encouraged but is not normally required.

While the lessons above are the main ones to emerge from considering this tragic accident it is clear that no single act or omission was responsible for the deaths of so many men. As so frequently happens a major accident is the result of a sequence of events which, each in themselves, is unlikely. Equally no single individual or small group can be said to be responsible for the disaster. Perhaps the most important lesson of all that can be drawn is that the sum and quality of our individual contributions to the management of safety determines whether the colleagues we work with live or die.

Reference

1 Cullen, W. D., *The Public Inquiry into the Piper Alpha Disaster*, Her Majesty's Stationery Office, London, 1990.

The King's Cross underground railway station fire

A little fire is quickly trodden out, Which being suffered, rivers cannot quench.

Shakespeare, Henry VI, Act 4, Scene 6

Thirty-one people were killed and many more injured by a fire at King's Cross underground railway station in London on 18 November 1987. The report of the official inquiry¹, on which this chapter is based, was very critical of the management of London Underground, as can be seen from the amount of bold type in the summary (Figure 18.2) and the ways in which the various events could have been prevented or mitigated. Quotations from the report are in *italics*.

18.1 The immediate causes

The immediate cause was a lighted match dropped by a passenger on an escalator. Although smoking was not allowed on the underground, including the stations, passengers often lit up as they ascended the escalators on the way out of the stations and this was tolerated.

The match fell through a gap between the treads and the skirting board. These gaps were caused by sideways movement of the treads and although cleats were supposed to prevent (or reduce the likelihood of) anything falling through the gap over 30% of the cleats were missing.

The match set fire to an accumulation of grease and dust on the running tracks. The tracks were not regularly cleaned and had not been designed so as to minimise the accumulation of dust or to make cleaning easy. Non-flammable grease was not used. The fire soon spread to the wooden treads, skirting boards and balustrades. More modern escalators were made from metal but replacement of the old ones was slow.

The fire was first noticed by a passenger at 19.29. At 19.30 another passenger saw smoke two-thirds of the way up and a glow underneath. He



Figure 18.1 The top of the escalator at King's Cross after the fire. (Reproduced by permission of the Health and Safety Executive.)

pressed the emergency stop button at the top and shouted to people to get off the escalator. The Fire Brigade was summoned at 19.34 by a British Transport policeman. By this time the flames were 3–4 inches (75–100 mm) high. The first fire engine arrived at 19.42. At this time the fire was described as being of the size that might have been created by a large cardboard box. Suddenly, at 19.44 or 19.45, before the firemen had time to apply any water, the fire suddenly and rapidly spread into the ticket hall at the top of the escalators accompanied or preceded by thick black smoke. All but one of the deaths occurred during the period immediately following. In one or two minutes the fire spread from what seemed to be an innocuous one into an inferno. It belched into the ticket hall like a flame gun². Figure 18.1 shows the top of the escalator after the fire.

The practice in London Underground was to call the Fire Brigade only when a fire seemed to be getting out of hand. If smoke detectors had been installed, and the Fire Brigade called as soon as they sounded, then the extra five minutes or so might have given the firemen enough time to apply water. The escalator running tracks were fitted with a water spray system which had to be activated manually, not automatically. During the eight minutes which elapsed between calling the Fire Brigade and their arrival the London Underground inspector on duty walked past the unlabelled water valves. He was not a regular inspector, only an acting one, and did not know the location of the valves. In addition, to quote the official report, . . . *his lack of training and unfamiliarity with water fog equipment meant that his preoccupation with the fire and smoke led him to forget about the system or the merits of its use* (p. 62). London Underground employees were promoted largely on the basis of seniority and had little or no training in the action to take in an emergency.

The other staff on duty showed a similar lack of training and ability. Their reactions were haphazard and uncoordinated. They were *woefully inequipped to meet the emergency that arose* (p. 67). Thus between the time the fire was detected and the time it erupted into the ticket hall, a period of about 15 minutes, people were allowed to go through the ticket hall and up and down other escalators (which were located in separate tunnels). The station could have been closed and passengers on the platforms evacuated by train. (Unfortunately an alternative exit to another line was closed in the evenings.) As we shall see this lack of action was due to the view, shared by all concerned, that fires on escalators were not a serious problem.

18.2 The underlying causes

18.2.1 Fires are inevitable and trivial

A major underlying cause was the belief, held at all levels, that escalator fires were inevitable and would not cause serious injury to passengers. This view was positively encouraged by the management who insisted that they should be called smoulderings to make them seem less serious. With this background it is understandable that the acting inspector, when informed of the fire, did not inform the station master or the line controller (p. 63).

Fires were certainly numerous: 400 between 1958 and 1987, an average of twenty per year. Some caused damage or delays and stations had to be evacuated but no one was killed though some passengers were taken to hospital suffering from smoke inhalation (p. 45).

Safety advisers are often told, 'It must be safe as we have been doing it this way for twenty years without an accident'. However, the fact that no one has been killed in twenty years is relevant only if a fatality in the 21st year is acceptable. In fact, twenty years without a fatality does not prove that the probability is less than one in twenty years. All it proves is that we can be 86 per cent confident that the probability is less than once in ten years³. I am often amazed at the statistical innumeracy of some engineers. Unfortunately, if it is convenient to believe something, scientific training and commonsense rarely stand in the way.

In the incident described in Chapter 4 the attitude was: don't worry about leaks; they won't ignite. Similarly, at King's Cross the attitude towards escalator fires was; don't worry: they won't escalate.

18.2.2 Unsuitable personnel and poor training

On the night of the fire nine railway workers, a relief inspector, a station manager and a relief station manager were on duty (excluding booking clerks and the staff on the adjoining Metropolitan line station, supervised by the same station manager). Four of the railway workers were restricted on medical grounds: one was brain-damaged, one had a heart condition, one had had a nervous breakdown and one had a respiratory problem. One worker who should have been present had left early without permission and another had leave to attend hospital but had not returned. Three were taking extended meal breaks.

Training on fire-fighting amounted at the most to one day but some men had not even had that. There was no re-training or on-the-job training. London Transport set great store by the use of trains to evacuate passengers in an emergency but this method was not used as there were too few staff available to cover the six platforms and those that were available were not trained. Decisions about evacuation were made by the police who decided, at 19.40, to evacuate people from the platforms via the other escalators and the ticket hall. The public address system was never used.

Indeed the operations director accepted that it was likely that there was nobody who had a nationally recognised qualification at King's Cross station on 18 November 1987, when they were responsible for perhaps £40 million worth of assets and a quarter of a million passengers (p. 30).

18.2.3 Failures to learn from the past

The recommendations made following earlier escalator fires, and a serious platform fire in 1984, had not been carried out. These recommendations included:

- Calling the Fire Brigade as soon as a fire was reported.
- More frequent and thorough cleaning of escalator running tracks.
- Replacement of wood by metal.
- Moving the valves which operated the water fog equipment into areas less likely to be affected by smoke.

Why were these recommendations not carried out? No one took a considered decision not to do so. Instead no one 'owned' the recommendations and accepted responsibility for seeing that they were carried out. *There was no system in place to ensure that the findings and recommendations from* such inquiries were properly considered at the appropriate level. . . . there was not sufficient interest at the highest level in the inquiries. There was no incentive for those conducting them to pursue their findings or recommendations.

London Underground's failure to carry through the proposals resulting from earlier fires... was a failure which I believe contributed to the disaster at King's Cross (p. 117).

As far back as 1901 the Chief Inspecting Officer of Railways had recommended, in his report on a fire in Liverpool, that as little wood as possible should be used on underground stations on electrified lines⁴.

18.2.4 The management of safety

The safety professionals in London Underground were junior in status and concerned only with employee safety, not passenger safety.

The influence of an adviser depends primarily on the quality of his advice but it also depends on his status within the organisation. If the senior safety adviser is responsible to a junior or middle manager he will find it difficult to influence decisions. For example, the chief fire inspector, Mr Nursoo, found the same problems of poor housekeeping and electrical wiring in escalator machine rooms year after year. He duly reported this to his superiors but told the Court that he was powerless to require action to be taken (p. 127).

Safety professionals were not concerned with passenger safety as London Underground believed that *passenger safety was inextricably intertwined with safe operating practices* (p. 116). The same argument is often heard in other industries. Of course, managers, not safety advisers are responsible for safety, but safety advisers are needed to advise, monitor, provide information, train and assist with specialist studies and surveys (see section 17.7). They should not wait until they are asked for advice but should say what they think should be done⁵.

In the same way managers are responsible for profits and people but they still need accountants and personnel officers to advise them.

At senior levels, as shown in Section 18.2.3 on learning the lessons of the past, there was no clear responsibility for safety, no system for ensuring that what should be done was done and safety did not receive, at least so far as stations were concerned, the attention it deserved.

Like the organisation described in Chapter 4, Compartmental organisation resulted in little exchange of information or ideas between Departments, and still less cross-fertilisation with other industries and outside organisations...it undoubtedly led to a dangerous, blinkered selfsufficiency which included a general unwillingness to take advice or accept criticism from outside bodies (p. 31).

18.3 Was there no watchdog?

Many readers may be surprised that a publicly owned organisation was allowed to get into the state described. Was there no watchdog?

The Health and Safety at Work (HSW) Act 1974 requires employers to provide a safe plant and system of work and adequate instruction, training and supervision, so far as is reasonably practicable. The Health and Safety Executive (HSE), which is responsible for monitoring and enforcing the Act, had appointed the Railway Inspectorate, a body founded in 1840, as its agents. The Railway Inspectorate was criticised in the report on the fire for believing that the 1974 Act placed no new duties on the railways and that . . .a proper observance by the railways of the statutory duties placed on them by railway legislation and Transport Acts would equate to a discharge of their duties under Section 3 (p. 145) (that is, their duties to the public). This, however, is not the spirit of the HSW Act. The basis of the Act is that a plant cannot be made safe just by following a set of rules. (For an example see Section 20.1.) Employers must be continually on the lookout for new hazards and new ways of controlling existing hazards.

The Railway Inspectorate is now part of the Health and Safety Executive.

18.4 Did the report go too far?

The official report included 157 recommendations which were accepted by London Underground and the other organisations involved such as the London Fire Brigade. They were classified as very important, important, necessary and suggested.

The chairman and managing director of London Underground (and the chairman of the organisation to which it was responsible, London Regional Transport) resigned when the report was issued. In a speech in 1992 the new managing director accepted the 'damning criticism of the way we were managing the company at that time'. However, he felt that in some places the report had gone too far as it had failed to use quantitative risk assessment (QRA) or cost-benefit analysis and had made recommendations that would produce little benefit. For example, London Underground faced expenditure of £100 million over a year to comply with fire precaution regulations to save about a fifth of a life per year; 'We don't think that's good value for money.' After the fire London Underground had 'brought London virtually to its knees by attacking every escalator and tearing out all the wood'. Intuitively, that had seemed a good idea but calculations showed that while this would reduce the probability of a serious escalator fire from once in six years to once in nine, installation of sophisticated sensors and automatic sprinklers would reduce the probability to once in a thousand years.

The new managing director praised QRA for compelling people to face the setting of safety spending priorities and the valuation of human life and accused media persons, politicians and others of publicly implying infinite value for each life. Yet motoring, flying – indeed all activity – would cease if we did not accept a trade-off between risk and benefit. Nevertheless, QRA did not supersede judgement but should lie alongside it⁶.

Similar criticisms were made in a report by Brian Appleton, one of the assessors to the Piper Alpha inquiry and author of Chapter 17 of this book⁷. The report was produced at the request of the HSE following an incident on London Underground in 1992 when two suspect briefcases were found in a train. Seven trains were stopped in tunnels during a morning rush hour as there were more trains on the line than there were stations to stop them at. It took five hours to evacuate all 6000 passengers seventy of whom were taken to hospital with heat exhaustion. Smoke from a short circuit on one of the trains added to the confusion and if it had developed into a fire the result might have been disastrous. The briefcases turned out to be harmless pieces of lost luggage.

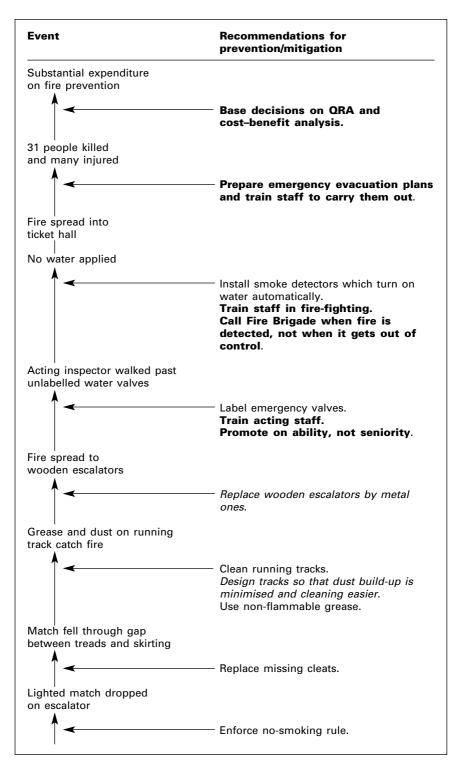
The report says that closure and evacuation of stations may not always be the right response. It recommends that railway staff are given training, similar to that given to airport staff, to help them assess the seriousness of bomb warnings. On fire prevention the report is more positive. It says that as a result of the action taken since 1987 the situation has been transformed and fire prevention should no longer claim a lion's share of resources. Instead QRA should be used to assess priorities. The existing legislation, based on regulations which must be followed, should be replaced by one based on the quantitative assessment of risk.

18.5 Conclusions

Many readers may be shocked by the conditions disclosed in the official report. Let us keep matters in perspective. Passengers on London Underground are about as safe as they are at home and fifty times safer than they are in cars⁶. Thirty-one people are killed every few days on the roads without any public inquiry, press report or demands for action.

The overall impression given by the King's Cross report is that London Underground ran trains very efficiently but were less interested in peripheral matters such as stations. In the same way many process plants give services such as steam, water, nitrogen and compressed air less than their fair share of attention and they are involved in a disproportionate number of accidents. The same is often true of outlying or overseas plants. Who would have thought, beforehand, that Bhopal (Chapter 10) would have occurred in a company such as Union Carbide or Flixborough (Chapter 8) in a company such as Dutch State Mines?

Rot starts at the edges. To avoid a King's Cross in your organisation give your service, support and outlying activities the same degree of attention as the heartland and the flagship.






Figure 18.2 Summary of Chapter 18 - King's Cross underground railway station fire

References

- 1 Fennell, D., Investigation into the King's Cross Underground Fire, Her Majesty's Stationery Office, London, 1988.
- 2 Crossland, B., *Lessons from the King's Cross Fire*, Synopsis of a lecture, Fellowship of Engineering, London, 1989.
- 3 Kletz, T. A., *Dispelling Chemical Engineering Myths*, Taylor & Francis, Philadelphia, PA, 1996, Section 33.
- 4 Hall, S., Railway Detectives, Ian Allan, London, 1990, p. 65.
- 5 Kletz, T. A., Lessons from Disaster How Organisations have No Memory and Accidents Recur, Institution of Chemical Engineers, Rugby, UK, 1993, Section 7.2.
- 6 Conway, A., Atom, No. 420, Feb. 1992, p. 9.
- 7 Appleton B., The Appleton Report, Her Majesty's Stationery Office, London, 1992.

Clapham Junction – Every sort of human error

We have lived with the disgrace and now have to show that this cannot happen in the future.

Sir Bob Reid, Chairman of British Rail¹

Just after 8.00 am on 12 December 1988 a crowded commuter train (B) ran head on into the rear of another train (A) which was stationary in a cutting near Clapham Junction railway station in South London. The moving train (B) veered to the right and struck a train (C) coming in the opposite direction. Thirty-five people were killed and nearly 500 injured, sixty-nine seriously. All those killed were travelling in the front two coaches of train B (see Figure 19.1).

The stationary train (A) had stopped because a signal suddenly changed from green to red when the train was almost on top of it. In accordance with instructions the driver stopped at the next signal to report the fault by telephone to the signalman. He assumed, as he had every right to do, that the track-circuiting would detect the presence of his train on the tracks and would keep the previous signal at red. Unfortunately there was a fault in this signal, a wrong side failure; it was green when it should have been red; it was inviting the next train (B) to pass it and enter the section already occupied by the stationary train (A) (Figure 19.2).

The official report², on which this chapter is based (quotations are in *italics*) and which is summarised in Figure 19.3, established the immediate and underlying causes of the accident, all of them due to deficiencies in the management. Between them they illustrate many different sorts of human error³.

19.1 The immediate causes – a 'mistake' and a slip

During the two weekends before the accident a new signalling system had been installed and one of the signalling technicians failed to follow the correct procedures. After disconnecting a wire which was no longer



Figure 19.1 The second coach (buffet car with loose seats) of the second (moving) train involved in the railway accident at Clapham Junction. (Reproduced by permission of London Fire Brigade.)

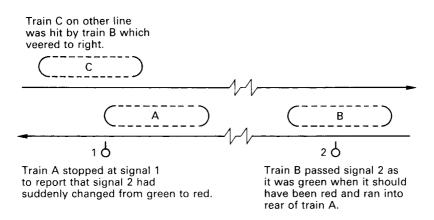
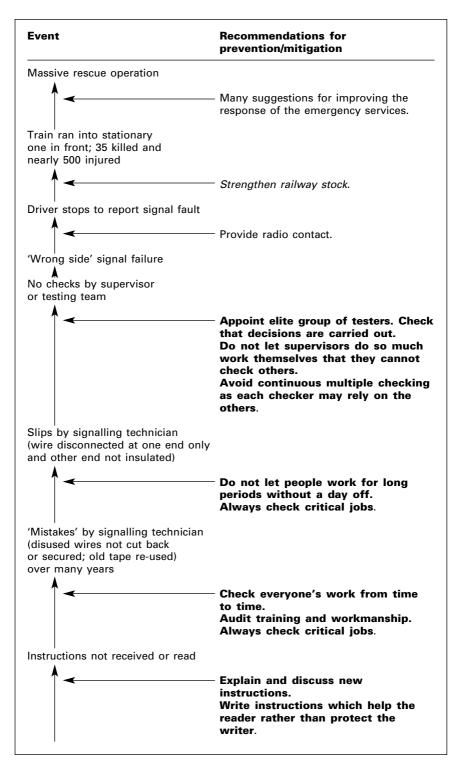


Figure 19.2 The Clapham Junction railway accident

required he failed to cut it back so that it could no longer reach its old position; he did not tie it out of the way; and he used old insulating tape instead of new to insulate the bare end.

These failures to follow the correct procedures were not isolated incidents. The technician was following the working practices he had followed for sixteen years. On this occasion his immediate supervisor did not pick up the wrong methods of working; more seriously, none of his supervisors had ever picked them up. The errors were not 'violations',






Figure 19.3 Summary of Chapter 19 - Clapham Junction

deliberate decisions not to follow instructions, but genuine mistakes, the result of poor training and poor supervision; the technician thought he was doing the job correctly.

It might be argued that if the technician had read the instructions he would have discovered that his method of working was wrong. This is unrealistic. Few of us, carrying out routine tasks without apparent trouble, ever stop to read the instructions to see if we are doing them correctly. In the present case it is doubtful if the technician was ever given written instructions; he was trained on the job. At the official inquiry he was ready to accept almost total responsibility for the accident. The report says, *In that he happens to be wrong and to do himself an injustice. [He] had the right to expect that those who monitored, those who supervised, those who managed staff at his level would have had sufficient regard for safety to have ensured:*

- *(i) that the quality of work carried out on the installation of new works was of an acceptable standard; and*
- (ii) that staff were given appropriate instruction and training to ensure improvement of standards and the maintenance of those improved standards (§8.6,7).

In addition to his habitual errors the technician had a lapse of attention which resulted in two further errors *which had nothing to do with his normal practice and were totally uncharacteristic of his work* (§8.17): he disconnected a wire at one end only and did not insulate the other bare end.

We all make slips and have lapses of attention from time to time. They are inherent in human nature and cannot be avoided. It is useless to tell people, as we often do, to take more care or to keep their mind on the job. As the report states, Any worker will make mistakes during his working life. No matter how conscientious he is in preparing and carrying out his work, there will come a time when he will make a slip. It is these unusual and infrequent events that have to be guarded against by a system of independent checking of his work (§8.26). There was no such system.

The technician may have made the slips because he had been working seven days per week for many weeks and this produced a *blunting of the sharp edge of attention which working every day of the week, without the refreshing factor of days off, produces* (§8.26). Alternatively, his concentration may have been broken by an interruption of some sort. He was not physically tired.

The quotations illustrate the sea-change in our attitude towards human error that has occurred in recent decades. It is no longer acceptable to blame the man at the bottom, who cannot pass on the blame to someone below him, for errors that could be prevented by better training and supervision or for the slips and lapses of attention that inevitably occur from time to time.

19.2 Why was there no checking?

There were supposed to be three levels of checking, wire counts by the technician, the supervisor and a tester.

The supervisor was so busy leading an outside gang and carrying out manual work himself that he left no time for checking the technician. He *over-involved himself in carrying out tasks rightly the responsibility of technicians and under-involved himself in the tasks essential to his role as a supervisor* (§8.36). It is, of course, a common failing at all levels, for people after promotion to try to continue to carry out their old job as well as their new one, to the detriment of both. In this case the supervisor's excuse was that it was the usual practice for technicians to carry out wire counts *as they went along*, and that should be sufficient. Neither the technician nor the supervisor recognised the importance of a final wire count at the *end of the job*. Neither of them had seen instructions issued in 1985 and 1987.

Sending instructions to people through the post is of limited value. Even if they receive them they tend to put them aside to read when they have time. New instructions should be explained to people and discussed with them and checks should be made to confirm that they are being followed. If this is not done people may carry on as before.

The tester (acting Testing and Commissioning Engineer to give him his full title) did not carry out a wire count, only a functional test. He thought that was all that was required. He had been doing the job for only a few months and had received no real induction training. *He was doing a job he had no wish to do at a place where he had no wish to be. If he had little liking for the job, he had less enthusiasm* (§9.5).

The supervisor's superior was also unhappy in his job. After 42 years service and with only another 18 months to go *he was pitched in the twilight of his career into work that was foreign to him* (§16.18). He turned a blind eye to irregularities, not wishing to interfere with the accepted way of doing things.

The senior managers were not unaware that there were faults in the testing system. Several years earlier the Signal and Telecommunications Engineer for the Southern region of British Rail had identified the problem (poor testing) and arrived at a solution (new instructions, a new cadre of testers, and a new Regional Testing Engineer charged with the job of raising standards). The difficulty was that having identified the problem and arrived at solutions, he then turned his attention to other things and made the dangerous assumption that the testing would work and that the problem would go away. In fact it did not. No cadre of testers ever came into being... No training course was ever run. The new engineer did not raise the overall standard of testing throughout the region. The urgently-needed full new testing instruction did not even appear for a year-and-a-half and was then virtually ignored... (§16.65).

The answer to the question in the title of this section is therefore that there was no testing because:

- many of the staff were unsuited to the jobs they were given;
- the training and supervision were poor;
- there was a failure to follow up.

In short, *There was incompetence, ineptitude, inefficiency and failure of management.* . . Responsibility was shared by the three individuals at the workface who made specific errors and *those who allowed an originally sensible and workable system to degenerate into an incompetent, inept and potentially dangerous way of working* (§8.45–§8.46).

A point not made in the official report is that three checkers may be less effective than one. Each checker may assume that the other two will carry out their checks and so it does not matter if he skips them for once. 'For once' can soon become habitual. In contrast, a single checker, encouraged by occasional spot checks by others, knows that everyone relies on him. In the present case, however, checking did not occur because the three men concerned did not know that it was required.

19.3 Communication failures

A provisional instruction on testing, requiring three wire counts, was issued in 1985 and reissued, in a final form, in 1987. The technician and his supervisor said that they had never seen it; other supervisors said the same. The tester saw the 1985 instruction but thought that it was merely a discussion paper; he never saw the 1987 version (§8.34 and 9.7). The tester's superior received the 1987 instruction but *had no time to sit and*

study it... He said he merely filed it and carried on with the mounting volume of work he had (§9.23).

The Regional Testing Engineer also did not realise that the new instruction was in force. It is a matter which the Court can only look upon with both alarm and horror...that the man in overall charge of the testing of new works for the whole of Southern Region should have arrived at a conclusion that a Departmental Instruction which had as its very title 'TESTING OF NEW AND ALTERED SIGNALLING' and had been formally and properly issued, was not in force, and that he could have persisted in that view for a period of one and a half years between the issue of that document and the accident (§9.44).

As already stated, Clapham Junction shows very clearly the futility of sending instructions through the post. Unless they are explained and discussed we cannot know that they have been received, understood and accepted.

Were the communication and other failures described in this chapter typical of British Rail at the time? In 1991/2 the Health and Safety Executive investigated falls from railway carriages. Their report⁴ shows that there were written procedures for the maintenance of door locks but those undertaking the work at shop floor level were not aware of the existence of the detailed instructions or did not have copies (§106) and as a last resort, fitters used mallets on the lock handle to effect a final alignment of the lock and handle. This can cause twisting of the handle spindle and could affect future alignment (§109); . . .it was apparent that British Rail had not addressed these major maintenance problems in a co-ordinated manner and many of the local variations were undertaken in ignorance of practice elsewhere (§110).

However, poor maintenance was not the main reason why the locks failed to function. The design was overly sensitive to small variations in dimensions and conditions, making fitting and adjustment for fault free operation very difficult (§236).

19.4 Failures to learn from the past

Five wiring failures, similar to those made at Clapham Junction, occurred elsewhere in the Southern Region in 1985, fortunately without causing a serious accident. They should have provided the clearest possible lessons that all was not well in the ST Department. They should have been used as clear pointers to what was going wrong in the installation and testing practices on Southern Region (§9.52). Instead all they produced was a new provisional instruction, not made permanent for 18 months, which was never to be properly understood or implemented and was not to change any of the existing practices for the better, ...not a single training course on testing in the three years before the Clapham Junction accident [and] the appointment of the Regional Testing Team...with the objective of raising

standards and avoiding failures, but with a workload, a lack of resources, and a lack of management direction which meant that...those objectives were never going to be met (§9.53).

Failure to remember the lessons of the past is common; I have written a book on the subject⁵. Lessons are learnt after an incident but often forgotten after a few years, when staff have changed. Before Clapham Junction the lesson that there was a need for better signalling installation and testing was never really learnt, probably because, as at Aberfan (Chapter 13), the consequences of errors had not been serious, though it was obvious that they might have been. Clapham Junction was waiting to happen.

The report criticised the clarity of British Rail rules and the language used (§11.49–11.57). Although the report does not say so the semi-legal language gives the impression that the rules are written to protect the writer rather than help the reader.

19.5 Other comments

The report advocates some strengthening of railway carriages so that they can better withstand an accident (§15.33–15.36). There has, of course, been a great improvement in their strength since the days of wooden coaches, which disintegrated in an accident and easily caught fire. The report is therefore rather cautious, suggesting further research to see what can be done.

The report makes many suggestions (in Chapter 5) for improving the response of the emergency services. These are not criticisms, the emergency services are praised, but detailed recommendations on communications, exercises, etc.

The report made 93 recommendations. Unlike the report on the fire at King's Cross, they are not prioritised. As in the King's Cross report there is no quantitative risk assessment or cost-benefit analysis and no comparison of the recommendations with other ways of using the nation's resources (see Section 18.4).

19.6 Senior managers' responsibilities

The report makes it quite clear that there was no deliberate decision to give safety a low priority. The same is true of the reports, official and otherwise, on almost all the incidents described in this book. Incompetence, forgetfulness and the other well-known weaknesses of human nature, not wickedness, were responsible (see Part 3 of the Introduction). In the Clapham Junction report, and in that on Aberfan (Chapter 13), this is made particularly clear.

The vital importance of this concept of absolute safety was acknowledged time and again in the evidence which the Court heard...there was total

sincerity on the part of all who spoke of safety in this way but nevertheless ... The appearance was not the reality. The concern for safety was permitted to coexist with working practices which were. .. positively dangerous. .. It has to be said that a concern for safety which is sincerely held and repeatedly expressed but, nevertheless, is not carried through into action, is as much protection from danger as no concern at all (§17.2–4).

The senior management of British Rail is obviously responsible for this state of affairs. As in many other organisations, they had not realised (and no one had told them) that saying that safety was important and urging people to do better was not enough. They should have identified the problems, agreed actions and followed up to see that action was taken. This is normal good management, but is often not followed where safety is concerned. As we have seen, the Southern Region Signal and Telecommunications Engineer carried out the first of these two actions, so far as testing was concerned, but not the third (see Section 19.2). In learning from the past, improving communications, training and promotion policy, the problems were not even identified. No one seems to have asked, 'What prevents our safety record being better than it is?'

The report recommends Total Quality Management, a review by outside consultants and independent auditing. It also criticises the trade unions: The unions too must bear their share of responsibility for attitudes of entrenched resistance to change which are out of place in a modern world. . The internal promotion system. . . is a fetter upon the acquisition of skilled staff and is long overdue for consideration (§16.77).

Perhaps successive governments also bear some responsibility for continual interference in the way the railways are run and for failing to give them sufficient resources. Stanley Hall, a former railway manager, writes that financial constraints have 'forced BR to cut its staff to the bone and its margins below prudent levels in an almost desperate attempt to prove to the government that it deserves to be allowed to embark on a major capital investment programme'⁶.

British Rail was fined £250 000 (plus £55 000 costs) after the accident. The judge said that a heavier fine would merely divert cash needed for improvements in safety⁷.

Criticisms of the senior management following a railway accident is not entirely new. In his annual report for 1870 railway inspector Henry Tyler criticised the London and North Western Railway, Britain's largest, and came to the conclusion:

that the supreme management of this company is principally responsible for these shortcomings, in so far as the means and appliances by which a maximum, and even a reasonable degree of safety may be secured, have not, as the general result of that management, been provided⁸.

After many years these views are now widely but not universally accepted in industry.

References

- 1 Reid, B., quoted in The Daily Telegraph, 15 June 1991.
- 2 Hidden, A., Investigation into the Clapham Junction Railway Accident, Her Majesty's Stationery Office, London, 1989.
- 3 Kletz, T. A., *An Engineer's View of Human Error*, 3rd edition, Institution of Chemical Engineers, Rugby, UK, 2001.
- 4 Health and Safety Executive, *Passenger Falls from Train Doors*, Her Majesty's Stationery Office, London, 1993.
- 5 Kletz, T. A., Lessons from Disaster How Organisations have No Memory and Accidents Recur, Institution of Chemical Engineers, Rugby, UK, 1993.
- 6 Hall, S., Danger on the Line, Ian Allen, London, 1989, p. 126.
- 7 The Daily Telegraph, 15 June 1991.
- 8 Neal, W., With Disastrous Consequences..., Hisarlik Press, London, 1992, p. 223.

Chapter 20 Herald of Free Enterprise

At the time of the Zeebrugge disaster, ferry interests were about to shoot a video in Switzerland on the alleged hazards [of carrying motor vehicle and people through railway tunnels]; it was hastily abandoned.

Newspaper report¹

On 6 March 1987 the cross-channel roll-on/roll-off ferry *Herald of Free Enterprise* sank, with the loss of 186 passengers and crew, soon after leaving Zeebrugge, Belgium en route for Dover, England. The vessel sank because the large inner and outer bow doors, through which vehicles enter and leave, had been left open and water soon rose the few meters necessary for it to enter the ship. The water moved to one side and caused the ship to roll onto its side and settle on a sandbank.

The official report², on which this chapter is based, discussed the immediate causes of the accident, the deficiencies in design and the underlying weaknesses in the management. These are summarised in Figure 20.2. Reference 3 gives some additional information.

20.1 The immediate causes

The immediate cause of the accident was the fact that the assistant bosun, who should have closed the doors, was asleep in his bunk and did not hear an announcement on the loudspeakers that the ship was about to sail. This allowed the newspapers to report, with their usual superficiality, that the accident was due to human error, but there was, as we shall see, much more wrong.

Why did no one notice that the doors were open before the ship sailed? There were several reasons:

• The ferry company originally used ferries with visor doors which lift up like a knight's visor and can be seen from the bridge. When they changed to ferries with clam doors, which swing open on a vertical axis, and cannot be seen from the bridge, they failed to realise that the captain on the bridge now needed an indicator light or closed circuit TV camera to tell him that the doors were shut⁴. This is a good illustration of the maxim that changes in design may need changes in codes of practice. We cannot relax because we are following all the rules, or accepted practices, as they may be out-of-date.

- On several occasions from 1983 onwards, after other ships in the fleet had sailed with their bow doors open, several captains asked for indicator lights to be installed. These requests were not merely ignored but were treated with contempt by head office managers. One of them wrote, 'Do they need an indicator to tell them whether the deck store-keeper is awake or sober? My goodness!!'; another wrote, 'Nice but don't we already pay someone!'; a third wrote, 'Assume the guy who shuts the doors tells the bridge if there is a problem' (§18.5 of the official report). The report stated, '...those charged with the management of the Company's Ro-Ro fleet were not qualified to deal with many nautical matters and were unwilling to listen to their Masters, who were well qualified' (§21.1).
- The bosun, the assistant bosun's immediate superior, was the last man to leave the immediate vicinity of the bow doors before the ship sailed. He took a narrow view of his duties and did not close the doors himself or make sure that the man who should do so was on the job (§10.2).
- A general instruction stated that the officer loading the main vehicle deck should ensure that the bow doors were 'secure when leaving port'. This instruction was generally ignored (§10.4). The officer merely checked that the assistant bosun was on the job. On this occasion the officer saw a man approaching and thought he was the assistant bosun. The officers and crew worked different shift systems and the officer on duty could not recognise the assistant bosun (§10.8).
- The assistant bosun did not have to report that the doors were shut. The captain assumed that everything was in order unless he was told that something was not.

There were thus at least five ways in which the immediate cause of the sinking, leaving the bow doors open, could have been prevented. There were many people, from company director and designers downwards, who could have prevented it.

20.2 The weaknesses in design

To quote from a former ship's master, 'It does not require any technical knowledge to see that if an 8000 ton ship turns upside down in 4 minutes when water enters right forward through a door 6 ft to 8 ft (1.8–2.4 m) above the waterline, in mild weather, there is something very radically wrong with the design'⁵.

On most ships the cargo space is divided by bulkheads which prevent the free movement of any water that enters the ship. On ro-ro ferries bulkheads would make the loading of vehicles more difficult and would reduce the cargo space available so it became standard practice to omit them. As a result, movement of the ship can cause any water that gets onboard to move to one side and the ship then becomes unstable. The Inquiry recommended that the use of portable bulkheads should be studied (§50.2) and that longitudinal bulkheads, which cause less interference with loading than transverse ones, should be considered (§50.3).

Other suggestions included extra buoyancy (§50.4–50.5), bigger pumps for removing any water than gets onboard (§52) and more and better emergency exits.

Due to the design of the harbour at Zeebrugge the *Herald of Free Enterprise* had to back a short distance away from the berth before the bow doors could be closed. The Inquiry recommended that berths should be modified so that this was not necessary (§30). These and other recommendations for changes in design are summarised in Figure 20.1.

Ten years after the sinking the Royal Academy of Engineering issued a statement on the safety of Ro-Ro ferries⁶ which said:

There must be an over-riding objective to design new ships or to modify existing Ro-Ro ships such that following a major ingress of water to the car deck an essentially upright position is maintained for at the very least 30 minutes to make evacuation practicable. Engineering solutions are available, and cost or operational disadvantage must not be allowed to stand in the way of this objective. Other modes of mass public transport have criteria imposed for evacuation times; so should Ro-Ro ships. There is no reason why passengers on them should not have the same degree of safety as those on conventional ships.

20.3 The weaknesses in management

After criticising the ship's Master and Chief Officer (and recommending their suspension) the report said, 'the underlying or cardinal faults lay higher up the company. The Board of Directors did not appreciate their responsibility for the safe management of the ships. They did not apply their minds to the question: What orders should be given for the safety of our ships?' and 'From top to bottom the body corporate was infected with the disease of sloppiness' (§14.1).

To support these remarks the report listed several complaints or suggestions from the ships' masters, in addition to the suggestion to fit door indicator lights on the bridge, which fell on deaf ears. These included complaints that the ships went to sea carrying too many passengers; requests for bigger ballast pumps; and complaints that draught marks could not be read (§16).

RECOMMENDATIONS FOR SAFER FERRIES

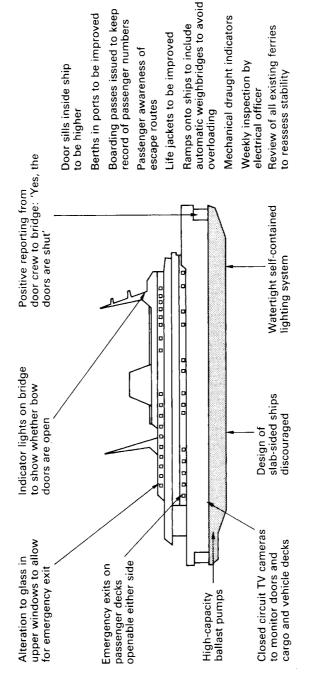


Figure 20.1 Summary of the recommendations made by the Public Inquiry for changes in the design of ferries

Responsibilities at board level were not clear. One director told the Inquiry that he was prepared to accept that he was responsible for the safe operation of the company's ships; another director said that no director was solely responsible (§16). Referring to the operations and technical directors, the report said '...the Court was singularly unimpressed by these gentlemen' (§14.1).

There was no system for auditing the standard of operation although in 1986 the Department of Transport recommended that 'every company operating ships should designate a person ashore with responsibility for monitoring the technical and safety aspects of the operation of ships' (§14.2). In fact the chairman of the holding company (which had acquired the ferry company only a few months before the disaster) was reported in the press as saying that 'Shore-based management could not be blamed for duties not carried out at sea'⁷. This was true in the days of Captain Cook when ships on long voyages were not seen for months, even years, but today ships, especially those on short crossings, are as easy to audit as a fixed plant. In most of the accidents described in this book the heads of the organisations concerned have accepted responsibility after the accident (see the quotation at the beginning of Chapter 19). The exceptions are Chernobyl (Chapter 12), the *Herald of Free Enterprise* and some aircraft accidents (Chapter 21).

The Court was surprised that the officer in charge of loading did not remain on the car deck until the doors were closed. There was pressure for the ship to leave as soon as possible and the officers felt obliged to leave the deck as soon as loading was complete. But if they had stayed until the doors were closed the delay would have been only 3 minutes.

The written instructions for the officers were unclear and contradictory and this had been pointed out as early as 1982, and ignored (§11). If we do not discuss instructions with those who will have to carry them out, we end up with instructions that cannot be fulfilled. (Another example: chemical plant operators were told to add a reactant at 45°C over 30 minutes. The heater was not powerful enough for them to do so; they had either to add it more slowly or at a lower temperature [or so they believed]. They decided to do the latter and did so for many years, without the manager noticing, until ultimately it caused a fume emission.)

Unlike the master and first officer, the directors were not suspended. However, the insurers paid only 65% of the claim as the ship sailed in an unseaworthy condition³.

20.4 Learning the lessons of the past

As in most accidents⁸, including those discussed in this book, there was ample opportunity to learn from previous accidents. In 1545 the *Mary Rose* sailed out of Portsmouth with her lower gunports open; she sank and most of the crew were drowned⁹.

In 1854 the bulkheads were removed from the troopship Birkenhead so that cavalry officers could exercise their horses. The ship sank with the loss of about 500 lives. Parliament passed a Shipping Act which required iron vessels over 100 tons to have divided hulls but the shipping lobby was able to get it repealed³.

More recently, '...by the autumn of 1986 the shore staff of the Company were well aware of the possibility that one of their ships would sail with the stern or bow doors open' (see Section 20.1). Nevertheless, as already explained, they refused to fit indicator lights on the bridges, a modification so simple that after the *Herald* sank they were fitted on the remaining ships in a few days (§18.8).

20.5 Was the *Herald* typical of marine standards?

Was the accident to the *Herald of Free Enterprise* an exceptional incident or did it typify the standards prevailing in the shipping industry? The latter according to Douglas Foy¹⁰.

In 1959, he writes, 2.8 ships in every thousand were lost; in 1979, 5.6. This worsening record is due, he says, to:

- Many more ships flying the flags of countries that are unwilling or unable to regulate them and leave the responsibility to classification societies that are ill-equipped to do so.
- An increase in the number of small owners who leave crew hire to agents.
- Larger ships without any corresponding improvement in manning or maintenance.
- Willingness of insurance companies to insure unseaworthy ships.
- Poor design, particularly of large ore carriers and roll-on/roll-off ferries.

Only the last of these applies to the Herald!

Foy quotes many examples to illustrate his argument. For example, in 1979 two very large crude oil carriers collided in darkness and rain in the West Indies as the watchkeeping officers on both ships did not make proper use of their radars and did not follow the Collision Regulations. One of the ships exploded and sank as its tanks had not been inerted; one of its lifeboats was mishandled and 26 people were drowned. The master had not held a boat drill during his 10 months on the ship.

In 1993 thirty-three per cent of the world tonnage of ships flew flags of convenience but they accounted for 60% of accidents¹¹. By 1998 the percentage of ships flying flags of convenience had fallen to 20% but they accounted for 40% of losses. Of the 36 serious oil slicks recorded from 1963 to 1996, 14 occurred in ships sailing under the Liberian flag¹². However, in 1999 *Lloyd's Casualty Week* said 'there are positive signs of improvements in the industry'¹⁶.

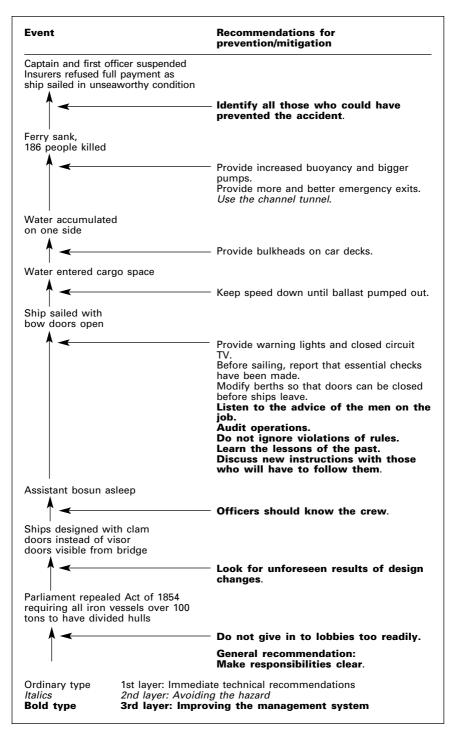


Figure 20.2 Summary of Chapter 20 – Herald of Free Enterprise

The Braer, which ran aground off the Shetland Isles in 1992, causing an oil spillage, was flying the flag of Liberia. The captain was Greek, the non-commissioned officers were Polish and the crew Filipino¹¹.

In 1993 the Polish ferry *Jan Heweliusz* sank with the loss of fifty lives while sailing from Ystad, Sweden to Swinoujscie, Poland. It was suggested that some of the cargo, which included ten railway carriages and 29 lorries had broken loose in bad weather and moved to one side but the ship had a history of accidents. It had keeled over in harbour in 1982 because its ballast tanks were wrongly adjusted and had rammed the quay the week before it capsized. Finally, it had sailed despite bad weather as the competition on the route was intense¹³.

In 1994 a German Ro-Ro ferry sank with the loss of 852 lives. As with the *Herald*, the immediate cause was water ingress through the bow door, due in this case to poor quality maintenance, failure to secure vehicles which then crashed into the door and too high a speed for the prevailing weather. The vessel's builders objected to accusations that the vessel was badly designed, but if there had been baffles to prevent the water accumulating on one side, the disaster would not have occurred¹⁴. At least twelve other Ro-Ro ferries have sunk since 1953³.

Rømer *et al.*¹⁵ quote data on the probability of a fire, collision, etc., on a ship.

On the crossing used by the *Herald* it is now possible to avoid the hazard by using the channel tunnel.

References

- 1 Comfort, N., The Daily Telegraph, 3 October 1989.
- 2 Department of Transport, *MV Herald of Free Enterprise: Report of Court No 8074*, Her Majesty's Stationery Office, London, 1987.
- 3 Crainer, S., Zeebrugge Learning from Disaster, Herald Families Association, London, 1993.
- 4 Spooner, P., Disaster Prevention and Management, Vol. 1, No. 2, 1992, p. 28.
- 5 Isherwood, J.H., letter to The Daily Telegraph, 14 October 1987.
- 6 Ro-Ro Ferries and the Safety of the Travelling Public, Royal Academy of Engineering, London, 1997.
- 7 Quoted by McIlroy, J., The Daily Telegraph, 10 October 1987.
- 8 Kletz, T.A., Lessons from Disaster How Organisations have No Memory and Accidents Recur, Institution of Chemical Engineers, Rugby, UK, 1993.
- 9 Hewitt, P.D., letter to The Daily Telegraph, 13 October 1987.
- 10 Foy, D., Journal of the Royal Society of Arts, Vol. 136, No. 5377, Dec. 1987, p. 13.
- 11 Free Labour World, February 1993, p. 5.
- 12 Demaret, L. and Delorme, J., Trade Union World, No. 2, Feb. 2000, p. 10.
- 13 The Daily Telegraph, 15 January 1993.
- 14 Lloyd's Casualty Week, 27 June 1997, quoted in Disaster Prevention and Management, Vol. 7, No. 1, 1998, p. 62.
- 15 Rømer, H., Brockhoff, L., Haastrup, P. et al., Journal of Loss Prevention in the Process Industries, Vol. 6, No. 4, 1993, p. 219.
- 16 *Lloyd's Casualty Week*, 30 July 1999, quoted in *Disaster Prevention and Management*, Vol. 9, No. 4, 2000, p. 289.

Chapter 21 Some aviation accidents

Casualties in aviation are generally caused by involuntary vertical movement towards the ground.

Prospectus for shareholders in a fleet of airships1

This chapter applies the methods of layered accident investigation to some aircraft accidents and is based mainly on the detailed accounts in Stanley Spencer's book, *Air Disasters*². The accidents are summarised in Figures 21.1–21.9 (which should be read from the bottom upwards) and the text draws attention to the salient points. As we shall see, air crash investigators are much readier than people in industry to blame the pilots (or, in one case, the controllers) instead of looking for weaknesses in designs or procedures, hence the saying, 'If the crash doesn't kill the pilot, the inquiry will'.

21.1 The R101 airship disaster (Figure 21.1)

Britain's 1920s airship programme was planned to bring comfort and speed to air travel, unite the far-flung British Empire and bring prestige to the country. It ended disastrously in 1930 with the loss of the R101 and the forty-eight people on board.

The auguries were good. Between 1919 and 1930 all seven attempted crossings of the Atlantic by airship had been successful while 27 attempts to cross by aeroplane had resulted in 16 failures and 21 deaths. What therefore went wrong? Early flights showed that the weight of R101 was greater than expected and that the gas bags (lined with the intestines of oxen!) and their outer covering rubbed against the structure and became holed. Extensive modifications were necessary after which there was time for only one test flight (in perfect weather) before the planned prestige flight to India. The Air Minister, Lord Thomson, an airship enthusiast, had been appointed Viceroy of India, wanted to arrive there by airship and put a great deal of pressure on those concerned. 'I must insist on the

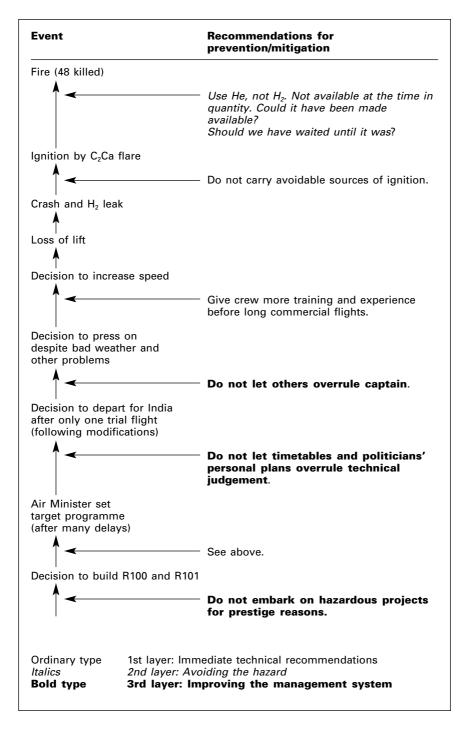


Figure 21.1 The R101 airship disaster 1930

programme for the India flight being adhered to as I have made my plans accordingly', he wrote. The Air Ministry's own inspector refused to issue a 'Permit to Fly' but was overruled.

Soon after the start of the maiden voyage one engine failed and the airship ran into strong gales and heavy winds. Even worse weather was forecast. The captain wanted to turn back but the 'officer in charge of the flight', a member of the staff of the Airship Works, persuaded him not to do so but instead to increase speed and pass through the bad weather as quickly as possible. This increased the stresses on the outer covering and gas bags, leaks occurred and the airship fell slowly to the ground. On impact a box of calcium carbide flares (which ignite on contact with water and can be dropped as flares when passing over the sea) hit the wet ground and ignited. The leaking hydrogen caught fire and soon the whole airship was alight. The forty-eight people killed included the Air Minister and senior members of the Ministry staff.

The official report³ was, by any standard, superficial. It merely said that the accident was due to loss of gas in bumpy conditions, compounded by a downdraught. Since every aircraft will meet bad weather sooner or later this was hardly an explanation.

At the time US airships were using helium instead of hydrogen but the supply was limited and none was available for export. National enthusiasm for the project and political pressure by the Air Minister for a success for the Labour government would have made it difficult to postpone the project until helium was available.

21.2 The Comet crashes (Figure 21.2)

The Comet, the first jet airliner, was another prestige project that ran into unexpected difficulties. The de Haviland Company realised that they could compete with US manufacturers only by innovating and they set out to develop an aircraft that would fly almost twice as fast and almost twice as high as existing machines. Despite the setback of three major crashes and several lesser ones, jet aircraft became the standard worldwide.

The story of the major crashes illustrates our reluctance to accept that anything is fundamentally wrong until the evidence becomes overwhelming. The first crash, in October 1952, in which no one was killed, and the second, in March 1953, a delivery flight, in which eleven people were killed, were blamed on pilot error. The first major crash, in India in May 1953, which killed forty-three people, was blamed on an exceptional gust of wind, so high that it would have endangered any aircraft. The wreckage was scattered over 2 square km. Pressure tests on a fuselage showed that stress concentrations at the corners of the square windows could cause fatigue failures but the test conditions were so extreme that they could not occur in flight.

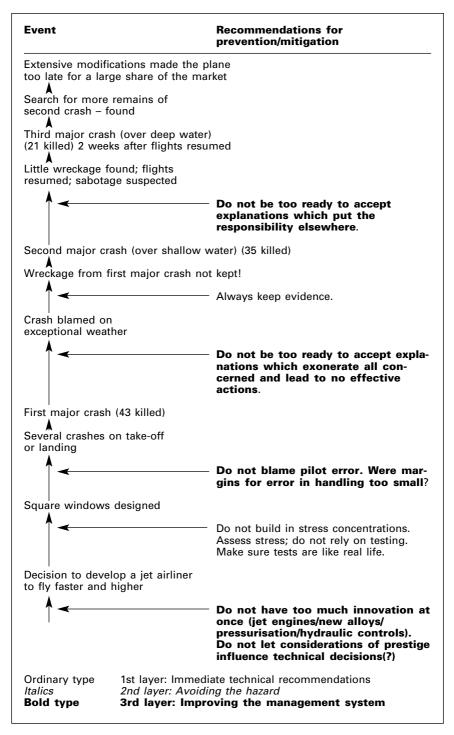


Figure 21.2 The Comet crashes 1953/4

The second major failure, in which thirty-five people were killed occurred over the sea near the Italian coast in January 1954. Again, many pieces of wreckage were spread over a wide area. Some of the wreckage was recovered but despite intensive investigations no cause could be found. Sabotage was suspected. Some minor changes were made, including fitting armour plating round the engines so that engine failure could be contained, and flights were resumed.

Two weeks later, in April 1954, a third Comet, with twenty-one people on board, disappeared over the Mediterranean. The water was too deep for recovery of the wreckage but more wreckage from the second major crash was recovered. This showed that fatigue cracks near the window corners had led to failure of the fuselage.

Why was this not spotted during the earlier tests on a complete fuselage? The fuselage had been treated as a pressure vessel and, as a safety measure, tested at a pressure above design, before the fatigue tests (using fluctuating pressures) started. This initial test relieved some of the stress and the subsequent fatigue tests were not like real life⁴.

In addition, de Haviland had not calculated the stress but relied on testing. The inquiry said that they could not be criticised for doing so, given the state of knowledge at the time.

It was 1958 before a new Comet, with oval windows, was ready for service. By this time the Boeing 707 and Douglas DC-8, both with longer range, were available and although the new Comet continued to fly for 25 years its rivals had the lion's share of the market.

21.3 The Munich crash (Figure 21.3)

In 1958 a British European Airways Ambassador aircraft, taking off from Munich airport, failed to clear the end of the runway and crashed into a house less than 30 m beyond the end. Of the forty-four people on board, twenty-three were killed, including eight players and four other employees of Manchester United football team.

The weather was bad. There were several centimetres of slush on the runway and some of the other planes taking off at about the same time had been de-iced. The captain of the British plane decided that this was not necessary and the German inquiry blamed the accident on his error of judgement.

At the time the effect of slush on acceleration was not fully understood or the runway might have been cleared. As evidence accumulated, from experiments and from reports by other pilots, that slush might have been responsible, there were calls for the inquiry to be re-opened but the German authorities refused. Finally, ten years after the accident a British Commission cleared the captain, who had survived. One of their witnesses was the first man on the scene after the crash; he had examined

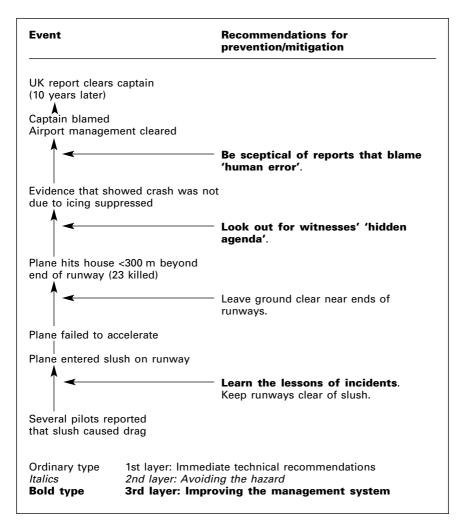


Figure 21.3 The Munich crash 1958

the wings and found no ice on them. He had not been called to the German inquiry, only someone who detected a patch of ice six hours later.

One of the lessons we can learn from the Munich accident, therefore, is the need to look, in all investigations, for hidden agenda. We all tend to blame other people and it is easy for manufacturers or, as in this case, airport managements, to blame the crew. It seems that in this case evidence was suppressed and key witnesses were not called though the airport management could have argued that, with the knowledge available at the time, they were justified in ignoring the slush. Self-protection of the sort that occurred at Munich is not only unjust; as it does not establish the cause of an accident, we cannot take action to prevent it happening again.

A somewhat similar accident occurred at Athens airport in 1979. The runway was coated with oil and rubber and the first rain for a long period had made it slippery. An aircraft overran and fell down a 4 m drop. For seven years pilots had been asking the airport to fill in the drop, without success. Nevertheless, the pilots were prosecuted for manslaughter and sentenced to imprisonment, but released on appeal.

21.4 The Trident Crash at Heathrow (Figure 21.4)

In 1972 a British European Airways Trident crashed soon after leaving London's Heathrow Airport. All the 118 people on board were killed. The triggering event was the sort of human error that is sooner or later inevitable. The underlying cause was a weakness in design.

Rear-engined aircraft such as the Trident are inherently liable to stall. The Trident was well supplied with automatic stall warning and recovery devices including a 'stick shaker' which shook the control column at an early stage and a 'stick pusher' which moved the control column forward, at a later stage. There were also various warning lights and pilot training covered the recognition and handling of approaching stalls. Protective equipment to prevent stalling, however, is inherently less satisfactory than a design which is less liable to stall. In addition, teething troubles had left pilots with the impression that the systems were unreliable.

The Trident wings were fitted with flaps and also with droops (on their front edges). If the droops were retracted too soon after take-off, the plane was liable to stall. Flaps were normally retracted first and the droops a few minutes later. On some occasions flaps were retracted sooner than usual and then the pilot, out of habit, would select the only lever available and inadvertently retract the droops at the time when he would normally retract the flaps. This had happened on at least two occasions but the pilots had recovered the situation. On the day of the crash they did not.

At the time many pilots were on strike and an inexperienced pilot was rostered as second officer. The captain had had a row with his colleagues before joining the plane and suffered a heart attack during take-off. With a combination of illness and inexperience the crew were unable to prevent the stall.

It is not helpful to say that the accident was due to human error, made worse by illness and inexperience. The error was a result of poor design. Designers should realise that operators cannot always perform perfectly and design accordingly. We all have days when, for one reason or another, we do not perform as well as we normally do.

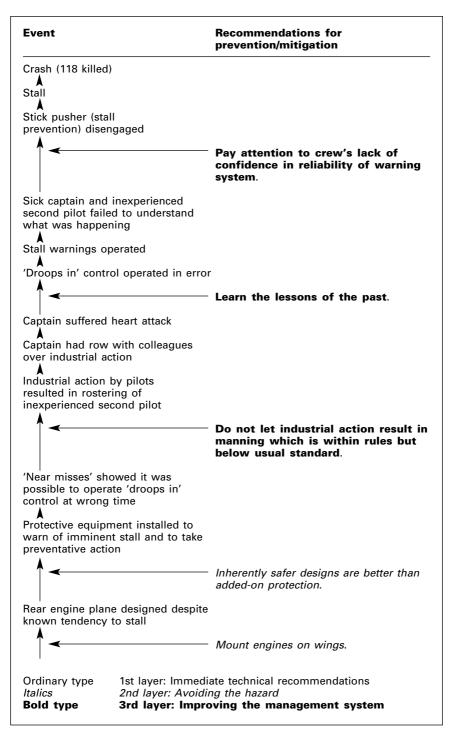


Figure 21.4 The Trident crash at Heathrow 1972

21.5 The Paris DC-10 crash (Figure 21.5)

The crash of a Turkish Airlines DC-10 near Paris in 1974 was the culmination of a long story of hushing up and patching up. By 1972 over a hundred reports of faults in the door closing mechanism of the DC-10 had been sent to the manufacturers, McDonnell-Douglas, who advised the airlines to fit more powerful actuators. They did not tell the US Federal Aviation Authority (FAA); they were not required by law to do so but manufacturers usually reported this sort of thing. Then, in 1972, a cargo door flew open during flight and a hole appeared in the floor of the passenger cabin (as the pressure in the cabin was higher than outside and the floor was not strong enough to withstand the difference).

The National Transportation Safety Board (NTSB), an advisory body, asked for further modifications, including a more foolproof design of closing mechanism. The FAA, weakened by politicians, made recommendations only and they did not go as far as the NTSB wanted. They did, however, ask for a peephole or viewing port by the door so that the man closing it could see if the catch was home. A diagram by the door told him what to look for. As in the last incident, protective devices did not remove the hazard; they merely allowed someone to check that the door was secure.

Because of an oversight by McDonnell-Douglas the modifications to a Turkish Airlines DC-10 were not completed correctly though the view port was fitted. This aircraft stopped in Paris on the way to London. British European Airways were involved in a strike and transferred many of their Paris–London passengers onto the Turkish flight; it left with 346 people on board. The cargo door was closed by a man who could not read English and did not check the view port. When the plane crashed everyone on board was killed.

21.6 The Zagreb mid-air collision (Figure 21.6)

This accident is an appalling example of the way some managements try to hide their own responsibility by blaming those at the bottom of the organisation who cannot pass the blame on to someone else.

In 1976 the control equipment at Zagreb airport was poor and the controllers were overworked. There had been thirty-two near-miss collisions in the previous five years. A relief controller was late arriving and the senior controller left his seat for eight minutes in order to look for him, leaving an assistant in charge of the section. As the result of a misunderstanding during the brief handover, compounded by a missing arrow on the screen which should have shown that an aircraft was climbing, two aircraft collided in mid-air with the loss of 176 lives.

All the controllers on duty were put on trial for criminal misconduct but all except the assistant were acquitted. He was sentenced to seven

Event	Recommendations for prevention/mitigation
Adequate modifications including floor strengthening made compulsory	
Crash (346 killed)	
Cabin floor collapsed	
^ ←	Strengthen cabin floors.
Cargo door oper	ned in flight
Cargo door of Turkish DC-10 closed by loader who could not read notice in English. View port not checked.	
^ ←	Do not rely on checking which may not be carried out.
	Inherently safer designs are better than added-on protection.
Modifications to DC-10 for Turkey incomplete and incorrect (maker's oversight)	
FAA, weakened by politicians, made recommendations only and these did not go far enough	
^ ←	
NTSB asked for further modifications including view port to check door is secure	
Cargo door opened in flight (June 1972)	
Modifications in hand but not complete	
FAA not told but airlines	
advised to increase actuator power Publicise problems.	
100 reports of problems with cargo doors	
A Design weaknesses in cargo doors	
^ ←	Use FMEA?
FAA NTSB FMEA	US Federal Aviation Authority US National Transportation Safety Board (advisory only) Failure Mode and Effect Analysis, a technique for assessing the results of failures.
Ordinary type <i>Italics</i> Bold type	1st layer: Immediate technical recommendations 2nd layer: Avoiding the hazard 3rd layer: Improving the management system

Figure 21.5 The Paris DC-10 crash 1974

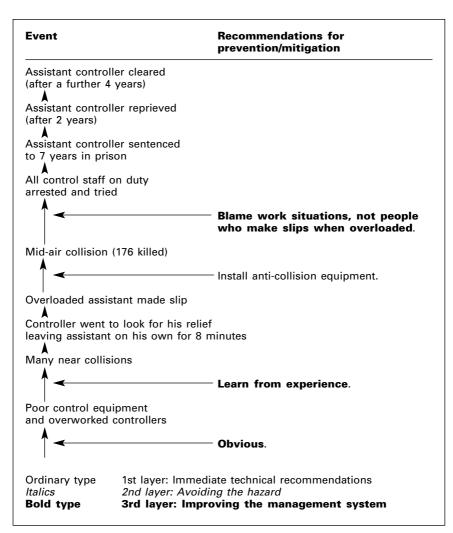


Figure 21.6 The Zagreb mid-air collision 1976

years imprisonment, halved on appeal. He was released after two years and in 1982 a re-convened investigation agreed that the assistant had been overloaded.

21.7 The Tenerife ground collision (Figure 21.7)

In March 1977 two 747 Jumbo jets collided on the ground at Los Rodeos Airport, Tenerife in the Canary Islands. Of the passengers and crew on the two planes 583 were killed and only seventy survived.

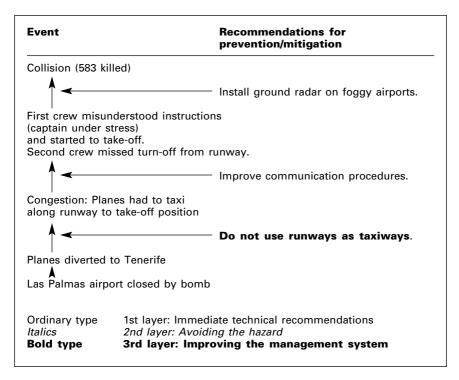


Figure 21.7 The Tenerife ground collision 1977

The main airport in the Islands, Las Palmas, had been closed following a bomb explosion and planes were diverted to Los Rodeos. The airport was congested and planes had to taxi along the runway to reach their parking or take-off positions instead of using the normal taxiway parallel to the runway. Fog made visibility poor.

Soon after Las Palmas was re-opened a KLM plane was waiting at one end of the Los Rodeos runway for clearance to take off for Las Palmas while a Pan Am plane was taxiing along the runway from the other end, intending to take a turn-off onto the taxiway. In the fog the Pan Am pilot missed the turn-off and continued along the runway. At the same time the KLM pilot misunderstood his instructions and started to take off. A message from the Pan Am pilot to the controller, 'OK, we'll report when we're clear', overheard by the KLM crew, did not register. The two planes collided about halfway along the runway.

Why did the experienced Dutch pilot misunderstand? According to Stewart²

...the flying environment, though for the most part routine, can place great strain on an individual...The Dutch crew had been on duty for almost 9% hours and still had to face the problems of the transit in Las Palmas and the

return to Amsterdam...The pressure was on to leave Los Rodeos as soon as possible and the weather did not help...Close concentration was required on the take-off as the clouds were again reducing visibility. At such moments the thought process of the brain can reach saturation point and can become overloaded. The 'filtering effect' takes over and all but urgent messages, or only important details of the task in hand, are screened from the mind. Radio communications, which were being conducted by the first officer, were obviously placed in a low priority in the minds of both pilots once the take-off had been commenced. The controller's use of papa alpha instead of Clipper [in addressing the Pan Am crew] – the only occasion on that day on which that identification was used – reduced the chances of registering that transmission.

Using the runway as a taxiway is obviously bad practice, particularly when crews cannot see whether or not it is clear, and was used only because the airport was overcrowded. Once again we see people trying to control a hazard by procedures which are subject to occasional but inevitable misunderstandings and mishearings, rather than avoiding the hazard (by sticking to separate runways and taxiways) or installing better control equipment (ground radar).

21.8 The Chicago DC-10 crash (Figure 21.8)

In May 1979 an engine fell off an American Airlines DC-10 while it was taking off from Chicago Airport. All 271 people on board and two people on the ground were killed. The immediate cause was fatigue cracking on an engine pylon flange. Checks showed similar damage on other DC-10s and also discrepancies in various clearances and failed or missing fasteners.

The story started in 1974 when pylon assembly was moved from one factory to another, skilled men were lost and quality fell. In 1975 the manufacturers, McDonnell-Douglas, asked the airlines to carry out certain maintenance work on the pylons. Instead of dismantling the engine *in situ*, as recommended by the manufacturers, American Airlines, amongst others, removed the pylon assembly as a whole using a fork lift truck. This was cheaper and quicker though the manufacturers said they would not encourage the procedure. They did not specifically forbid it.

In 1978 a pylon flange failed on a Continental Airlines DC-10 during maintenance. A report on this incident was circulated to other airlines but it was camouflaged by the trivia of other incidents and did not make it clear that the failure was related to the method used for removing the pylon.

Following the 1979 crash the US Federal Aviation Authority grounded all DC-10s for five weeks while further examinations were carried out.

When an engine fell off in flight the power supply to various instruments and warning systems was lost, the pilots did not know that a stall was imminent and were unable to prevent it. Perhaps more redundancy in the power and warning systems was needed.

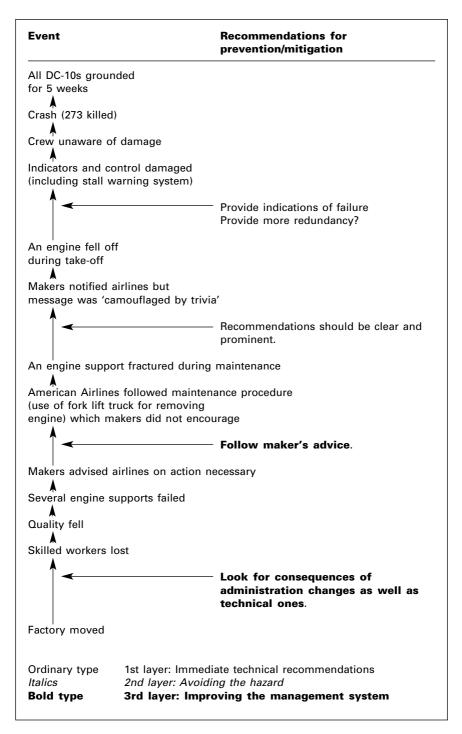


Figure 21.8 The Chicago DC-10 crash

21.9 The Mount Erebus crash (Figure 21.9)

Witnesses are sometimes reluctant to tell all they know and, as we have seen in Section 21.3, evidence is occasionally suppressed, but deliberate lying is rare. One of the few cases in which this undoubtedly occurred has been described by Peter Mahon, the judge in charge of the inquiry⁵.

An Air New Zealand plane set off on a sightseeing tour of Antarctica. Unknown to the captain and crew the destination waypoint to which the plane was flying on automatic control had been altered in the plane's computer. As a result the plane, which was flying at a low altitude so that the passengers could see the view, flew up the wrong valley and crashed into the rock wall at the end. All the 257 people on board were killed. The valley looked like the one the plane should have flown up. The pilot and crew had never flown on this route before but an experienced Antarctic explorer was on board, to describe the scenery to the passengers, and he failed to spot the error. The New Zealand regulatory authority had such confidence in the airline that they rubber-stamped everything proposed and did not query the use of inexperienced crews.

The crew did not see the approaching end of the valley, due to the wellknown phenomenon of white-out which makes near mountains disappear leaving what appears to be a distant horizon. By the time the low altitude warning sounded it was too late to avoid the ground ahead. There was no forward-facing ground proximity system, something that might have been considered for low level flying. However, the whole concept of a low level sightseeing flights was flawed, as it involved quite unnecessary risks.

The airline management tried to blame the captain, saying that he should not have flown so low, though every other flight had done so and the company's own newspaper made it quite clear that the flights took place at a low height. Mahon describes in fascinating detail how he gradually came to realise that he was being told 'an orchestrated litany of lies'.

21.10 Challenger

In January 1986 the US space shuttle *Challenger* was destroyed by fire soon after take-off and the crew of seven were killed. The prestige of NASA, the US National Aeronautics and Space Administration, suffered a serious blow, from which it took a long time to recover, and the US space programme was delayed for several years.

The story is summarised in Figure 21.10, though some of the events occurred simultaneously rather than in the order indicated. It started about 1970 when President Nixon decided to go ahead with the construction of a re-usable space shuttle. Unlike President Kennedy he was not a space enthusiast and decided to back a project that, he hoped, would bring him credit during his term of office, rather than a long-term project such as an expedition to Mars. About the same time many of the senior staff




Figure 21.9 The Mount Erebus crash

at NASA, who were political appointees, were changed, so that the organisation lost experience and continuity⁶.

NASA accepted the cheapest quotation for the design of the shuttle even though the casing would be made in parts. One of the four quotations was for a one-piece design, an inherently safer one as its integrity does not depend on additional pieces of equipment, seals, which are

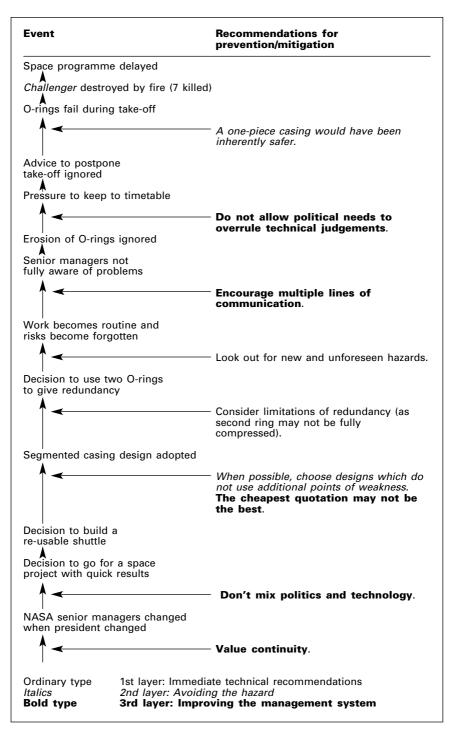


Figure 21.10 Challenger

inevitably weaker in nature than the parts they join. The failure of one of these O-ring seals led to the loss of *Challenger*.

Sections 21.4 and 21.5 described accidents which occurred because designers relied on procedures instead of removing a hazard. In the space shuttle they relied on equipment which was inherently weak.

Realising that the O-rings were weak features, the designers decided to duplicate them. However, this did not give them the redundancy they thought it would as one ring in a pair may be gripped less tightly than the other one⁷.

The first flights showed that the O-rings became eroded but this caused little concern among the senior management. Development of a new design, a 27-month programme, was started but meanwhile the old design continued in use, for several reasons⁷:

- Many years of success had dulled the feeling that space travel was a risky enterprise; it had become almost routine: the *Titanic* syndrome: 'We don't need lifeboats as the ship can't sink'.
- There was pressure to cut costs and keep to programme.
- Senior managers were not fully aware of the problems, a statement they often make after an accident. 'If I had known what was happening I would have stopped it.' This is no excuse. Managers should not wait to be told of problems but should find them out for themselves.

NASA was a structured organisation in which people reported problems to their bosses but felt they could do nothing if their bosses ignored the problems; they did not want to risk their reputations by going directly to more senior managers. The fault lay with the culture, which is, of course, the responsibility of senior managers. It is fatal to rely solely on one's immediate subordinates and formal lines of communication for information; every manager should tour his parish and chat to people at all levels.

Finally, on the day before the fatal launch several engineers urged that it should be postponed as the temperature was below freezing and the Orings would be brittle and more likely to fail. They were overruled, for the same three reasons. Several writers have suggested that the pressure to keep to programme came from President Reagan, as he was due to make a State of the Union Message later that day and would have liked to report a successful start to the flight. However, it is equally or more likely that the senior staff at NASA *thought* they were being pressured.

After the accident many of the engineers who had opposed the flight were punished while the managers survived. The company who had designed the shuttle earned extra payment for redesigning it.

References

¹ Quoted by Green, M., *The 'Peterborough' Book*, David and Charles, Newton Abbot, UK, 1980, p. 3.

- 2 Stewart, S., Air Disasters, Ian Allan, London, 1986.
- 3 The official report in the R101 Airship Disaster was reprinted by the Stationery Office in 1999.
- 4 Taylor, D.A.W., *Design for Safe Operation Experimental Rig to Production*, Symposium Proceedings No 5, Institute of University Safety Officers, 1985, p. 4.
- 5 Mahon, O., Verdict on Erebus, Collins, Auckland, New Zealand, 1984. For shorter accounts see reference 2, p. 172 and Shadbolt, M., Readers Digest, November 1984, p. 164. For the full story see Report of the Royal Commission to inquire into the Crash on Mount Erebus, Antarctica of a DC10 Aircraft operated by Air New Zealand Limited, Government Printer, Wellington, New Zealand, 1981.
- 6 Trento, J.J., Prescription for Disaster, Crown, New York, 1987.
- 7 Bell, T.E. and Esch, E., IEEE Spectrum, February 1987, p. 36.

Chapter 22 Invisible hazards

However little, since things were made, Things have altered in the building trade.

Rudyard Kipling, A Truthful Song

This chapter shows how hazards can remain hidden behind other equipment, unknown to those in charge.

22.1 A building collapse

In 1969 a single storey office building was constructed in Ashford, UK. It was 22.5 m long and 9.6 m wide and consisted of five bays divided by brick columns. The tops of the columns were connected by longitudinal steel girders which supported the roof beams. The walls were non-load-bearing and made from lightweight concrete blocks. The flat roof was surrounded by a low wall also made from lightweight blocks.

The following year it was decided to extend the building. The intention was to use the same method of construction and to extend the brick columns. However, the contractor demolished the wall round the roof but left the lower course of lightweight blocks in place and built the brick columns on top of them, as shown in Figure 22.1. Note that in addition the brick columns overlapped the concrete blocks which were only 100 mm (4 in) wide. This appalling construction was covered by brick cladding on the outside and plaster on the inside. No one knew about it except those who had built it.

The building gave no trouble until 1995 when it was decided to refurbish it. The structural engineer who was asked to design the refurbishment noticed that the brick columns were a little out of plumb. He also thought that the factor of safety in the design of the building was barely adequate and recommended the installation of additional steel columns half way between the existing brick ones. This was agreed. To insert the steel columns channels had to be cut in the concrete block walls. This disclosed



Figure 22.1 Reconstruction showing how the brick columns were supported on lightweight blocks (Reproduced with the permission of The Controller of Her Majesty's Stationery Office)

another piece of poor workmanship: there were no lintels above the wooden window frames. As the windows were to be replaced, it was decided to remove the whole of each wall. The wall in the end bay on the first floor was removed without incident. The first floor wall in the next bay but one was then removed. The men who removed it saw that the brick pillar was poorly supported and asked a bricklayer to look at it. A few minutes later most of the building collapsed, killing four men.

It seems that some of the column load was being shed into the panel walls and that their removal transferred the load back to the columns. This raised the stress in the lightweight concrete blocks in the base of the columns above their ultimate strength, causing one or more of them to fail. The collapse progressed catastrophically through the rest of the building, except for the bay at the far end where the panelling was more robust and gave some support, though it was not designed to do so.

The official report¹, on which this account is based, makes it clear that the removal of the panel walls should not have been structurally significant and that the structural engineer could not have foreseen that their removal would have reduced the stability of the building.

The report is very thorough but no attempt seems to have been made to identify the individuals responsible for the construction of the upper two storeys. We do not know whether the poor construction was due to gross incompetence or total irresponsibility. Construction must have extended over a period of many weeks – ten brick columns had to be built and covered up inside and out – so many people had an opportunity to see what was going on. Perhaps anyone who thought it looked odd assumed that the bricklayers knew their job. Compare the faulty pipe at Flixborough (Chapter 8) which many people must have seen before it failed.

The coroner's inquest returned four verdicts of unlawful killing but it was not possible to prosecute the company that extended the building in 1970 (it went into administrative receivership in 1994) as they had broken no law or regulation. If the building had been constructed after the Health and Safety at Work Act 1974 came into force the company and/or the responsible officials could have been prosecuted under Section 3 for failing to ensure, so far as is reasonably practical, the safety of people not in their employment.

The main recommendation of the report is that everyone involved in the extension, refurbishment or demolition of buildings, especially those built before 1970, should be on the look out for malpractice in design and construction. The fact that a building has stood for 25 years does not prove that it is safe and soundly constructed. A blind man can stand on the edge of a precipice for a long time before he takes a step in the wrong direction and falls off.

22.2 A more cautious approach

During my time in industry an old building of an unusual design was being used as a store. A civil engineer was asked to decide the safe load for the upper floor. He had never seen the design before and could neither find nor develop a method of estimating the safe load. He calculated the weight already stored, divided it by two and called that the maximum safe load

22.3 Other building collapses

In May 1968 part of the 22-storey Ronan Point block of flats in Newham, London collapsed. The building had no steel or concrete frame but had been made by lowering precast concrete floors and doors on top of each other. The floors and walls were the frame. A gas explosion on the 18th floor blew out an external wall in a corner of the building. A gauge pressure of 0.2 bar (3 psi) was all that was needed. With nothing to support them, the floors and walls above fell onto the floor below. This caused progressive collapse of the whole corner of the building. Fortunately this corner contained only living rooms; it was early in the morning and the rooms were empty so only five people were killed.

The underlying cause of the collapse was thus the inherently unsafe design, which contained no redundancy: remove one component and the whole lot collapses. The design could not be changed so extra angle brackets were fitted to the wall/floor joints and gas supplies were removed from the building.

There was, however, some evidence that poor construction had made the building even weaker than it need have been. This was confirmed when it was demolished 18 years later. Not a single joint was correct. Fixing straps were unattached; levelling nuts were not wound down, causing a significant loading to be transmitted via the bolts; panels were placed on bolts instead of mortar. But the biggest shock of all was the crucial load-bearing joints between floor and wall panels. Some of the joints had less than 50% of the mortar specified. In its place, quite literally, was rubbish: cigarette ends, tin cans, bottle tops, bits of wood, nails dust, everything you could associate with a building site².

A flat-roof building roof, built in 1970, collapsed because the beams supporting the roof failed. The beams were made from several components, which should have been glued together, but the glue was missing or too thin. In addition some fittings intended for use only during construction were used permanently. None of this was visible to the inspector who examined the building³.

While I was working on this Chapter a shopping mall in China collapsed, burying over a hundred people. According to a press report⁴, it had been built without a permit, the pillars were too thin and it had been built over a drainage ditch that was cemented over. When we read such accounts our reaction is, 'What terrible standards they have in other countries'. In the light of the other incidents above, is this attitude justified?

22.4 Other unseen hazards

- The immediate cause of the leak and explosion described in Chapter 4 was a badly made joint in a high-pressure pipe. Once the joint faces had been brought together it was impossible to see their condition. Following the explosion only those fitters who had demonstrated their competence at joint making were allowed to make the high-pressure joints. In addition, the joint faces were inspected before the joints were closed. At first all joints were inspected but as the inspectors gained confidence in the ability of individual craftsmen they inspected only a proportion.
- Non-return valves must, of course, be installed the right-way round if they are to function as required. There is usually an arrow on them but it is often not very prominent.
- Section 16.2, item A1 describes a similar situation. Section 16.3, item B3 describes a leak which occurred because a hole was cut in a pipe at the wrong point, welded up but not radiographed, and then insulated.
- Corrosion can occur beneath insulation. If equipment is insulated the supports and coverings should be designed so that rainwater is

excluded and any that nevertheless enters is not retained. Galvanising can prevent corrosion beneath insulation⁵. The insulation itself should not wick or absorb water or contain any corrosive contaminants⁶. Some of the insulation should be removed periodically to check for corrosion. The same applies to tanks that are mounded, that is, covered with sand or gravel instead of insulation.

• A tank was constructed with a flaw in one of the plates, about 2.4 m above the base. The tank was used for the storage of fuel oil that had to be kept warm and this prevented the flaw from propagating. Forty years later the tank was cut up, re-built on another site and used to store diesel oil at ambient temperature. Two years later the side of the tank opened up as if someone had pulled a zip fastener. Fifteen thousand tonnes of oil were spilt of which 3000 tons entered a river and disrupted supplies of drinking water for a week.

The owner of the tank and the contractor who moved it were strongly criticised in the official report⁷. They did not cut up the tank along the old welds but close to them, they did not radiograph all the T-joints (the flaw was close to a T-joint and would have been detected), and they did not realise that the original welding and the grade of steel were not up to modern standards. Like the men who built the temporary pipe at Flixborough (Chapter 8) they carried out work for which they lacked the necessary qualifications and they did not realise it was beyond their ability.

• Furnace tube failures are usually the result of overheating the tubes, often months or years beforehand. The tubes are usually designed for a life of 100 000 hours (11 years). Suppose the design temperature is 500°C:

If the tubes are operated at 506°C they will last 6 years.

If they are operated at 550°C they will last 3 months.

If they are operated at 635°C they will last 20 hours.

Failure will be by 'creep' – the tube will expand, slowly at first and then more rapidly, and will finally burst. Creep cannot be detected until its later stages but, nevertheless, once a tube has been overheated some of its creep life has been used up and however gently we treat the tube afterwards the lost life can never be recovered.

If we can get more output from a compressor or distillation column, then we are free to do so. But if we get more output from a furnace by overheating the tubes we pay for it later. We should not re-use old pipe or other equipment unless we know its history. Apart from creep it may have used up some of its fatigue life or been exposed to substances that can cause stress corrosion cracking or other forms of corrosion.

• In 1909 a concrete wall 1.4 km long was built to raise the water level in Llyn Eigiau in North Wales by 6 m. According to the design, the wall should have extended 1.8 m into the clay on which it was built but the contractor for part of the work sank the wall only 0.5 m into



Figure 22.2 Part of the Llyn Eigiau concrete dam today. The broken end has been straightened

the clay. Those who examined the wall afterwards could not, of course, see this. In 1925 the reservoir was full and overflowing. The clay underneath a section of wall was washed out leaving the wall hanging as a bridge over a gap 18 m wide and 3.5 m deep. A flood of water caused the Coety dam, 90 m below, to fail and the combined waters destroyed a hamlet about 300 m below^{8,9} (see Figure 22.2).

The immediate triggering event was probably the drying out of the clay during a hot summer but the underlying causes were the failure of the contractor to follow the design and the failure of the designers and owners to inspect the work during construction. Sections 13.6, 13.7 and 14.4 describe other dam failures.

References

- 1 Health and Safety Executive, *Collapse of a Three-storey Building*, HSE Books, Sudbury, UK, 1999.
- 2 Wearn, P., Collapse: Why Buildings Fall Down, Macmillan, London, 1999, Chapter 6.
- 3 SCOSS (Standing Committee on Structural Safety), Bulletin, No. 4, Nov. 2000, p. 4.
- 4 Sunday Times (Singapore), 3 Dec. 2000, p.1.
- 5 Goodwin, F. E., Chemical Engineering Progress, Vol. 96, No. 11, Nov. 2000, p. 23.
- 6 Goldberg, L., Chemical Engineering Progress, Vol. 96, No. 3, March 2000, p. 63.
- 7 *Report of the Investigation of the Collapse of Tank 1338*, Commonwealth of Pennsylvania Department of Environmental Resource, Harrisburg, PA, June 1988.
- 8 Engineering, Vol. 122, 15 Oct. 1926, p. 484 and Vol. 124, 5 Aug. 1927, p. 177.
- 9 Jones, E. and Gwyn, D., Dolgarroy An Industrial History, 1989, Chapter 6.

Chapter 23 Signals passed at danger

Over the last twenty years we have learned much more about the origins of human failure. We can now challenge the commonly held belief that incidents and accidents are the result of a 'human error' by a worker in the 'front line'. Attributing accidents to 'human error' has often been seen as a sufficient explanation in itself and something which is beyond the control of managers. This view is no longer acceptable to society as a whole. Organisations must recognise that they need to consider human factors as a distinct element which must be recognised, assessed and managed effectively in order to control risk.

Health and Safety Executive¹

In 1900 the driver of a Great Western train did not notice that a distant signal was at caution, that is, it was warning him that he would have to stop at the next signal and should slow down in readiness. He did not brake until he saw the stop signal. By then it was too late to prevent a collision with the train in front which was standing in the station at Slough. Trains travelling at speed could, even then, take the best part of a mile to stop.

In 1906 the railway company started trials of a system that gave the driver an audible as well as a visible warning of the indication of distant signals. A bell indicated that the distant signal was clear and therefore the following signal was at proceed; an alarm indicated that the following signal was at stop and that it was necessary to slow down in readiness². Audible signals, unlike visible ones, are less likely to be missed if the driver looks elsewhere for a moment or visibility is poor.

The system was gradually extended to all signals on all Great Western main lines and developed so that the brakes were automatically applied unless the driver intervened. Some other railway companies installed similar systems but they did not cover the whole of British Railways until the 1960s, well after nationalisation in 1948.

In the meantime a number of other Signal Passed At Danger (SPAD) incidents occurred. In 1923, at Aisgill on the Midland railway main line

between Carlisle and Leeds, the driver of an express passenger train came to a halt on a hill as the result of a heavier load than usual and poor quality coal. He had asked for assistance from a banking engine before leaving Carlisle but none was available. The driver of the following train was distracted by problems with his engine. It was night-time and he was further along the line than he thought. He missed the distant and stop signals that protected the failed train, and ran into it. The gas lighting set fire to the wooden coaches and 14 people were killed.

The driver of the second train was prosecuted but received only two months imprisonment, a light sentence by the standards of the time, and was not dismissed. After a delay caused by the First World War the railway company installed a system similar to the Great Western one. As we shall see, after a SPAD has caused an accident there is a gut reaction to blame the driver rather than blame the railway company for not installing the equipment that might have prevented it. In the present case another contributing factor was the strictness with which the railway company punished delay. This led to drivers being more afraid of late running than of breaking safety rules^{3,4}.

The standard automatic warning system (AWS) introduced in the UK during the 1950s and 1960s was similar to that developed by the Great Western Railway, though with faster trains two distant signals (double amber and amber) are now required (except on quiet branch lines). There is no distinction between stop and caution signals and every signal can display green, double amber, amber or red aspects. If a signal is at red, the one before it is amber, and the one before that is double amber. A bell sounds in the cab if a signal is green and a hooter if it is double amber, amber or red. If the driver does not cancel the hooter, the brakes are applied automatically. It is, of course, possible for the driver to cancel the hooter and take no further action and if the train is already going slowly this may be the right thing to do.

Despite the AWS, SPADS still occur. Before discussing the reasons for them, let us look at the treatment of other drivers who passed a signal at danger, were involved in an accident but survived. Many, of course, do not, as the driver is the most exposed person and is often killed. It should be obvious to everyone, though it is not, that no driver would ever deliberately relax his attention.

23.1 Blaming the driver⁵

In 1957 at Lewisham, near London, a driver drove past double amber and amber signals in dense fog and did not brake until he saw the red signal. His train collided with the train in front and 90 people were killed. He was prosecuted for manslaughter but the jury failed to agree and he was acquitted. As a result of this accident British Rail extended the use of the AWS.

A similar collision occurred at Eastbourne in heavy rain in 1958 and again the driver was prosecuted. In his summing up the judge said that it was possible for the grossest negligence to cause no damage at all while a slight degree of negligence might cause the gravest damage. It would not be right, he said, to visit the consequences of this misfortune upon someone who made a mistake, merely because someone died as a result. The driver was acquitted and the judge said to him, 'Do not worry for the rest of your life over this ordeal. We all make mistakes. I make many myself' (see Appendix 2, item 4).

In 1973 at Kidsgrove a goods train went past three red signals and collided with another train. The second man who was driving was killed but the driver survived and, as the man in charge, was prosecuted for manslaughter. He was acquitted on this charge but found guilt of endangering life and given a conditional discharge.

In 1975 at Nuneaton excessive speed on a line subject to a temporary speed restriction caused a derailment and six people were killed. The light on the warning board had gone out and the driver assumed, he said, that the speed restriction had been lifted. He was prosecuted for manslaughter and acquitted. Following this accident AWS equipment was fitted alongside speed restriction warning boards.

At Purley in 1989 a driver did not brake unto he saw the red signal. He ran into the rear of the train in front, killing five people. Five SPADS had occurred at this point since the signalling was changed five years before and after the accident a 'repeater' signal was installed to improve the visibility. This suggests that the layout was accident-prone. Nevertheless, the driver was prosecuted for manslaughter and found guilty. He was sentenced to 18 months imprisonment, reduced to four on appeal of which two were actually served. There seems to be no reason why he should have been convicted when other drivers were not and a very good reason why he should not have been. According to Hall⁴, the driver 'was the unlucky victim of the media-inspired thirst for vengeance, the feeling that "someone must pay", which followed in the wake of a number of very serious transport disasters...'

The driver involved in a SPAD at Watford in 1996 was more fortunate. He was acquitted of manslaughter on the grounds that there had been other SPADs at the same location so there must be something wrong with the layout, there was an overload of information and the overlap after the red signal was shorter than normal, 162 yards instead of 200. (The overlap is provided in case a driver misjudges the degree of braking required and runs past a red signal. This is technically a SPAD but rarely a hazardous one. Unfortunately statistics on SPADS do not always make it clear whether or not overruns within the overlap are included.)

At Southall in 1997 a SPAD caused the death of seven people. The AWS was not working. A driver accustomed to work with AWS may well be more likely to miss a signal than one who normally drove without it. Nevertheless,

the driver was charged with manslaughter but the prosecution offered no evidence and he was acquitted. The railway company was prosecuted and fined.

This brief survey of SPADs shows that:

- the police and the prosecutions service did not seem to learn from experience which prosecutions were unlikely to succeed.
- the police and the prosecution service seemed unable to realise that no driver, except a suicidal maniac, would knowingly drive into the train in front. They did not realise that everyone has unavoidable lapses of attention from time to time which cannot be prevented by threats of punishment or by telling people to be more careful and that therefore we should look at ways of reducing SPADs by modifying tracks, signals and trains. Blaming 'human error' diverted attention from what could be done by better engineering.
- juries showed more understanding of human nature than the police.

I have written in the past tense as these attitudes seem to be changing (see the quotation at the beginning of this Chapter).

The report on the Southall accident^{6,7} recommended that an expert body such as the Railway Inspectorate, not the police, should in future direct investigations into railway accidents (unless terrorism or vandalism are suspected).

23.2 Reducing SPADS by better engineering etc.

In some cases we could improve visibility. About two-thirds of SPADS occur at signals where they have occurred before⁸, thus indicating that these signals are probably more accident-prone than the drivers. At Purley, for example, as just described, visibility was poor. In other cases signals have been confused with other signals. (Similarly, an 'Accident Spotlight' issued by a police force gave a diagram of a road junction where seven accidents had occurred in the past year and then said, 'Principal cause; road user error'. People can be so blinded by their preconceptions that they cannot see the obvious.)

In some places there are so many signals that a driver may read the wrong one. If the following signal is visible and green the driver may 'read through' and see only that one. A risk assessment now has to be carried out when several SPADS have occurred at the same location and changes made if it is reasonably practicable to do so.

Most SPADs, over 99%, do not result in accidents⁹. When one train is following another down a line the first train is usually well ahead. SPADs are most likely to result in an accident when there is a conflicting movement, that is, one train has to cross the path of another¹⁰. Such movements are inevitable at junctions, unless one line is bridged over

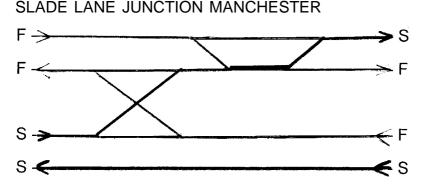


Figure 23.1 An example of railway track which requires conflicting train movements. The layout has now been changed. F = fast, S = slow

another, an expensive solution, and at terminal stations, but there are also many unnecessary conflicts. Figure 23.1 shows an example.

More could be done to give drivers aids such as diagrams of little-used alternative routes at complex layouts and training on simulators¹¹.

23.3 Reducing SPADS by better train control – Probabilities and costs

Many recent SPADS, including the most recent of those described above, have occurred on lines that are fitted with the AWS. On busy commuter lines signals are rarely green and are usually yellow or double yellow. The driver cancels the AWS hooter but takes no action as the train speed is already low. This can become automatic and the driver may then cancel the hooter unthinkingly without further action on an occasion when he ought to slow down. This became increasingly common during the 1980s and in 1986 the Chief Inspector of Railways, in his Annual Report for 1985, asked British Railways to consider a form of automatic train protection (ATP) which could not be cancelled by the driver and which would automatically apply the brakes in time to prevent the train passing a red signal. Some of the railway companies were investigating this as far back as 1922 but the work was abandoned when the government regrouped the railways into four companies². In 1989 British Railways agreed to install ATP during the next ten years.

However, the cost turned out to be excessive and the government refused to authorise the cost. Ten years later, no changes had been made and Railtrack, the now privatised successor to British Railways, agreed to adopt a simpler system than that originally proposed. In the Train Protection and Warning System (TPWS), as it is called, the speed of a train is measured. If it is approaching a danger signal, a buffer stop or a speed restriction too rapidly the brakes are applied automatically. They are also applied if a train passes a signal at danger, whatever the speed. (Unofficially, TCPS has been called ATP-Lite.) In August 1999 the government approved regulations requiring TPWS to be fitted to 40% of the track by the end of 2003. It should prevent about 70% of the SPADs and reduce the severity of accidents resulting from the others.

Most SPADS occur to drivers with previous good records and long experience who are unable to explain why they did not see the red or amber signals. A few drivers have been involved in several SPADS and in these cases their suitability should obviously be questioned. According to one report, one in five of the drivers who have been involved in a SPAD has been involved in an earlier SPAD in the previous ten years¹². However, this information is meaningless unless we know the proportion that would be expected by chance.

Some years ago I estimated that SPADS occur on average about once every 10 000 times a signal at stop is approached¹³. A recent estimate is once in 17 000 signals at stop approached¹¹. An average of one error in 10 000 operations is about the lowest failure rate that we can expect from anyone. Thus the best typists make about one error in every 10 000 key depressions. (My error rate is nearer one in ten.) We should not blame people for infrequent errors of this sort. The human machine is incapable of anything better.

The railway managers who for so long resisted the installation of first the AWS and later ATP were not, of course unconcerned about safety. At worst they did not understand the nature of human error. At best they decided that more lives would be saved if the railways' resources were spent in other ways.

The decision not to proceed with the original ATP system was taken after estimates showed that the cost was equivalent to £14M per life saved. For the TPWS the figure was $\pounds 2.75M^{10}$. For comparison, the Health and Safety Executive suggest that in carrying out cost-benefit analyses the value of a life should be £1M, but more if is there is a high level of aversion to the risk¹⁴. In practice much higher sums are often spent, up to hundreds of millions of pounds to make small discharges of radioactivity even smaller. On the other hand the National Health Service is unwilling to spend more then some tens of thousands of pounds¹⁵.

The accident at Ladbroke Grove in 1999, in which 30 people were killed, showed that more people could be killed as the result of a SPAD than previously thought. The estimate of £14M is therefore too high and a Public Inquiry has recommended the installation of ADT^{16} .

A report commissioned by the government recommended trials of a development of TWPS that make it possible to convert it to the fully effective European system of protection similar to ATP⁹. This will also give greater flexibility and track capacity and may be commercially justified¹⁷.

23.4 The Southall railway accident

The official report on this accident, already mentioned⁶, brings out very clearly that a momentary lapse of concentration by the driver was only one of the events that led to the accident and that many other people could have prevented it.

On 19 September 1997 a high-speed train with a power car at each end left Paddington railway station in London for Swansea. As a result of inadequate supervision at the maintenance depot the AWS system on one power car was not working. As it was the rear car this did not matter. At Swansea no attempt was made to repair the EWS or to turn the train on a triangle so that the faulty car would still be at the rear on the return journey. The train left on the return journey with the faulty car leading and without the AWS working. The signalmen should have been told but were not. The train was fitted with the ATC equipment, which was being tried out on the line to Paddington, but neither of the two drivers had been trained to use it.

At Southall, near the end of the journey, the driver missed the double amber and amber signals. Perhaps something distracted his attention; perhaps he momentarily lost concentration (the report uses the term micro-sleep); perhaps he was packing his bag. The driver saw the red signal and braked, but it was too late to prevent the train hitting a goods train that was crossing the line.

Underlying these various immediate causes was the fragmentation of the railway following privatisation, which led to a host of new contractors, train operating companies and individuals, some with little or no previous railway experience, working on the railways. There was no shortage of systems or paper-work but all systems can do is harness the knowledge and experience of people. Without knowledge and experience, systems are an empty shell, a message brought out by many of the incidents described in this book.

23.5 Signalmen's errors

Signalmen, like drivers, also make errors and this has led to some serious accidents in the past, including Britain's worst railway accident, at Quintinshill, just north of the Scottish border on the London–Glasgow line, in 1915. The 226 people killed included many soldiers. The signalman, who had just come on duty, forgot that a train was standing outside the signal box though he had travelled to the signalbox on it and it could be seen through the window. The signalman accepted a troop train, which ran into the stationary one. A minute or so later a train on the other line ran into the wreckage. The wooden coaches caught fire and many of those who survived the first crash were burnt to death¹⁸.

The signalman who had just gone off duty had omitted to tell the next signalman down the line that a stationary train was blocking the track. It was wartime and soldiers had been killed so it is not surprising that both signalmen were sent to prison.

Accidents such as this, the commonest cause of signalmen's errors, can be prevented by track-circuiting: the presence of a train on the line completes an electric circuit which automatically sets the signal controlling the entry to that section of line at red. As a result, accidents due to signalmen's errors are now very rare. However, an accident similar to Quintinshill, though without serious consequences, has occurred on a track-circuited line. Again, a signalman forgot that there was a train standing on the line. He could not see it, it was too far down the line, but it was shown on the illuminated diagram in the signal box. The track-circuiting prevented him releasing the signal but he then assumed that the trackcircuiting was faulty and gave the driver of the following train a green hand signal¹⁹.

References

- 1 Health and Safety Executive, *Reducing Error and Influencing Safety*, HSG 48, HSE Books, Sudbury, UK, 1999.
- 2 Hall, S., Danger Signals, Ian Allan, London, 1987, Chapter 1.
- 3 Schneider, A. and Masé, A., *Railway Accidents of Britain and Europe*, David & Charles, Newton Abbott, UK, 1970, p. 49.
- 4 Hall, S., British Railway Disasters, Ian Allan, London, 1996, p. 167.
- 5 This Section is based mainly on the last reference and on Appleby, M., 'The Legal Implications of Human Error', *Proceedings of a Conference on Violations, Procedures and Human Factors*, IBC Global Conferences, London, 21–22 March 2000. The Railway Inspectorate reports on each of the accidents provide more detail.
- 6 The Southall Rail Accident Inquiry Report, HSE Books, Sudbury, UK, 2000.
- 7 Modern Railways, April 2000, p. 28.
- 8 SPAD Report for November 2000, Railtrack Safety and Standards Directorate, Dec. 2000.
- 9 Modern Railways, April 2000, p. 10.
- 10 Evans, A. W., Modern Railways, January 2000, p. 51.
- 11 Ford, R., Modern Railways, Dec. 2000, p. 45.
- 12 HM Railway Inspectorate, *Railway Accidents at Watford*, HSE books, Sudbury, UK, 1998, paragraph 130.
- 13 Kletz, T. A., *An Engineer's View of Human Error*, 3rd edition, Institution of Chemical Engineers, Rugby, UK, 2001, Section 2.7.
- 14 Health and Safety Executive, *Reducing Risks, Protecting People Discussion Document*, HSE, London, 1999, p. 35.
- 15 Kletz, T. A., *Hazop and Hazan Identifying and Assessing Chemical Industry Hazards*, 4th edition, Institution of Chemical Engineers, Rugby, UK, 1999.
- 16 Uff, J. and Cullen, W.D., *The Joint Inquiry into Train Protection Systems*, HSE Books, Sudbury, UK, 2001.
- 17 Davies, D., Ingenia, Vol. 1, No. 4, April 2000, p. 9.
- 18 Hamilton, J. A. B., Britain's Greatest Rail Disaster, Allen & Unwin, London, 1984.
- 19 Olver, P. M., Railway Accident: Report on the Collision that Occurred on 14th February 1976 at Chinley North Junction in the London Midland Region of British Railways, HMSO, London, 1981.

Longford: the hazards of following fashions

We had the experience but missed the meaning.

T. S. Eliot, Four Quartets

On 25 September 1998 a heat exchanger in the Esso gas plant in Longford, Victoria, Australia fractured, releasing hydrocarbon vapours and liquids. Explosions and a fire followed, killing two employees and injuring eight. Supplies of natural gas were interrupted throughout the State of Victoria and were not fully restored until 14 October. There was no alternative supply of gas and many industrial and domestic users were without fuel for all or part of the time that the plant was shut down.

The immediate cause of the disaster was the cooling of the heat exchanger far below its design temperature so that the metal became brittle. When the flow of warm liquid was restarted the stress caused the exchanger to fracture. However, as we shall see, the underlying causes went back a long way.

As at Piper Alpha (Chapter 17) the fire was fed through connecting lines to other units which were not isolated until many hours after the start of the fire.

24.1 The background

This chapter is based on the official Report¹ and on a book by Andrew Hopkins². The Report is commendably thorough. It describes the operator failings that led to the explosion but does not blame the operators, as reports in earlier time might have done, but shows how the operators' failings were the result of inadequate training and other management failures. In contrast, the weaknesses in design get less consideration. The book discusses the underlying causes rather than the immediate technical ones, analysing them in greater and greater depth, as I have tried to do in this book. It is an excellent example of layered accident investigation.

The purpose of the unit in which the explosion occurred, one of three on the site, was to remove ethane, propane, butane and higher hydrocarbons from natural gas by absorbing them in 'lean oil'. The oil, now containing light hydrocarbons and some methane and known as 'rich oil', was then distilled to release these hydrocarbons and the oil, now lean again, was recycled. The heat exchanger that ruptured was the reboiler for the distillation column. The cold rich oil was in the tubes and was heated by warm lean oil in the shell.

As the result of a plant upset the lean oil pump stopped and was not restarted for several hours. There was now no flow of warm lean oil through the heat exchanger and its temperature fell to that of the rich oil, -48°C. The Report describes in great detail the circumstances that led to the pump stopping but all pumps are liable to stop from time to time. There are many possible causes such as mechanical failure, loss of power supply, low level in the suction vessel and high level in the delivery vessel. All possible causes should be recognised and precautions taken. The precise reason why the flow stopped on 25 September 1998 is of secondary importance. Next time the pump will stop for a different reason. In this case one of the underlying reasons was the complexity of the plant. It had been designed to recover as much heat as possible and this resulted in complex interactions, difficult to foresee, between different sections. Whatever the reason for the pump stopping, the consequences of the interruption of flow were of major importance.

Equipment is, of course, designed to withstand the temperature (and other conditions) at which it normally operates. Today, it is often designed to withstand the temperatures that it can reach under abnormal or fault conditions. This was less common in 1969 when the plant was built. It was commoner then to rely on control and trip systems and operator intervention to prevent equipment reaching temperatures that could cause failure, either immediately or in the long term. (This has never been the case with pressure. For many years codes of practice, and often laws, have required vessels to be fitted with relief valves to protect them against high pressure. Note also that vessels are normally tested at 1.5 times their design pressure and are unlikely to fail until the pressure reaches several times design. The same vessels may be able to withstand only a small change in absolute temperature. This anomaly is discussed in my book on chemical engineering myths³.)

Many companies have examined their older plants to judge their fitness for purpose, including the suitability of the materials of construction. Some equipment is replaced so that it can withstand fault conditions. In other cases control and trip systems are improved, instructions revised or the need to avoid low temperatures emphasised in operator training. Esso, part of the US Exxon company, decided to carry out hazard and operability studies (Hazops) on all the old plants on their Longford site. Most of them were completed but the 1969 plant, the oldest on the site, was never studied. According to the official Report (p. 203), 'no satisfactory reason was given in evidence for its deferral or abandonment'. A Hazop would almost certainly have disclosed that the heat exchanger that failed could become too cold and would have led to a systematic examination of the ways in which this could occur and the actions that might be taken to prevent it. It would also have disclosed the need to provide better isolations in the connecting lines to the other units.

24.2 Ignorance of the hazard

Ice formed on the outside of the heat exchanger when the flow of warm oil stopped but no one realised that the low temperature was hazardous. Chapter 13 of the Report summarises interviews with the operators who were on duty. Despite long service they had no idea that the heat exchanger could not withstand low temperature and thermal shocks and that loss of lean oil flow was therefore hazardous. More seriously, some of the supervisors and even the plant manager, who was away at the time, did not know this. It was not made clear in the instructions. To quote from the Report, 'It is difficult to understand why operating procedures dealing with a lean oil absorption plant did not include any reference to the importance of maintaining lean oil flow in the operation of the plant. Plainly that was something that was fundamental' (p. 195).

The ignorance of the operators does not surprise me. When I was a plant manager in the 1950s the operators' understanding of the process was limited. Trouble-shooting depended on the chargehands (later called assistant foremen) and foremen, assisted by those operators who were capable of becoming chargehands or foremen in the future. In recent years I have heard many speakers at conferences describe the demanning and empowerment their companies have carried out and wondered whether the operators of today are really better than those I knew in my youth. At Longford they were not.

Esso claimed that the operators had been properly trained and that there was no excuse for their errors. But the training was 'competencybased' (pp. 192/3), that is, it emphasised the knowledge that the operators needed to do their job but paid too little attention to the understanding they needed to deal with unforeseen problems. However many instructions we write, some unforeseen problems will arise and operators should be given the understanding and skill necessary to diagnose the faults and decide on the actions necessary (see Chapter 11 on Three Mile Island).

The operators were tested after training but only for knowledge, not for understanding. For example, one operator was asked why a certain valve had to be closed when a temperature fell below a certain value. He replied that it was to prevent 'thermal damage' and received a tick for the correct answer. At the Inquiry he was asked what he meant by 'thermal damage' and replied that he 'had no concept of what that meant'. When pressed, he said that it was 'some form of pipework deformity' or 'ice hitting something and damaging pipework'. He had no idea that cold metal becomes brittle and may fracture if suddenly warmed (Hopkins, p. 18). Telling people only the minimum that they need to know to carry out their job sounds good. Why waste time and effort telling them more? The snag is that we don't know what we need to know until we know what there is to know. On the whole the more we know about our plant, the more effective we will be, in ways that cannot always be foreseen.

The ignorance of the supervisors and the manager is more surprising but similar to that described in Chapter 7 where there was ignorance of the pressure that the vessel could withstand.

24.3 Management re-organisation and its results

During the early 1990s two major changes were made to the Longford organisation. In the first, all the engineers, except for the plant manager, the senior man on site, were moved to Melbourne. The engineers were responsible for design and optimisation projects and for monitoring rather than operations. They did, of course, visit Longford from time to time and were available when required but, as at Flixborough (Chapter 8), someone had to recognise the need to involve them.

In the second change the operators assumed greater responsibility for plant operations and the supervisors (the equivalent of foremen) became fewer in number and less involved. Their duties were now largely administrative.

Both these changes were part of a company-wide initiative and were very much the fashion of the time. There was much talk of empowerment and reduced manning.

The Report concluded that, 'The change in supervisor responsibilities... may have contributed by leaving operators without properly structured supervision' (p. 198). It added, 'Monthly visits to Longford by senior management failed to detect these shortcomings and were therefore no substitute for essential on-site supervision'. Chats in the control room and elsewhere allow operators to admit ignorance and discuss problems in an informal way that is not possible when a formal approach has to be made to engineers at the company HQ. Empowerment can become a euphemism for withdrawal of support.

On the relocation of engineers the Report says that 'it appears to have had a lasting impact on operational practices at the Longford plant. The physical isolation of engineers from the plant deprived operations personnel of engineering expertise and knowledge which previously they gained through interaction and involvement with engineers on site. Moreover, the engineers themselves no longer gained an intimate knowledge of plant activities. The ability to telephone engineers if necessary, or to speak with them during site visits, did not provide the same opportunities for informal exchanges between the two groups, which are often the means of transfer of vital information' (p. 209). All this seems rather obvious but was not recognised beforehand. On one occasion when I was a safety adviser with ICI Petrochemicals Division I was asked to move my small department to a converted house just across the road from the Division office block. I refused as I felt that this would make contact with my colleagues a little bit harder as they would be a little less likely to drop into our offices.

Since Flixborough most companies have realised that changes to plants or processes should be studied systematically before they take place to identify possible consequences. Longford shows that organisational change should be examined in the same way. In the UK this is now required on major hazard plants by the COMAH Regulations⁴ and also on nuclear plants.

24.4 Safety in Exxon and Esso

Exxon has a high reputation for its commitment to safety and for the ability of its staff. Was Longford a small plant in a distant country that fell below the company's usual standards or did it indicate a fall in standards in the company as a whole? Probably a bit of both. Exxon did not require Esso Australia to follow Exxon standards and the Longford plant fell far below them. Exxon were fully aware of the hazards of brittle failure but their audit of Esso Australia did not discover the ignorance of this hazard at Longford. On the other hand, the removal of the engineers to Melbourne and the reductions in manning and supervision were company-wide changes. It also seems that in the company as a whole the outstandingly low lost-time accident rate was taken as evidence that safety was under control. Unfortunately, the lost-time rate is not a measure of process safety (see Appendix 2, item 12).

During the 1990s there was much interest in management systems and many papers on them at conferences. Some people, including, it seems, the Esso Australia managers, forgot their limitations. All that a system can do is harness the knowledge and experience of people. If the people with knowledge and experience have been downsized away (or removed to another location or transferred to administrative work) the system is an empty shell. Knowledge and experience without a system will achieve less than their full potential. Without knowledge and experience a system will achieve nothing.

The Report left me with the impression that the senior managers of Esso Australia at least had overlooked this obvious truth and followed the latest fashion. They regarded their operations management system as world class but the inquiry considered it complex and impenetrable (p. 200).

The quotation at the beginning of this chapter is true at two levels. The operators knew that the flow of lean oil had stopped and that the heat exchanger was cold but they missed the meaning of these observations. It was not their fault; they had been poorly trained and instructed. The managers experienced the changes in organisation but missed their meaning, the consequences that would follow them. Longford is a warning of the results of following management gurus without considering in detail the possible results at each site.

In contrast to most of the accidents described in this book, Esso blamed the operators for the accident and were unwilling to admit that the training, the re-organisation or any other management activity was responsible. The few cases in which managers tried to shift full responsibility on those responsible for the last link in the chain of event includes *The Herald of Free Enterprise* (Chapter 20), Chernobyl (Chapter 12), some aircraft accidents (Chapter 21) and, at one time but not now, railway signals passed at danger (Chapter 23).

24.5 Recommendations

The main recommendations of the official Report are:

- Esso should improve training, instructions, monitoring and supervision.
- They should assess the safe limits of operation of all the metal used on the plant.
- They should re-examine certain changes that had been made to the design of the plant, such as the ability to isolate and depressurise individual sections of the plant, to see if they could have any unfore-seen consequences.
- They should look for problems that could affect supplies as well as those that affect safety.
- All major hazard plants in Victoria should be required to produce a safety case similar to those introduced in the UK after Flixborough and in the European Community after Seveso (see Section 8.8 of this book).

Although the Report says that the changes in management were contributing factors to the accident, there is no reference to them in the recommendations. This may be because the Inquiry was told that these changes had been widespread throughout industry. Whatever the reason, the Inquiry missed an opportunity.

24.6 Similar problems elsewhere?

An article by Chris Green on the problems that beset Britain's railways following privatisation⁵ shows similarities to Longford. He writes:

The operating profession nearly became extinct in the 1990s when it was perceived as peripheral to the business-led railway. Operators (that is,

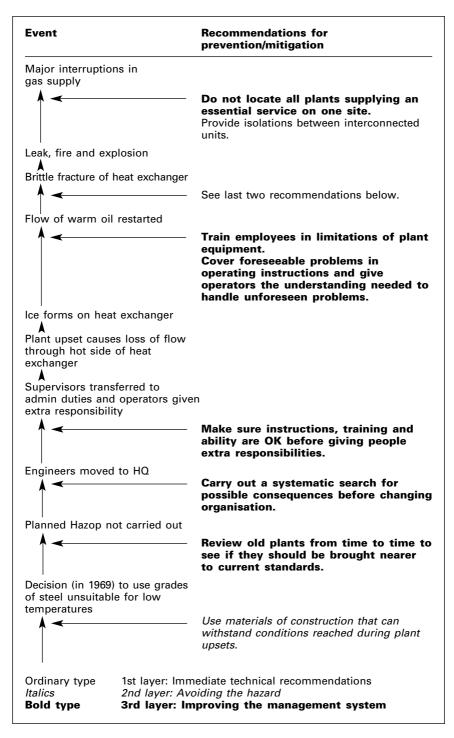


Figure 24.1 Summary of Chapter 24 - Longford

operating managers) became regarded by many as unfashionable, at worst unnecessary: many simply left the industry taking with them a wealth of experience about our unique production line...

Operations is rightly back in the Boardroom...

We can safely conclude that the rail industry has never had a greater need for a strong operating profession. The operators may not be at the centre of the business, but they are certainly at the centre of planning and delivering the product – and customers rate the quality of product delivery above all other aspects of the new railway...

I joined a railway in 1965 that was dominated by the operators to the exclusion of business direction and leadership, leading to expensive mistakes. But the reaction against these errors was too severe and we paid with declining performance and low staff morale. I believe that the 21st century will give the operators a second chance to show their worth as system planners and product deliverers.

There is an unfortunate tendency in some industries for senior managers who have no operating experience to regard operators as a group of peasants who simply turn a handle to make the product and that the success of the company depends only on those who design and market the products. This is not so.

References

- 1 Dawson, D. M. and Brooks, J. B., *The Esso Longford Gas Plant Explosion*, State of Victoria, Australia, June 1999.
- 2 Hopkins, A., Lessons from Longford, CCH Australia, Sydney, Australia, 2000.
- 3 Kletz, T. A., *Dispelling Chemical Engineering Myths*, 3rd edition, Taylor & Francis, London and Philadelphia, PA, 1996, Chapter 1, item 2.
- 4 Health and Safety Executive, Preparing Safety Reports Control of Major Accident Hazard Regulations 1999, Report No. HSG 190, HSE Books, Sudbury, UK, 1999.
- 5 Green, C., Modern Railways, July 2000, p. 51.

Chapter 25 The Gresford Colliery explosion

The person appointed (in charge of a large colliery) needs to be of strong character and able if necessary to resist those in control of the commercial side of the concern.

The report of the Court of Inquiry

... many colliery managers cannot be taught except by disastrous personal experience.

Peter Higson, District Inspector of Mines for West Lancashire and North Wales, in evidence to the Court of Inquiry

Early in the morning of 22 September 1934 an explosion occurred in Gresford Colliery, near Wrexham in North Wales, killing 253 men. Three more were killed during subsequent rescue attempts. At the time I was an eleven-year-old schoolboy living in Chester, about ten miles away, and I still remember the headlines in the newspapers, the collections for the bereaved and a special performance at the local theatre where artists performed without fee so that the takings could go to the fund. The following account is based on a book by Stanley Williamson¹. Page numbers refer to it.

25.1 The background

Though terrible, the disaster was by no means the worst in British mining history. It was surpassed at Senghenydd, also in Wales, where 439 were killed in 1913, at Oaks Colliery in Yorkshire in 1866 where 361 were killed, at Hulton Pit in Lancashire in 1910 where 344 were killed in 1910, at Albion in South Wales in 1894 where 278 were killed and at Abercwm, also in South Wales in 1878, where 268 were killed.

In the early days of mining, explosions of firedamp (methane) were small and caused comparatively few deaths. As mines became larger and more mechanised the amount of coal dust increased. As a result methane explosions set off secondary explosions of coal dust which caused far more damage and loss of life than the initial explosions. Some of the deaths may have been due to the direct effects of the explosions but most were the result of poisoning by carbon monoxide as there was usually insufficient air available to convert all the methane and coal dust to carbon dioxide. A major step forward was the discovery that addition of 50% stone dust to the coal dust could prevent a coal dust explosion. This became a legal requirement in 1920.

At first the coal mining industry regarded the presence of methane as inevitable, though the amount could be reduced by good ventilation, and tried to prevent explosions by deliberately igniting any gas that had accumulated before the start of the day's work. The invention of the safety or Davy lamp by Sir Humphrey Davy about 1825 should have resulted in a drastic reduction in the number of explosions but, unfortunately, many miners regarded the lamps with suspicion and refused to use them. They also failed to understand how they worked. Williamson relates an incident that occurred in 1869. A man was told not to go into a certain part of the mine without a safety lamp because gas had gathered in a pocket in the roof. He set off with a safety lamp in one hand and a naked light in the other and was killed by the resulting explosion. This was described as an accident due to disobedience but in fact it was due to a poor instruction and inadequate training. Many miners seemed to think that the Davy lamp in some way drove the methane away. We should always explain the reasons for rules.

In time increased importance was given to the need to remove methane by good ventilation. An Act of 1911 stated that, 'A place shall not be deemed to be in a fit state for working or passing therein if the air contains either less than 19 per cent of oxygen or more than 1 per cent of carbon monoxide'. The lower explosive limit is 5.3%.

To keep the facts in perspective, only 5% of the deaths in coal mines were due to explosions; 95% were due to mechanical accidents such as falls of roof and contact with machinery. But, as always, public reaction to the death of a hundred people in one go is always greater than the reaction to two deaths per week for a year.

25.2 The inquiry

The Chief Inspector of Mines was made Chairman of the official inquiry, an unfortunate choice as his department came in for much criticism. He was assisted by two assessors, one nominated by the Trades Unions and the other by the mine owners' organisation. As might have been foreseen, they failed to agree, and issued three separate reports.

The proceedings were dominated by Sir Stafford Cripps, the principal lawyer for the Trades Unions, one of the most successful barristers of the day and a rising star in the Labour Party. He had an outstanding grasp of detail and excelled at cross-examination. However, he had a political agenda and set out to prove that the accident was the result of a deliberate decision by the company to put profit before safety. All mining companies, he argued, were the same and nationalisation was the only way to prevent further disasters. More than any other man, he made sure that the coal industry was the first to be nationalised after the Labour party came to power in 1945. Largely as a result of his activity, the Inquiry, expected to take two weeks, lasted two years. This included a long recess in the hope that it would be possible to re-enter the section of the mine where the explosion occurred. It did not and the bodies of those killed were never recovered.

Cripps and many of those who gave evidence strongly criticised the manager. They made him out to be a wicked man whose willingness to disregard safety and follow the wishes of the owners was the direct cause of the disaster. In fact, he seems like the engineers at Aberfan (Chapter 13), to have been a decent man of modest ability who had been overpromoted and was not a strong enough character to resist pressure from the owners. He was in fact prosecuted and fined for a few minor technical offences, which had no bearing on the accident.

25.3 The reasons for the explosion

I have argued in many earlier chapters that many of the reports on the accidents described paid too much attention to the immediate triggering events and not enough to the underlying causes. In this case the immediate causes remained unknown as it was impossible to re-enter the damaged part of the mine and the bodies were never recovered. The report dealt only with the underlying causes. They were numerous and it is impossible to say how the responsibility was divided between the following:

Poor ventilation - the hazards of patch and mend

A major contributor was the poor ventilation which allowed gas to accumulate. The ventilation air followed a circuitous path round an extensive series of coal faces and in addition some was lost by leakage through the doors which isolated the earlier parts of the ventilation route from the later parts. To quote from Williamson (p. 126).

In April (1934) a small fall of rock temporarily blocked the airway. In May a much large fall of rock blocked it completely, causing it to be abandoned and replaced by three other roads, which were brought back into service after a long period of neglect and followed an extraordinary devious route back to the main return. This brought the air at one point to within four yards of the intake airway from which it was separated by only two doors, with the obvious possibility that the incoming air, already depleted by a long journey round the other districts, would simply slip through the doors into the return, by-passing 14s face (the site of the explosion) altogether. The three old roads which constituted this make-shift airway were in a bad state, much narrower and lower than when they had last been in use. Some time in June, men were put to renovate them and had completed the task by 15 September. By that time another fall had occurred at the top end of the face, and yet another section of old road had been brought back into service as a return airway.

A new under-manager started to cut a new, more direct airway but the job was abandoned as 14s face was approaching exhaustion. The opinion of the Chairman of the Inquiry was that work should have been stopped in 14s (and other districts) until the ventilation had been improved (p. 195).

Shot firing

There was a tradition of risky shot firing, that is, not checking the gas concentration before detonating the explosions that loosen the coal. To quote from Cripps (p. 136):

My conclusion. . is that shot firing in 14s district was carried on with little regard for the requirements laid down in the Explosives in Coal Mines order, and that the workmen were just as keen to get the shots fired speedily as those who were firing the shots were under the necessity of firing them quickly – if they were to get through their shift's work.

According to their evidence, there were many workmen who not only saw the deputies and shot firers breaking the law, but also assisted them in their offences. In such circumstances it was not likely that they would draw the attention of the Inspectors to these malpractices.

Whilst officials who do not obey the regulations have no excuse, workmen who aid and abet these officials cannot be held to be free from blame. They first take part in law-breaking and then, after an accident, turn round and blame those with whom they have acted in collusion.

Pressure to maintain output

In 1934 Britain was recovering from the 1929 recession, unemployment was high and there was great pressure to reduce cost. The principal owner was a strong and imperious character. From the opening of the colliery in 1909 until about 1932, the agent, who came between the owners and the manager, was a trained mining engineer, able to stand up to the owners, and the mine had a good safety record. When he retired he was replaced by the company secretary. The manager, a former miner, was now 'wholly at the mercy of the commercial and profit-conscious influences in the company... In the words of a later manager at Gresford, "in two years

the pit was raped" and the man in the middle, with no access to the board of directors, and sharply conscious that in the critical state of the industry spare managers were as plentiful as spare miners, was the not too efficient or forceful Bonsall' (p. 102).

Apathy

The miners did not exercise their right to inspect the pit though they had done so in 1914 when the pit was new. In many ways they were apathetic, non-co-operative and had a sense of helplessness. Only about 20% belonged to the trade union. The Chairman of the inquiry stressed in his report that Gresford was unfortunate in being without a strong union membership however little the management might have welcomed one: 'I believe that a well organised trade union, wisely directed, can be as potent an influence for promoting greater safety in mines as it is already in matters, for example, of wages and conditions of employment' (p. 180). There is no obvious reason for the apathy as in other parts of Britain, including South Wales, the miners' unions were well supported and powerful.

Buttie system

The pit was one of the few which still operated a 'buttie' system, that is, parts of the mine were operated by contractors who were paid so much per ton of coal and who engaged and paid the miners. In 1909 the Inspector of Mines for Lancashire and North Wales reported that North Wales had the worst accident record in the United Kingdom and laid the blame on the charter masters, 'who stand between the management and the general body of the miners, and prevent that close contact which tends to discipline and enforcement of better methods and precautions' (p. 159).

25.4 Conclusions

At first sight it might seem that an accident that occurred so many years ago has few lessons for the present day but in fact many of the lessons learned are still relevant.

Who has not at some time made a 'band-aid' repair until they had an opportunity to carry out a thorough job, and then let it drag on?

Who has not at some time questioned the need for expensive safety measures as the plant had a limited life?

Who (manager, supervisor or operator) has never turned a blind eye to rule-breaking or law-breaking and followed 'custom and practice'?

Who has never said, 'We have done it this way for years and never had an accident'?

Who has never been tempted to tip the balance between production and safety?

Who has never refused to carry out unsafe actions and not even protested?

Who has never neglected close contacts with the workforce?

Reference

1 Williamson, S., Gresford – The Anatomy of a Disaster, Liverpool University Press, Liverpool, UK, 1999.

Chapter 26 Green intention, red result

The way in which environmental controls are devised and applied is a matter of concern to the Health and Safety Executive. They must ensure compatibility with the way risks to employees from industrial processes are regulated.

David Eves, HSE Deputy Director-General¹

Chapters 1, 7, 8 and 14 and other publications^{2,3,4} have drawn attention to the unforeseen effects of changes to plants and processes (and more recently to changes in organisation⁵). They have emphasised the need to examine proposed changes so that we can foresee, and thus avoid, unwanted and hazardous side-effects. The changes were often made to improve safety but had the opposite effect. This chapter describes some changes made with the commendable purpose of improving the environment but which created hazards and also some new designs in which environmental considerations were put before safety ones. As far back as 1976 Bodurtha⁶ wrote, 'Explosions and fires are occurring with greater frequency with pollution control equipment'. His examples included the following:

- Reducing the excess air in a furnace in order to reduce the formation of oxides of nitrogen can increase the chance of going fuel-rich. An explosion may then occur when air is added.
- Collecting dusts to reduce pollution, and collecting them dry to avoid water pollution, has led to dust explosions.

26.1 Explosions in compressor houses

Chapter 4 described several explosions in enclosed compressor houses, explosions that could have been prevented by locating the compressors in the open air so that leaks were dispersed by natural ventilation. Many companies followed this policy⁷ but in recent years, as mentioned in Section 4.2, a number of compressors have been located in enclosed buildings in

order to reduce the noise level outside. The buildings are usually provided with forced ventilation but this is much less effective than natural ventilation and is usually designed for the comfort of the operators rather than the dispersion of leaks.

In New Zealand in 1986 I saw two plants in which the most up-to-date safety features were installed, with one exception: both had completely enclosed compressor houses. The plants had to meet stringent noise regulations and enclosing the compressors was the simplest way of complying. One of the plants was out in the country, there was not a house in sight and it seemed that the regulations had been made for the benefit of the sheep.

I saw a similar compressor house in the UK in 1991. The safety features verged on the extravagant, but the compressor was totally enclosed as the local authority had asked for a noise level of 35 dBA or less in the nearest houses, a few isolated farms. Driving home after the visit I passed streets of houses alongside the motorway where the noise levels must have been far higher, at a level which many people would find intolerable. Regulators are not always consistent.

One leak started, soon after an overhaul, when the nuts holding a compressor valve cover in place failed as a result of overtightening. The escaping gas blew out the doors and windows of the compressor house and the leak was ignited by electrical equipment. The explosion killed one person and destroyed one wall of the building⁸.

Another leak, mentioned in Chapter 4, occurred because a spiral wound gasket had been replaced by a compressed asbestos fibre one, as a temporary measure, seven years earlier. Once installed, the fibre gasket was replaced by a similar one during subsequent maintenance⁹.

An alternative method of reducing the noise radiation from a compressor is to surround it by a housing made from noise insulating material, and purge the gap between the compressor and the housing with a continuous stream of compressed air¹⁰.

26.2 Vent collection systems

Since the 1970s there has been increasing pressure to collect the discharges from tank and other vents instead of discharging them to atmosphere. The collected vapours are then burned or absorbed. Explosions are prevented, in theory, by keeping the concentration of vapour below the flammable limit or by inerting with nitrogen. However, the systems are inherently unsafe as the concentrations of vapour or nitrogen can easily change, as shown by the following incidents. References 11 and 12 describe others.

A fan collected flammable vapour and air from the vents on a number of tanks and distillation columns and fed the vapour/air mixture into a furnace as part of the combustion air. The system was designed to run at 10% of the lower explosion limit but when it was isolated from the furnace in error, the vapour concentration rose. When the flow was restored a plug of rich gas was fed into the furnace where it mixed with air and exploded; the flame propagated back up the vent collection system despite the presence of a flame arrester¹³.

Vapours from another plant were sent via fans to water scrubbers and then to atmosphere. Following pressure to reduce emissions the scrubbers were replaced by an incinerator. Most of the equipment was blanketed with nitrogen; one vessel was not blanketed but there were arresters in the lines leading to the incinerator. The nitrogen concentration was not measured. During reactor charging the fan speed was increased to prevent vapour escaping through open manholes, more air was sucked in and there was an explosion. The flame arresters were fouled with a rubbery residue after only five days use¹⁴.

At one time it was difficult to prevent the spread of explosions through vent systems as flame arresters were effective only when they were located at the ends of pipes. Now effective inline detonation arresters are available¹⁵. However, like all flame arresters they need regular cleaning; this is often neglected.

When tanks have been overfilled, liquid has contaminated other tanks through common vent systems and this has led to runaway reactions.

When recovery systems for petrol vapour were installed in the San Diego area there were over twenty fires in four months. The petrol vapour, mixed with air, was drawn off by a fan and passed over a carbon bed; the carbon was then steamed to recover the gasoline which was then burnt. In time the problems were overcome but it seems that the recovery systems were introduced too quickly and without sufficient testing¹⁶.

Vent collection systems can allow an explosion in one vessel to spread to others. The fire that destroyed a bulk storage facility at Coode Island, Melbourne in August 1991 spread in this way. There were no flame arresters in the pipework. Whatever the cause of the initial fire or explosion the vent collection system provided a means of spreading the fire from one tank to another¹⁷.

The carbon bed absorbers were probably the source of ignition as the heat of absorption can raise the temperature above the auto-ignition temperature of the vapour. These absorbers have certainly been responsible for many other ignitions^{18,19,20}. In one case a fire burned for three days and 2000 people were evacuated from their homes²¹. According to Martin *et al.*²² carbon absorption and catalytic incineration are not suitable for air streams containing more than 25% (in some cases 40%) of the lower explosive limit. As we have seen, streams that normally contain less than this amount may contain more after a plant upset.

Another explosion, probably ignited by a carbon bed occurred, in three low pressure storage tanks. Each contained about 800 m³ of crude sulphate turpentine, an impure recovered turpentine with an unpleasant smell and a flash point that can be as low as 24°C. It was moved into the tanks some weeks before the protective equipment was fitted²³.

To prevent the smell reaching nearby houses the vent gases were to be absorbed in a carbon bed. This was not kept wet, as instructed by the manufacturers, got too hot and probably ignited the vapour. The explosion occurred on the first day that the system was in full working order. During the day the oxygen content in the tanks was low but rose in the evening when the tanks got cold and air was sucked into them through the carbon bed. The common vent collection system allowed the ignition to spread from the carbon bed to the three tanks as the flame arrestors due to be fitted in the vent lines had not been delivered.

The explosion damaged three other tanks in the compound. One contained an acidic liquid and another an alkaline liquid. The two reacted and produced hydrogen sulphide. Incompatible liquids should not be stored in the same bund.

There was a fixed foam fire-fighting system on the tanks but it was unusable as the piping connection outside the bund had not been installed.

When the underground storage tanks at petrol filling stations are being filled the displaced vapour is now being returned to the tanker. Before the tanker is maintained it has to be gas freed. This is normally done by opening the manhole and sucking the gas out from the bottom of the tanker with an eductor driven by compressed air. With more petrol vapour in the tanker the flammable cloud is larger. In one incident it was ignited by a fired heater 5 m away. The flame flashed back and caused an explosion in the tanker. Subsequent calculations showed that the safe distance was 18 m²⁴.

Single vents as well as vent collection systems can cause problems. In 1984, at Abbeystead, Lancashire water was pumped from one river to another through a tunnel. When pumping was stopped some water was allowed to drain out of the tunnel and leave a void. Methane seeping from the rocks below accumulated in the void. When pumping was restarted the methane was pushed through vent valves into an underground valvehouse where it exploded, killing 16 people²⁵. It seems that the vent was placed in the pumphouse because the planning authority objected to any equipment that might spoil the view²⁶ (see Section 14.3).

A small factory recovered solvent by distillation. When the cooling water supply to the condenser failed hot vapours were discharged from a vent inside a building. They exploded, killing one man, injuring another and seriously damaging the factory²⁷. Vent pipes are designed to vent so this was not an unforeseen leak. It seems that the vent pipe was placed indoors to try to minimise smells that had caused some complaints (see Section 14.3).

26.3 Replacements for halogenated hydrocarbons

When the chloroflurocarbons (CFCs) were introduced they were welcomed as non-flammable and non-toxic refrigerants, solvents and propellants for aerosols and foam-blowing. Their effects on the ozone layer were first recognised in 1974 and their manufacture is now restricted to developing countries where it is being reduced but will not stop until 2010. Existing stocks may still be used. One of the replacements is CHF₂Cl (HFC22) which has only a twentieth of the effect on the ozone layer but is nevertheless due to be phased out in time. CF₃CH₂F (HFC134a) has no effect on ozone but is more expensive than the CFCs and has a greenhouse effect²⁸. There has therefore been a move back to flammable refrigerants such as butane and propane and to ammonia which is toxic and also flammable though many users do not realise this²⁹. The amount of refrigerant in domestic refrigerators and freezers is so small that hydrocarbons are not considered a hazard but there are substantial quantities in industrial and supermarket refrigeration systems. A news item in a magazine was headed *Ice cream with a conscience*. It praised a company for using hydrocarbons as the refrigerants in ice cream freezers but did not mention the flammability hazard³⁰.

A liquid chlorine tank was kept cool by a refrigeration system that used CFCs. In 1976 the local management decided to use ammonia instead. Some of the ammonia leaked into the chlorine and formed nitrogen trichloride which exploded in a pipeline supplied by the tank; six men were killed though the report does not say whether they were killed by the explosion or by the chlorine. Another explosion occurred while the contents of the tank were being drained into a pond filled with lime slurry³¹. The reaction between ammonia and chlorine has been well known for many years³² but was not known to the plant management nor did they make any enquiries.

In aerosols CFCs were replaced by butane (or a butane/propane mixture) fairly rapidly as some manufacturers already used it and it was cheaper. The result was a number of fires and explosions, summarised in reference 33. Did the changeover have to be made so quickly and with so little consideration of the hazards of handling butane? After one fire the company was prosecuted for failing to train employees in the hazards of butane, in fire evacuation procedures and in emergency shutdown procedures. These actions were, of course, not necessary or less necessary, when CFCs were used. According to the report³⁴, '...employees did not realise the significance of the white mist flowing out of the filling room across the main factory floor'. Following this fire HSE inspectors visited other aerosol factories and found much that could be improved. The manufacturers of the filling machines agreed to modify them so that they were suitable for handling butane. This, apparently, had not been considered before³⁵.

CFCs have also been widely used as cleaning solvents as they are nonflammable and their toxicity is low. Now flammable solvents are coming back into favour. A news item from a manufacturer described 'a new ozone-friendly cleaning process for the electronics industry' which 'uses a unique hydrocarbon alcohol formulation'. It did not remind readers that the mixture is flammable and that they should check that their equipment and procedures were suitable.

Halons, especially Halon 1301 (CF₃Br), have been widely used for firefighting. They were considered wonder chemicals when they were introduced as they are cheap, stable, leave no residue and are outstandingly effective as fire-fighting and fire-suppressing agents. Halon 1301 has a low toxicity and is suitable for use in total flooding systems. Alternative, though less effective, materials, such as fluorinated hydrocarbons, have been reviewed in references 36, 37 and 38. Let us hope there will not be a return to the widespread use of carbon dioxide for flooding rooms containing electrical equipment. If the carbon dioxide is accidentally discharged while someone is in the room they will be asphyxiated. Accidental discharge of Halon 1301 will produce a concentration too low to cause harm in the short time needed for people to leave the room. Of course, procedures require the carbon dioxide supply to be isolated before anyone enters the room but these procedures have been known to break down. In 1998 the accidental discharge of carbon dioxide in a US government laboratory killed one worker and resulted in life-threatening injuries to others³⁹.

Halon 1301 has been chosen for use in the Channel Tunnel between England and France. It is so much more effective than any available alternative that its use is considered essential if coach and car passengers are to be allowed to remain in their vehicles inside the train. The tunnel was designed on the assumption that they will do so⁴⁰. Halon 1301, of course, affects the ozone layer only when it is discharged (or leaks). This may be a price worth paying for its efficiency in saving life.

There is concern that flame retardants containing bromine will produce the bromine analogue of dioxin when burned. Little is known about its toxicity but the World Health Organisation has recommended that it should not be used where suitable alternatives are available. Let us hope that the lives saved by flame retardants will be taken into account in the debate⁴¹.

The harm caused by the hasty replacement of CFCs is nothing compared with that caused by the banning of DDT, the cheapest and easiest way to kill malaria-carrying mosquitoes. The number of cases of malaria in Ceylon (now Sri Lanka) in successive years has often been quoted:

Cases	Year	Comment
2 800 000	1948	No DDT
31	1962	Large-scale DDT programme
17	1963	Large-scale DDT programme
150	1964	Spraying stopped
308	1965	
499	1966	
3466	1967	
1 000 000	1968	
2 500 000	1969	

Malaria kills two million people every year. The alternatives to DDT are too expensive for sub-Saharan countries. We are putting damage to the environment before the lives of people in these countries⁴². Rachel Carson's *Silent Spring*, which started the anti-DDT campaign, has been responsible for many unnecessary deaths.

26.4 Some miscellaneous examples

- The petrol in the vapour space of a car's tank is normally above the upper flammable limit and cannot explode. In the United States some environmentalists are campaigning for the volatility of petrol to be lowered in order to reduce the amount of vapour discharged to atmosphere. This will lower the upper flammability limit, the contents of the tanks may become flammable, especially in cold weather, and could be ignited by any stray source of ignition⁴³.
- The burning of waste products in furnaces to save fuel and reduce pollution has caused corrosion and tube failure.
- Shortening of pipe-runs to avoid heat losses and save fuel can result in congested plants. If a fire occurs the damage is increased, particularly if equipment is stacked above pipe-runs. There is no net gain if we save fuel bit-by-bit and then waste the saving in a big display of fireworks⁴⁴.
- A new method for the manufacture of ibuprofen produces less waste but requires the use of hydrogen fluoride as raw material and solvent⁴⁵.
- Section 13.6 described how a dam was built to prevent dirty water, unsightly but harmless, entering a creek. It was shoddily built to keep down the cost and collapsed, killing 125 people.
- During the last 20–30 years, in many parts of Europe, open coal fires have given way to central heating, thus reducing smog, drafts and respiratory disease. Indoor ventilation has been further reduced by attempts to reduce draughts and thus save fuel. As a result indoor radon levels have increased. According to one estimate this has produced, in Sweden, an 8% increase in the chance of death from cancer⁴⁶.
- A newspaper report claimed that it was environmentally friendly to squeeze one's own orange juice. In fact, oranges cost seven times more to ship than concentrated juice and home squeezing recovers only 80% of the juice. In addition, juice firms recover oil from the peel⁴⁷. We should consider the safety and environmental impacts of operations as a whole and not just those of isolated tasks.
- In recent years food containing no additives has become increasingly popular. Would people buy it if instead of 'Contains no artificial preservatives' the label said, 'Contains nothing to prevent it going off' or if all the natural toxins were listed?

- Cycling saves fuel, reduces pollution and provides valuable exercise. However, the accident rate for cyclists is much higher than for drivers. Unless the route to school or work lies along quiet streets, we are safer travelling by car.
- The designers of a 9-storey department store in Seoul, South Korea, decided to locate the air-conditioning equipment, which weighed about 45 tonnes, at ground level. Later someone decided to put it on the roof to reduce the noise level in the surrounding houses. No one calculated the load-bearing capacity of the building columns to see if it was adequate. Other late changes further increased the weight on the top floor of the building. Six years later, in 1995, it collapsed, killing 500 people. In addition to the increase in weight there was also shoddy construction⁴⁸. In no way can environmental lobbying be held responsible for the disaster but it does illustrate the way in which people can recognise a problem, think of a solution and are then so relieved to have found one that they do not see the snags. The more serious the problem, the greater the subsequent blindness.

26.5 Are numerical comparisons possible?

The HSE, in their report on the tolerability of risk⁴⁹, have proposed an upper level of the risk to life from an industrial accident risk which should not be exceeded and a lower level which is 'broadly acceptable'. In between the risk should be made so low as reasonably practicable (ALARP), using cost-benefit analysis. For the upper level they suggest 10-3 per year for an employee and 10-4 for a member of the public (but 10-5 for nuclear risks); for the lower level they suggest 10-6. Is a similar approach possible for environmental risks?

Similar principles to ALARP are used for the environment and the Department of the Environment has made a first attempt⁵⁰ to list events that could constitute major environmental accidents. The 13 listed include permanent or long-term damage to defined areas of land and water, damage (undefined) to an ancient monument, contamination of a water supply that would make it unfit to drink and affect more than 10 000 people, and death (or inability to reproduce) of 1% of any species. If these events are to be considered intolerable, we may well end up paying more to save the life of an animal than of a person. While loss of 1% of the world's population of, say, chimpanzees, may well be a major accident, it is difficult to feel the same about 1% of, say, one of the half million species of beetles.

26.6 Conclusions

I am not, of course, opposed to attempts to reduce pollution and improve the environment. I do, however, suggest that before changing designs or methods of operation, for whatever reason, we try to foresee the results of those changes by using hazard and operability studies or other systematic methods such as those described in references 2, 3 and 5. In addition, we should never change or remove equipment or procedures unless we know why they were introduced.

We should be particularly cautious before we replace an inherently safer design with one that is inherently less safe, for example, before we replace a non-flammable and non-toxic substance by a flammable or toxic one. It is true that flammable and toxic substances can be handled safely but both people and equipment are liable to fail and the best achievable may not give a 'broadly acceptable' level of risk.

We should also balance the risks to people against the risks to the environment and should not assume that the removal of risks to the environment must always come first. The two incidents in which vents were discharged inside buildings illustrate the results of such a policy.

References

This chapter is based on a paper presented at the Hazards XV Conference in Manchester in April 2000 and thanks are due to the Institution of Chemical Engineers for permission to quote from it.

- 1 Eves, D., Health and Safety at Work, Vol. 13, No. 10, 1991, p. 10.
- 2 Lees, F. P., Loss Prevention in the Process Industries, 2nd edition, Butterworth-Heinemann, Oxford, UK, 1996, Chapter 21.
- 3 Kletz, T. A., *What Went Wrong? Case Histories of Process Plant Disasters*, 4th edition, Gulf, Houston, Texas, 1998, Chapter 2.
- 4 Sanders, R. E., Chemical Process Safety Learning from Case Histories, Butterworth-Heinemann, Boston, MA, 1999.
- 5 Health and Safety Executive, Nuclear Safety Newsletter, No. 20, Oct. 1999, p. 4.
- 6 Bodurtha, F. T., Loss Prevention, Vol. 10, 1976, p. 88.
- 7 Englund, S., Process and design options for inherently safer plants, in *Prevention and Control of Accidental Releases of Hazardous Gases*, edited by Fthenakis, V. M., Van Nostrand Reinhold, New York, 1993, Chapter 2.
- 8 Anon., Loss Prevention Bulletin, No. 127, Feb. 1996, p. 6.
- 9 MacDiarmid, J. A. and North, G. J. T., Plant/Operations Progress, Vol. 8, No. 2, 1989, p. 96.
- 10 Health and Safety Executive, *Sound solutions Techniques to reduce noise at work*, HSE Books, Sudbury, UK, 1995, p. 30.
- 11 Hunt, P.J., VOC abatement and vent collection systems, *Hazards 14 Cost-Effective Safety*, Symposium Series No. 144, Institution of Chemical Engineers, Rugby, UK, 1998.
- 12 Baker, R. and Ness, A., 1999, Loss Prevention Bulletin, No. 146, 1999, p. 8.
- 13 Anderson, S. E., Dowell, A. M. and Mynaugh, J. B., *Plant/Operations Progress*, Vol. 11, No. 2, 1992, p. 85.
- 14 Melville, G. S., Environmental protection and process safety are not always compatible, IChemE Subject Group Seminar on the Importance of following up safety recommendations, 14 April 1999.
- 15 Knittel, T, In line (detonation) flame arresters Function, certification, selection, *Proceedings of the 27th Annual Loss Prevention Symposium*, AIChE, New York, 1993.
- 16 Doyle, W. H., Loss Prevention, Vol. 10, 1976, p. 79.
- 17 Alexander, J. M., The Chemical Engineer, No. 514, 27 Feb. 1992, p. 4.
- 18 Chapman, M, J. and Field, D. L., Loss Prevention, Vol. 11, 1977, p. 136.
- 19 Naujokas, A. A., 1979, Loss Prevention, Vol. 12, 1979, p. 128.

- 20 Anon., *Fire hazard from carbon adsorption deodorizing systems*, Environmental Protection Agency, Washington, DC, 1977.
- 21 Hofelich, W. H., LaBarge, M. S. and Drott, D. A., Prevention of thermal runaways in carbon beds, *Proceedings of the 33rd Annual Loss Prevention Symposium*, AIChE, New York, 1999.
- 22 Martin, A. M., Nolen, S. L., Gess, P. S. and Baesen, T. A., *Chemical Engineering Progress*, Vol. 88, No. 12, Dec. 1992, p. 53.
- 23 Chung, D., Explosion and Fire at Powell Duffryn Terminals, Savannah, Georgia, *Proceedings of the 34th Loss Prevention Symposium*, AIChE, New York, March 2000.
- 24 Wansborough, M., private communication, 1998.
- 25 Health and Safety Executive, *The Abbeystead Explosion*, Her Majesty's Stationery Office, London, 1985.
- 26 Wearne, P., Collapse: Why Buildings Fall Down, Macmillan, London, 1999, Chapter 1.
- 27 Health and Safety Executive, 1982, *The Explosion and Fire at Chemstar Limited on 6 September 1981*, Her Majesty's Stationery Office, London, 1982.
- 28 Stevenson, R., Chemistry in Britain, Vol. 35, No. 6, June 1999, p. 22.
- 29 Kletz, T. A., What Went Wrong? Case Histories of Process Plant Disasters, Gulf, Houston, Texas, 4th edition, 1998, Section 19.1.
- 30 Anon., The Chemical Engineer, No. 650, 29 Jan. 1998, p. 15.
- 31 Khattak, M. A., Engineering Horizons (Pakistan), Vol. 2, No. 8, p. 33.
- 32 Urben, P. (editor), Bretherick's Handbook of Reactive Chemical Hazards, 5th edition, Butterworth-Heinemann, Oxford, UK, 1995, p. 1344. He quotes a textbook dated 1940 (J.W. Mellor's Comprehensive Treatise on Inorganic and Theoretical Chemistry, Vol. 8, p. 601).
- 33 Kletz, T. A., Process Safety Progress, Vol. 12, No. 3, 1993, p. 47.
- 34 Anon., Health and Safety at Work, Oct. 1985, p. 9.
- 35 Health and Safety Executive, *Annual Report for 1985*, Her Majesty's Stationery Office, London, 1986, p. 7.
- 36 Senecal, J. A., *Plant/Operations Progress*, Vol. 11, No. 3, 1992, p. 182 and *Fire Technology*, Nov. 1992, p. 332.
- 37 Dept. of Trade and Industry, Halon Phase Out: Advice on Alternatives and Guidelines for Users, DTI, London, 1995.
- 38 Maranghides, A. and Sheinson, R. S., Process Safety Progress, Vol. 18, No. 1, 1999, p. 31.
- 39 Anon., Operating Experience Weekly Summary, No. 98-43, p. 15, US Dept of Energy, Washington, DC, 1998.
- 40 Minutes of the House of Commons Home Affairs Select Committee, 17 Oct. 1991, paragraphs 26–29, p. 13.
- 41 Reuben. B., Chemistry and Industry, No. 14, 19 July 1999, p. 547.
- 42 Bate, R., 1999, Chemistry and Industry, No. 5, 1 March 1999, p. 200.
- 43 Crowl, D. A., Private communication, 2000.
- 44 Robinson, H. S., Energy Conservation, Equipment Design and Systems Are there any Dangers? *API Mid-year Meeting, Reprint No. 22–27*, 1976.
- 45 Mittelman, A., Lin, D., Cannon, D. and Ho, C-K., Inherently safe chemistry guide, American Chemical Society Division of Environmental Chemistry Meeting, Washington, DC, 21–25 August 1994.
- 46 Fremlin, J. H., Power Production What are the Risks?, 2nd edition, Hilger, Bristol, UK, 1989, p. 193.
- 47 Blundell, J., Letter: 'Squeezing oranges is not eco-friendly,' Daily Telegraph, 24 Feb. 1999.
- 48 Wearne, P., Collapse: Why Buildings Fall Down, Macmillan, London, 1999, Chapter 4.
- 49 Health and Safety Executive, *Reducing Risks, Protecting People Discussion Document*, HSE, London, 1999, p. 35.
- 50 Anon., 1991, Interpretation of Major Accident to the Environment for the Purposes of the CIMAH Regulations – A Guidance Note, Department of the Environment, London, 1991. Quoted by Wilday, A. J., Ali, M. W. and Wu, Y., Index-method for cost-effective assessment of risk to the environment from accidental release, Hazards XIV – Cost Effective Safety, Symposium Series No. 144, Institution of Chemical Engineers, Rugby, UK, 1998.

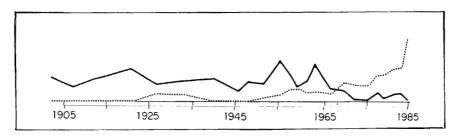
Chapter 27 Looking beyond violations

60 pc of UK companies suffer from fraud every year, so the cost to UK plc is enormous.

Sir Clive Thompson, president of the Confederation of British Industry, quoted in *The Daily Telegraph*, 3 April 2000

Immediately after the Second World War nuclear power was looked on with great expectation as a wonderful technology that would soon provide cheap electricity. Gradually the enthusiasm faded and public opinion, encouraged by the environmental movement and sections of the press, began to feel that it was dangerous; in fact, outside the former Soviet Union (see Chapter 12) it has had an enviable safety record. Stephen Weart has shown that after 1965 onwards most of the magazine articles on civilian use of nuclear energy were critical and the proportion has continued to increase¹ (Figure 27.1).

Unconverted uranium is recovered from spent nuclear fuel at the Sellafield, Cumbria factory of the publicly-owned British Nuclear Fuels. This factory, rather than the nuclear power stations, has become the main target of the anti-nuclear movement. It operates in a 'goldfish bowl', its critics picking on



Black line: Positive titles Dotted line: Negative titles

Figure 27.1 Relative numbers of articles on civilian uses of nuclear energy listed in *Reader's Guide to Periodical Literature* (from Weart S., *Nuclear Fear*, Harvard University Press, Cambridge, MA, 1988)

the slightest misdemeanour as evidence of intolerable hazards. The press therefore had a field day in 1999 when it was found that some check analyses on fuel for export had not been carried out and the results had been faked. This was hardly an accident but the Health and Safety Executive (HSE) took the view that if management could allow this to happen then the safety management might be as bad and carried out a detailed investigation. This chapter is based on their report². It is interesting as a sign of the times, that a clear violation of instructions triggered an investigation of the underlying weaknesses in the management system. Managers can no longer put all the blame for violations on employees who do not follow instructions. They must look for the underlying causes in the culture and management systems.

27.1 What happened?

The Sellafield site was developed after the war to produce plutonium for military use. It contained a nuclear reactor and a chemical plant for the extraction of the plutonium, a normal by-product of reactor operation, and unused uranium for recycle. The chemical plant was later extended to handle spent fuel from other reactors in the UK and elsewhere.

With the end of the Cold War there was no further demand for plutonium. One way of using existing stocks is to combine them with uranium in mixed oxide fuel or MOX. A small amount of MOX had been produced at Sellafield for use in experimental reactors for more than 30 years. In 1988 BNFL decided to build a small MOX plant, known as the Demonstration Facility; it was commissioned by 1994. The fuel produced was sold to Germany, Switzerland and Japan. It is produced as small cylindrical pellets and the size of each one was measured automatically. In addition, 5% of the pellets, selected at random, were check measured. The procedure was tedious: each pellet had to be placed in the measuring equipment by hand and then moved by hand so that further measurements could be made; the results had to be read out by one operator while another entered them into a computer.

In 1999 it was discovered that on one shift the operators had not been carrying out the check measurement but instead had been copying old sets of data.

To quote from the HSE report, 'NII (Nuclear Installations Inspectorate, part of HSE) is satisfied that in spite of the falsification of the quality assurance related data, the totality of the fuel manufacturing quality checks are such that the MOX fuel produced for Japan will be safe in use' (p. vi). Nevertheless the Japanese customer was not convinced and returned a consignment, at great expense to the UK taxpayers.

Despite the clear statement just quoted in the HSE report the media continued to describe the event as a safety matter rather than a quality one. I can recall a radio interview with the government minister responsible for BNFL in which, three times in as many minutes, she corrected the interviewer who kept referring to safety.

27.2 Why did it happen?

According to the HSE report (pp. 9–11, 14):

- 'Managers did not spend enough time talking to and observing workers, particularly in the fuel rod fabrication area.' The secondary checks were considered low risk jobs and there were bottleneck problems elsewhere.
- There was insufficient management resource.
- The operators, and perhaps the managers, were not told the commercial importance of carrying out the checks.
- The task was extremely tedious and was made worse by poor ergonomic design.

'In the light of these findings and with the benefit of hindsight, NII concluded that the occurrence of non-compliant behaviour is not at all surprising. This should have been recognised by BNFL...'

Two other reasons, in addition to those discussed in the report, may have contributed to the non-compliance:

- Apart from a small amount of MOX, no fuel or other product is made at Sellafield. It is a processing plant separating waste products, which are stored, from uranium, which is recycled elsewhere. Employees generally had therefore little understanding of the importance of meeting customer's requirements even though they may seem unnecessary. The culture was production-oriented rather than customeroriented.
- The MOX Demonstration Facility was intended to have a short life and to be replaced by a full-scale plant. This plant was built and ready for active commissioning, that is, the introduction of radioactive material, in 1998. It took HSE and the Environmental Agency a year to give permission and then only for the introduction of uranium. This was scandalous as the pros and cons of operating the plant were thoroughly explored before permission was given for its construction. As a result, the Demonstration Facility and its cumbersome checking procedure, perhaps acceptable for a limited period, continued in use for longer than expected. It is not surprising that HSE did not mention this in their report.

27.3 Lessons for other industries

Spending insufficient time on the job

This is a common failing of many managers. Safety, output and efficiency cannot be managed from an office, only by walking round the plant. Unfortunately many managers use the level of paperwork as a reason, or

excuse, for staying in the warmth and comfort of their offices. While there is room for a good deal of difference in management style I suggest that any first level manager (supervisor in most US companies) who finds he is spending less than 3 hours per day out on the plant should ask himself if he is spending enough time there.

What should they look for while walking round? Anything that looks unusual – what does not look right is usually not right – anything that has changed since the last visit, and a few things picked at random. Pick a repair job and check that the permit-to-work has been made out correctly; try a shower to see if it works; look in an eyewash bottle cabinet; ask why an alarm light is red and what is being done about it; look where others do not, behind and underneath equipment. Everyone will soon know that you have been round and next time they will try to get it right before your visit.

Walking round the site will improve output, efficiency and product quality as well as safety (see Figure 27.2). A quotation from the historian, Barbara Tuchman, writing about American independence, shows what happens when those in charge never visit the site³:

The Grenville, Rockingham, Chatham-Grafton and North ministries went through a full decade of mounting conflict with the colonies without any of them sending a representative, much less a minister, across the Atlantic to make acquaintance, to discuss, to find out what was spoiling, even endangering, the relationship and how it might be better managed.

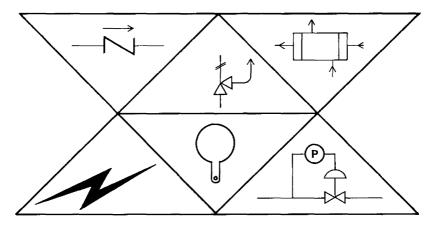


Figure 27.2 A magic charm to prevent accidents. Used correctly, this magic charm will reduce the chance of an accident on your plant. You must carry it every day to every part of the plant under your control – into every building, up every structure, past every pump, past every instrument on the panel, not forgetting the 'holes and corners' – behind the buildings, along the pipebridge walkways and so on. For the best results, carry the charm round at a different time each day, and occasionally at night and during the weekend. If you follow theses instructions then in a year's time year you will be having fewer accidents – and better output and efficiency. Photocopies will work just as well if you do not want to cut up your copy of this book

Insufficient management resource:

There is no doubt that at one time British industry was overmanned. With the pressure to reduce manning many companies went too far and have had to backtrack. It is difficult to know how far we can reduce numbers until we have gone too far and BNFL responded to the HSE's report by increasing numbers in some functions (compare Chapter 24).

Letting temporary equipment and procedures continue in use for too long:

Temporary equipment, such as scaffolding and hoses, can become hazardous if left in use longer than intended. In the same way, cumbersome procedures that may be acceptable as short-term measures can degrade if they continue in use indefinitely. Hoses and lifting gear are regularly withdrawn for inspection. Temporary procedures should be listed and regularly reviewed.

27.4 BNFL: The wider context

As well as the report on the MOX incident, HSE also carried out an inspection of the Sellafield site as whole and issued a report⁴. The inspection had been planned beforehand but the MOX incident gave it added importance. The inspection produced three conclusions:

The first is that there is a lack of a high quality safety management system across the site which is compounded by an overly complex management structure. The second is that there are insufficient resources to implement even the existing safety management system. The third is a lack of an effective independent inspection, auditing and review system within BNFL. Without a vigorous independent inspection, auditing and review system, HSE does not see how BNFL can make acceptable and timely progress in delivering a high quality safety management system across the site (p. vi).

HSE concluded that 'Sellafield is not unsafe, but strong management action is needed to ensure that it... remains safe in the future' (p. iii). Their detailed findings reinforced the comments made in the MOX report. In addition, HSE criticised the quality of incident investigations and the arrangements for learning from experience. Incident reports did not identify all the causes, particularly the underlying or root causes; learning points for other plants were not always identified; when they were identified people on other plants (or even the same plant) were not made aware of them; there were only informal links for learning from experience in other companies.

Before criticising BNFL we should remember that NII carried out a much more detailed inspection than those made by other branches of

HSE. Few companies would get a clean bill of health if looked at under the NII microscope. Similar comments could be made about many other companies.

The two HSE reports contain many detailed recommendations. BNFL have agreed to all of them and published their responses^{5,6}. Nevertheless the team report left me feeling that NII may have been part of the problem. The technical ability of HSE's staff and their pragmatic approach make them outstanding amongst the World's regulators. But the Nuclear Installations branch have inherited a very different method of working than the rest of HSE, developed for power plants rather than chemical plants. They do not just monitor; their detailed rules have to be followed to the letter and every significant change to plants or procedures needs their prior approval.

Such a system makes good management difficult. Dancing to NII's tune becomes the first priority and managers may not be able to take what they think are the best actions. Thirty-eight years in industry have convinced me that managers give their best when they are given a job to do, left to get on with it and are judged by the results⁷. They don't mind others monitoring what they do but being continually told what to do, how to do it and when to do it is demotivating. BNFL will obviously make all the changes that the HSE ask for in their report but in the end will BNFL staff feel that they are driving the car or will it still be mother-in-law in the back seat?

References

- 1 Weart, S., Nuclear Fear, Harvard University Press, Cambridge, MA, 1988, p. 387.
- 2 An investigation into the falsification of pellet diameter data in the MOX demonstration facility at the BNFL Sellafield site and the effect of this on the safety of MOX fuel in use, HSE, Bootle, UK, February 2000.
- 3 Tuchman, B., The March of Folly, Knopf, New York, 1984, p. 229.
- 4 Health and Safety Executive (HSE) team inspection of the control and supervision of operations at BNFL's Sellafield site, HSE, Bootle, UK, February 2000.
- 5 Rebuilding Trust BNFL's response to HSE's recommendations included in the report on data falsification..., BNFL, Sellafield, UK, 2000.
- 6 Going Forward Safely BNFL's response to the HSE's team inspection report..., BNFL, Sellafield, UK, 2000.
- 7 Kletz, T. A., By Accident A Life Preventing them in Industry, PFV Publications, London, 2000.

Chapter 28 Keeping an open mind

Most people when faced with a problem, tend to grab the first solution that occurs to them and rest content with it. Rare, indeed, is the individual who keeps trying to find other solutions to his problem. This is especially evident when a person feels under pressure.

E. Raudsepp1

When we are looking for the cause of an accident – or indeed trying to solve any problem – we are often so pleased to have found an answer that we fail to see its weaknesses or admit that there might be a better one. We develop a mind-set. This chapter describes two incidents where investigators avoided this common failing and looks at the reasons why they did so.

28.1 Failure of a steam main: what happened and why?²

In 1998 a 12 inch (300 mm) diameter steam line, operating at a gauge pressure of 40 bar (600 psi), suddenly ruptured catastrophically. A section 0.9 m (36 inches) long was blown out and almost flattened (Figure 28.1). Other damage was fortunately slight but the whole of one of America's largest chemical manufacturing sites was shut down for several days. The pipe was over 30 years old and there was concern that other sections might be liable to failure.

The failure occurred upstream of a venturi which was no longer used. The pipe wall was found to be abnormally thin. It seemed that wet steam had caused erosion of the pipe, a well-known phenomenon, particularly before venturis where droplets of condensate can be 'kicked back'. Some marks on the upper surface of the pipe were assumed to have been caused by high velocity liquid flow. The lower 20–30% of the surface was free from these marks but there was an explanation for this: condensate would dam up against the venturi to form a liquid pool and prevent erosion.

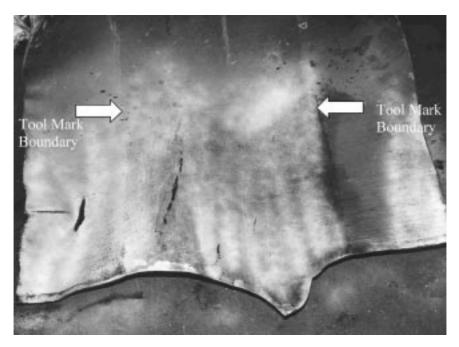


Figure 28.1 Blown-out section of a 40 bar steam main (Photograph reproduced courtesy of Eastman Chemical Company)

28.2 Second thoughts

This explanation was plausible and was at first accepted by all concerned. We all have an in-built tendency to seize on the first plausible explanation that comes to mind and then explain away any conflicting evidence that then turns up. In this case this tendency was resisted.

First, the investigators asked experts on steam jets for their views. The experts thought that the thinning of the metal was too regular and symmetrical to have been caused by erosion and they thought it unlikely that the steam, which was superheated by 80–110°C, could be wet enough as the pipe was near the power station.

Second, fresh evidence came to light. Although the venturi had not been used for 20 years but still left in place, its specification was found. It showed a 10 degree taper in the upstream pipe, starting 36 inches before the venturi, to smooth the upstream flow and increase the accuracy of the flow measurement. The taper started at the exact spot at which the failure started. It also showed that the tapered section of pipe was to be made by drilling out a thicker-walled length of pipe. An expert machinist was asked to look at the damaged pipe. He saw at once the reason for the thinning: the boring tool had not been inserted centrally into the pipe and the pipe wall was too thin on one side. What were originally thought to be erosion lines were tool marks (see Figure 28.1). During 32 years' use the areas of the pipe with reduced wall thickness would have undergone more than the usual amount of flexing during pressure cycling. This would have produced small fatigue cracks which would have gradually deepened and enlarged. At the same time the protective layer of magnetite on the pipe would have cracked, exposing the steel to further oxidation. Ultimately the pipe failed. The failure extended from the beginning of the machined section to its end where it was welded to the venturi nozzle.

28.3 Lessons for others

This incident shows once again the desirability of checking carefully the quality of purchased material and equipment and the work of contractors – a point already made in Chapters 5, 16 and 22 – and of checking key pipework at agreed intervals. The thinning might be classed as an invisible hazard similar to those described in Chapter 22 but the thinning, though not visible to the naked eye, could have been made visible, for example, by ultrasonic testing.

To avoid getting locked into a mind-set the author suggests:

- Keep an open mind.
- Take small steps (the author admits he didn't do this).
- Let the data be the guide.
- Most important of all (in my view), involve people with a wide range of experience and skills. They need not all be involved as full members of the team from the beginning but they should be consulted as evidence is collected and theories emerge.

28.4 Sinking of a North Sea floating rig

The official investigation of the loss of the Alexander Kielland rig in the Norwegian sector of the North Sea in 1980 correctly established many causes, but others were not disclosed until other countries that operate similar rigs carried out further investigations³.

The rig was semi-submersible. In use the pontoons (Figure 28.2) were full of water and the rig was partly submersed in the water for maximum stability. When being moved the pontoons were pumped out and the rig rose 21 m higher. Though designed as a drilling rig it was being used only for accommodation. During a heavy storm in March 1980 column D, like the others 8.5 m diameter, broke and the rig turned upside down. There were 212 men on the rig at the time; 123 of them died.

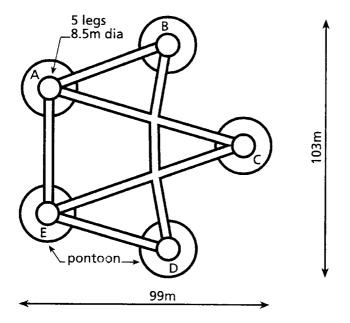


Figure 28.2 (a) The pentagon design of the Alexander Kielland offshore rig (Reproduced with permission from Macmillan³)

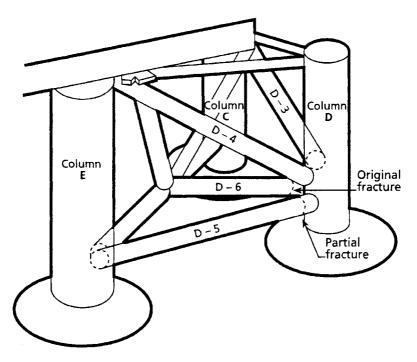


Figure 28.2 (b) Close-up of columns C, D and E showing bracing (Reproduced with permission from Macmillan³)

The immediate cause was a fatigue crack at the position shown in Figure 28.2 which spread right round the circumference. This so weakened the structure that the other bracings cracked, the rig listed $30-35^{\circ}$, water entered the superstructure and 20 minutes later the rig tipped right over.

The crack started at the point where a small cylinder had been welded to Column D to house an instrument for measuring the depth of the seabed. The welding was poor and a crack at least 7.5 mm long soon formed. Nobody attached any great importance to the quality of this weld or realised that it could affect the rig as a whole. It was considered a minor addition, 'an attachment stuck on with chewing gum'. 'For want of a nail (or, in this case a decent weld) a kingdom was lost.'

The inquiry spread the blame: the design and construction company for the lack of stability and redundancy and for the poor weld; the Norwegian Maritime Directorate and the classification society that registered the rig for not identifying the crack before the rig left the yard and in subsequent inspections; and the operating company for poor emergency training, poor safety equipment and slowness in rescue.

The causes of the accident seemed to be established. However, people who operated similar rigs in other countries kept an open mind. Fatigue cracks, they said, were common but did not usually lead to catastrophic failure. The UK and France carried out their own further investigations, with the following results:

- The pentagon design was known to be prone to failure when waves came in the BD direction, the direction at the time of failure. Such rigs were normally anchored in another direction. However the Alexander Kielland was connected by gangway to a platform and was not free to change its position.
- Other rigs of the same design had been given extra bracing.
- The change in use to accommodation had increased the weight of the rig, especially above column D, making the rig less stable. (Many other rigs were said to have increased their weight since construction.)
- Pumping water into D pontoon when the rig started to list would have stabilised it.

Figure 28.3 summaries the various opportunities that were missed for preventing the collapse or minimising the consequences. Foremost among these were the failure to look thoroughly and systematically for the consequences of the change in use and failure to realise that changes that look trivial can sink a ship.




Figure 28.3 Summary of Section 28.4 Sinking of a North Sea floating rig

References

- 1 Raudsepp, E., Hydrocarbon Processing, Vol. 60, No. 9, Sept. 1981, p. 29.
- 2 Lodal, P. N., Process Safety Progress, Vol. 19, No. 3, Fall 2000, p. 154.
- 3 Weart, P., Collapse Why Buildings Fall Down, Macmillan, London, 1999, Chapter 11.

Secondhand software: the Therac story

A common mistake in engineering, in this case and in many others, is to put too much confidence in software. There seems to be a feeling among non-software professionals that software will not or cannot fail, which leads to complacency and over reliance on computer functions.

N. G. Leveson¹

Between June 1985 and January 1987 a computer-controlled radiation therapy machine, the Therac-25, massively overdosed six people. These accidents illustrate the inherent weakness of computer-controlled systems and also have lessons for accident investigation generally. In particular, they show our readiness to grasp at plausible but unproven explanations. The following account is based on that of Leveson¹.

29.1 Background

Medical linear accelerators use electron beams to destroy tumours. Shallow tissue is treated directly but deeper tissue is treated with X-rays, formed by allowing the electron beam to strike a target. Much greater energy levels are needed to produce X-rays.

The Therac-25 was a development of earlier models, the Therac-6 and Therac-20. It was more powerful, capable of producing electron beams with an energy of 25 million electron-volts (MeV). This energy level was intended only for the production of X-rays and lower energy levels were available for direct treatment. To convert the machine from direct mode to X-ray mode a turntable had to be rotated. The later Therac-6 and 20 machines were computer-controlled but the computer merely increased the convenience of the existing hardware. All the hardwired safety features were retained. For example, a hardware interlock made it impossible to use a high-energy beam when the turntable was set for direct irradiation. In the Therac-25, however, much more reliance was placed on the software and many of the hardware safety mechanisms were removed, including the one just described. This version of the Therac-25 became available in late 1982.

29.2 The incidents

All the incidents occurred because patients were directly irradiated with the full energy of the beam. The first one occurred in June 1985 in Marietta, Georgia. A normal dose of direct radiation is about 2 gray (Gy) (200 rad) but the patient's injuries indicated that she had received one or two doses of about 150–200 Gy (15 000–20 000 rad), that is up to hundred times more than her doctor had prescribed. She survived but her breast had to be removed. No one at the hospital could explain the reason for what was obviously a radiation burn and the manufacturers and operators of the machine refused to believe that it could have been caused by the Therac-25. The incident was not reported to the Food and Drug Administration (FDA) until a year later after other incidents had received publicity.

The second incident occurred in July 1985 in Hamilton, Ontario, Canada. The patient died a few months later. The manufacturer, Atomic Energy of Canada Limited (AECL) was called in. Their engineers could not reproduce the failure but thought that it might have been due to the transient failure of the microswitch that detected the position of the turntable. All users were advised to check the position of the turntable manually before using the machine. AECL also modified the software so that it tracked the movement of the switch. The Ontario Cancer Foundation hired an independent consultant who recommended an independent hardwired interlock. The clinic where the accident occurred installed one but AECL did not consider it necessary.

The third incident occurred in Yakima, Washington in December 1985. The patient survived. After investigating the incident the AECL support supervisor wrote to the hospital saying, 'After careful consideration we are of the opinion that this damage could not have been produced by any malfunction of the Therac-25 or by any operator error'. The letter added that there have 'apparently been no other instances of similar damage to this or any other patient'.

The fourth incident occurred in Tyler, Texas in March 1996. The patient died a few months later. AECL suggested that an electrical problem might have been the cause but no specific fault could be found. Their staff said that AECL knew of no other incidents. It thus seems that despite three earlier incidents, one of which had resulted in litigation, AECL had failed to grasp the seriousness of the situation or realised that there might be a generic fault.

Another case of overdose occurred in the same hospital the following month. The hospital physicist then began a careful investigation of his own. He found that an overdose occurred when the prescription data were entered and edited quickly. This can be done only by someone who has repeated the procedure many times. The AECL engineers were not using the machines regularly and thus failed to reproduce the overdoses.

When data entry and editing requires the Therac to move from electron beam mode to X-ray mode (or vice versa), the equipment takes 8 seconds to adopt the new configuration. If entry and editing is complete before the 8 seconds has elapsed, certain operations are not carried out though the screen says that they have been.

A university teacher of radiotherapy, having heard about the Therac-25 incidents, decided to see if he could reproduce them on the Therac-20 that he used. He found that overdosing could not occur because the hardwired protection resulted in nothing more than circuit breaker tripping (which it did frequently as a result of various errors made by the students). The software error that was a minor nuisance on the Therac-20 became a major hazard when the hardwired protection was removed.

Another overdose occurred in Yakima in January 1997. This was traced to the failure of a different software interlock.

29.3 Meaningless risk assessments

One of the lessons to be learned from the Therac incidents is the need to make sure that risk assessments are realistic and not obtained by simply multiplying a series of failure rates together².

AECL carried out a quantitative risk assessment in 1983, the year after the fully software-based Therac-25 became available. One box in the fault tree was called 'Computer selects wrong energy' and was given a probability of 10⁻¹¹, presumably per demand. Another called 'Computer selects wrong mode' was given a probability of 10⁻⁹. No justification as given for either figure. The fault tree apparently excluded software failures and considered hardware failures only. Even so, the figures were garbage. A phenomenon so rare that it has never been experienced during the history of technology, or indeed of the universe, could have a higher probability than 10⁻¹¹ per year.

When the software was modified after the second incident AECL claimed that its reliability had been increased 100 000 times. Again this is obvious nonsense. Perhaps it was obtained by multiplying the reliability of the microswitch by that of other components and ignoring common mode and software failures.

29.4 Other lessons from these incidents

• Focusing on particular software bugs is not the way to make a system safe. According to Leveson, virtually all software can be made to behave in an unexpected fashion under some conditions. Just as we should not build hardware in which a single failure can lead to catastrophe, so we should not do the same with software. If software trips and interlocks are used they should be entirely independent of the software control system.

- The software did not contain error-detection features and audit trials which could have made it easier to detect the faults. In part this was due to lack of sufficient memory in the computers available at the time.
- The problem took a long time to solve because everyone was looking for a hardware fault and it did not occur to them that the fault might be in the software. The fault was not found by the experts but by an amateur who did not share their mind-set.
- When looking for the cause of an incident do not accept a plausible but unproven theory, such as the suggested microswitch failure at Hamilton, as fact. Keep an open mind (see Chapter 28).
- Look for root causes, not just immediate ones. Fixing individual software (or hardware) faults does not solve the basic problems.
- The fact that no failures have been reported does not prove that software (or anything else) is safe. On the earlier Theracs the software bugs caused nothing worse than a trip so no one reported them.
- Do not confuse reliability with safety. A piece of equipment can be very reliable but still give an intolerable level of safety. The Therac-25 software worked tens of thousands of times without overdosing anyone. There are probably about 20 million washing machines in the United Kingdom. If one exploded per year, causing injury or worse, this would be a very low failure rate but still unacceptable.
- Re-using old software on new systems does not guarantee safety and may lead to awkward and dangerous designs. 'Safety is a quality of the system in which the software is used; it is not a quality of the software itself.'
- Do not assume that operators will check data carefully before pressing the enter key. There are times when users should be made to enter data twice (as when setting up a new password). Software can be made too easy to use.
- Investigate up all incidents thoroughly and make the results known. If AECL had told their employees and the users of the Theracs about the first incidents the later ones might not have occurred.

29.5 Another incident due to second-hand software

The loss of the Ariane 5 space rocket in 1966 provides another example of an accident due to the use of old software.

The earlier Ariane 4 flights used the same type of inertial reference system but during the first 40 seconds of flight the horizontal velocity could not exceed a value above which the software ceased to function correctly.

Ariane 5 had a higher initial acceleration and after 40 seconds its horizontal velocity was five times that of Ariane 4. At this speed the inertial system computers ceased operation.

A function that did not serve any purpose in Ariane 5 was left in 'for commonality reasons' and the decision to do so 'was not analysed or fully understood'³.

Shen-Orr describes other incidents4.

29.6 Second-hand hardware

In the process industries the hazards of re-using old equipment are well documented though this does not mean that incidents no longer occur. Old equipment may be built to lower standards than those used today, it may have been modified during its life, and it may require so much modification for its new duty that it might be simpler and cheaper to scrap it and start again.

Vendors are understandably reluctant to describe the limitations of the goods they sell. Before buying second-hand equipment we ask for its design specification and history and if it has been used on a duty that could have caused stress corrosion cracking, fatigue, creep or other deterioration that may not be detectable in its early stages (see Section 22.4).

References

- 1 Leveson, N. G., Safeware System Safety and Computers, Addison-Wesley, Reading, MA, 1995, Appendix A.
- 2 Kletz, T. A., *Hazop and Hazan Identifying and Assessing Chemical Industry Hazards*, 4th edition, Institution of Chemical Engineers, Rugby, UK, 1999, Chapters 4 and 5.
- 3 Lions, J. L., Ariane 5 Flight 501 Failure, European Space Agency, Paris, 1966.
- 4 Shen-Orr, C. in Kletz, T. A. (ed.), *Computer Control and Human Error*, Institution of Chemical Engineers, Rugby, UK, 1995, Chapter 3.

Chapter 30 Conclusions

It is a proverbial remark that we in England never begin making a reform or adopting an improvement till some disaster has demonstrated its absolute necessity.

The Illustrated Times, 19 January 18671

This chapter summarises those recommendations that have appeared in many of the preceding chapters. Many important recommendations are not included as they appear in only a few chapters. For example, errors in the preparation of equipment for maintenance, a major cause of accidents, appear only in Chapters 2, 5 and 17, while leaving too much to the contractor is emphasised mainly in Chapters 5 and 22. The accidents described were chosen primarily to illustrate the need for analysis in depth. Many accidents due to the most important immediate technical causes are described in reference 2.

30.1 Effective prevention lies far from the top event

In many of the accidents discussed too much reliance was placed on measures which were designed to prevent the upper events in the diagrams (or the upper events in fault trees). If the measures failed, for any reason, there was then little or no opportunity for further defence.

Chapter 4 describes the most extreme example. Everyone was casual about leaks of ethylene because they had, they thought, eliminated all causes of ignition and the leaks could not, therefore, ignite. When a source of ignition appeared, an explosion was inevitable. Similarly, at King's Cross (Chapter 18) nobody worried about escalator fires as they were sure they could be easily extinguished. Those concerned were in the position of a military commander who neglects all the outer lines of defence because he considers the inner stronghold impregnable. Bhopal (Chapter 10) is another example. There was extensive provision for dealing with high pressures in vessels containing methyl isocyanate (MIC): a cooling system to lower the temperature and thus the pressure, relief valves, a scrubbing system and a flare system. When the cooling, scrubbing and flare systems were not in full working order, a discharge to atmosphere was inevitable once a trigger turned up. A more effective loss prevention programme would have avoided an intermediate stock of MIC, kept the public away from the plant and tackled the underlying reasons that lay behind the failure to maintain the safety equipment, such as the lack of training and education.

The following summarises the main lines of defence that can be used to prevent major leaks of hazardous materials, starting with those that lie furthest from the top event. Some apply only to flammable materials.

- (1) Avoid large inventories of hazardous materials by inherently safer design, that is, by intensification, substitution or attenuation (see Section 22.4).
- (2) Inspect thoroughly during and after construction (see Chapter 16).
- (3) Install gas detectors so that leaks are detected promptly (see Chapter 4). This does not remove the need for regular tours of inspection by operators. Even on plants which are fitted with gas detectors about half the leaks that occur are detected by men.
- (4) Warn people when a leak occurs. Those who are not required to deal with a leak should leave the area, by a safe route (see Chapters 4 and 5).
- (5) Isolate the leak by means of remotely-operated emergency isolation valves (see Chapter 4).
- (6) Disperse the leak by open construction supplemented, if necessary, by steam or water curtains (see Chapter 4). (It may be better to contain leaks of toxic gas unless they will disperse before they reach people such as members of the public or workers on other plants who are not trained to deal with them.)
- (7) Remove known sources of ignition. Though this may seem a strong line of defence it is actually one of the weakest. As we have seen in Chapter 4, so little energy is needed to ignite a leak of flammable vapour and air that a source of ignition is liable to turn up even though we think we have removed all such sources.
- (8) Protect against the effects of the leak, as follows:

Fire: Insulation and water spray.

Explosion: Strengthened buildings,

distance (i.e., prevent development nearby).

Toxicity: Distance (i.e., avoid concentrations of people nearby).

(9) Provide fire-fighting and other emergency facilities.

This list, of course, takes no account of the software measures such as hazard and operability studies, audits, etc., some of which are discussed below.

30.2 The control of plant modifications

Many of the accidents (see Chapters 1, 7, 8, 14, 22 and item 6 of Chapter 15) occurred because modifications of plant and process had unforeseen and undesirable side-effects and the actions that should be taken to prevent similar accidents in the future were summarised in Section 7.1. (See also references 1 and 2 of Chapter 7.) People dealing with complex systems tend to think in straight lines. They think about the effects of their actions on the path to the immediate goal but remain unaware of the side-effects³.

30.3 Testing and inspection of protective equipment

Many of the accidents would not have occurred if protective equipment, of various sorts, had been kept in working order (see Chapters 1, 2, 3, 6, 7, 10, and 12). To prevent similar accidents in the future we need a two-pronged approach:

(1) An education programme to convince people, at all levels, that safety equipment can and should be kept in working order and that it is not an optional extra, something that can be neglected or put to one side under pressure of work (see Chapter 6). A one-off programme after an accident is not sufficient. An ongoing programme is necessary. An occasional lecture or piece of paper is not sufficient. It is better to involve people in regular discussions of accidents that have occurred, why they occurred and the action necessary to prevent them happening again (see part 4 of the Introduction), and to circulate regular reminders, in well-written and attractive publications, of the accidents that have happened and the precautions necessary. Compare your company's safety literature with that prepared to attract your customers! The safety adviser also has something to sell.

Training in loss prevention is particularly important during a person's formative years as a student. Such training is standard practice in the UK but not in most other countries⁴.

(2) An audit or inspection programme to make sure that equipment is being kept in working order. Much equipment should be tested at regular intervals, instruments monthly, relief valves every year or two, some equipment more often, for example the vents in Chapter 7. Managers should make spot checks from time to time and there should be occasional audits by outsiders⁵.

If protective equipment has to be disarmed, this should be signalled clearly so that everyone is aware of the fact, and is constantly reminded (see Chapter 3). In some cases it should be difficult or impossible to disarm the protective features (see Chapter 12).

30.4 User-friendly designs

'Friendly' is used in the computer sense to describe plants which will tolerate departures from ideal operation or maintenance without an accident occurring. Thus Bhopal would not have occurred if there had not been a large, unnecessary intermediate stock of MIC. The accident described in Chapter 6 would not have occurred if the recovered raw material had not been stored but fed straight back into the plant. 'What you don't have, can't leak (or explode).' We should keep stocks of hazardous materials to the minimum (intensification), use safer materials instead (substitution) or use the hazardous materials under the least hazardous conditions (attenuation)⁶.

The plant described in Chapter 4 had numerous crossovers between parallel streams, providing many opportunities for leaks (and for errors). The closed compressor house magnified the effects of any leaks.

In the unit described in Chapter 2, the protective system was neglected and thus introduced a greater hazard than the one it was designed to remove, but the need for the system could have been avoided by moving the unit a few metres.

The nuclear reactors at Three Mile Island (Chapter 11) and Chernobyl (Chapter 12) were less friendly than gas cooled reactors as they were dependent on added-on cooling systems which were liable to fail and gave the operators less time in which to respond. Chernobyl was particularly unfriendly as it had a positive power coefficient (i.e. as it got hotter, the rate of heat production increased).

The casing of the *Challenger* space shuttle was not made in one piece but in several segments with joints between them. The O-rings in the joints were a weak feature and they failed (see Section 21.10). Rear-engined aircraft such as the Trident are inherently more liable to stall than those with the engines mounted on the wings (see Section 21.4). The cargo door catch on the DC-10, even after modification, was unfriendly as someone had to look through a view hole to make sure that it was correctly closed (see Section 21.5).

30.5 The need for hazard and operability studies

Many of the accidents described show the need for critical examination of the design by hazard and operability studies (Hazops) or similar techniques (see Chapters 8–10, 24 and 28). The technique is now well known^{7,8} and widely used and there is therefore no need to describe it here. Less widely recognised is the need for similar (but shorter) studies in the earlier stages of design if we are to avoid some of the unfriendly features just described. Two such early studies are needed, one at the conceptual or business analysis stage when we are deciding what process to use and where the plant is to be located, and one at the flowsheet stage⁶.

A conceptual study at Bhopal, for example, might have queried the choice of product (other insecticides are available), the process to be used and the need for intermediate stocks. It might also have asked if development of pest-resistant plants or the introduction of natural predators would be better than insecticides. (I am not suggesting that they are – both these suggestions have disadvantages – only that the question should be asked.)

A flowsheet study would have allowed people to query the need for intermediate stocks again, the capacity of the scrubbing, flare and refrigeration systems and the need for sparage. The final Hazop, on the line diagrams, would have allowed the team to explore ways in which contaminants might enter the MIC system.

Many companies will argue that they would have discussed all these subjects. This is true, but what is lacking in many companies is a structured, systematic, formalized technique in which every possible alternative (in the earlier studies) or deviation (in the final Hazop) is considered in turn. Because modern designs are so complicated we cannot foresee the effects of alternatives or deviations unless we go through the design, bit by bit, slowly and systematically.

Samuel Coleridge described history as 'a lantern on the stern', illuminating the hazards the ship has passed through rather than those that lie ahead. It is better to illuminate the hazards after we have passed through them than not illuminate them at all, as we may pass the same way again, but it is better still to illuminate the hazards that lie ahead. This book is a lantern on the stern. Hazop is a lantern on the bow.

To use a different metaphor, like the chameleon we need to keep one eye on the past and one on the future⁹.

30.6 Better management

Some necessary, but sometimes neglected, management features have already been discussed: audits, regular testing of protective equipment and hazard and operability studies.

In the incidents described in Chapters 1, 6, 7, 8, 10, 11, 12 and 19 operator training, or rather the lack of it, was a significant factor. Operators do not just need training in their duties but also need an understanding of the process and the hazards so that they can handle problems not foreseen when the instructions were written. Managerial ignorance was illustrated in Chapters 4, 5, 8 and 14. In Chapters 8, 13, 24 and 25 people were expected to do more than their ability, experience and knowledge justified.

A common feature has been failure to learn from the experience of the past. Sometimes the knowledge was forgotten, sometimes it was not passed on to those who needed to know. Sometimes the whole company or factory failed to learn (see Chapters 4, 5, and 13), sometimes individual managers (see Chapters 2 and 7). The people involved in an accident

do not forget but after a while they leave and others take their place. Organisations have no memory. Only people have memories and they leave¹⁰.

There is much that can be done to learn from the experience of those who have been involved in accidents and to keep alive the memory of the past. For example, we can:

- Discuss accidents from time to time, as described in Part 4 of the Introduction.
- Describe old accidents as well as recent ones in safety bulletins and discuss them at safety meetings.
- Include, in standards and codes of practice, notes on the the accidents that led to the recommendations.
- Keep a 'black book' or 'memory book' in each control room, a folder of reports on accidents that have occurred. Do not include falls and bruises, but only accidents of technical interest, and include accidents from other plants. The black book should be compulsory reading for newcomers, at all levels, and old hands should dip into it from time to time to refresh their memories.
- Make more use of information storage and retrieval systems so that if we become interested in, say, explosions in compressor houses, it is easier to find reports on incidents that have occurred and the recommendations made. However, we will not consult a database to see if something is hazardous unless we realise that it might be hazardous. We need a database which runs in the background, rather like spellcheck and grammar-check programs, drawing the attention of writers, designers, operators, Hazop teams etc. to hazards that they may have overlooked. Just as a spell-check program can highlight spelling errors so a hazard-check program could signal a hazard and a click of a mouse could display the details. The computer would be active and the user passive.

These recommendations are discussed more fully in reference 10.

As with the need to keep protective equipment in working order, we need more than an occasional one-off action; we need an ongoing programme.

Many of the accidents had a big impact on the public (see Chapters 8–12) and emphasise the need for hazardous industries to explain their hazards, and the precautions taken, rather better than they have done in the past if public disquiet is not to lead to restrictions on their activities.

Underlying these various specific recommendations, the culture or climate of a company affects the way the staff behave, the action they take to prevent accidents and the enthusiasm with which they take it, as Section 3.5 made clear. Different companies, even different plants within the same company, can have quite different cultures. The culture depends to some extent on the training the staff have received, both in the company and

during their formative years as students, as discussed in Chapter 10, and on the examples set by senior managers. Changing the culture is difficult, and takes time, but it can be done¹⁰.

One of the finest US loss prevention engineers, the late Bill Doyle, used to say that for every complex problem there is at least one simple, plausible, wrong solution¹¹. This book confirms his opinion. It has shown that there is no 'quick fix' to the problem of preventing accidents. Each accident is different and complex; there is no single cure for the lot; each requires action at various levels, action to prevent the events that occurred immediately beforehand, action to remove the hazard and action to improve the management system. The first and third are usually possible on every plant but removing the hazard is often difficult on an existing plant. How far should we go? This is discussed in the next section.

30.7 How far should we go in bringing old plants up to modern standards?

There is no simple answer to the question but a number of examples will show how the problem can be approached¹². If we consider extreme examples first, the question is easy to answer. Some features cannot possibly be added to old plants while others are as easy to install on an old plant as on a new one.

Standards of plant layout have improved in recent years and it is now normal to leave spaces between the sections of a large plant, or between small independent units, to restrict the spread of fire and to provide access for fire-fighting vehicles (and maintenance equipment). Little or nothing can be done to improve the layout of existing plants and if the layout is unsatisfactory all we can do, short of closing down the plant, is to compensate for the poor layout by higher standards of fire protection. Similarly, we now try to locate plants away from residential areas but housing has grown up around some old plants. Short of removing the houses or plants there is nothing that we can do.

Strengthened control rooms have been built on many new plants. It is difficult to strengthen or replace an existing control room but it can be done¹³. It is easy to remove large picture windows and heavy light fittings, and to use special glass in any remaining windows (or glass protected by plastic film).

Gas detectors are as easy to install on an old plant as on a new one. Improved fire insulation is almost as easy to install on an old plant. Remotely-operated emergency isolation valves are rather more difficult to install, as lines have to be cut and welded, but have been successfully fitted on many old plants.

The ventilation of many old compressor houses has been improved by knocking down some or all of the walls. They are not usually load bearing. The most difficult part of the operation may be relocating equipment which is fixed to the walls. Improvements to the drainage are more difficult. On many old plants the ground is sloped so that spillages run towards sources of ignition (see Chapter 3) or collect underneath the plant. It is often difficult or impossible to regrade the slope of the ground, but this has been done on some plants. Some old plants (see Chapter 5) have surface drains. Installing underground drains is very expensive and disruptive and is rarely attempted.

A liquid-phase hydrocarbon processing plant, actually the scene of the accident described in Chapter 5, was constructed using pipework with compressed asbestos fibre (caf) gaskets. After a number of flange leaks had occurred a change to spiral-wound gaskets was suggested but the size of the task – there were thousands of joints – appeared daunting. Further consideration led to a practicable solution. It was decided to replace all the gaskets in lines carrying liquid but not those in vapour lines. Three thousand gaskets were replaced over two years, during the normal 6-monthly shutdowns, joints exposed to liquids above their boiling points being changed first. This example shows how an improvement to an existing plant which at first appears too large to contemplate becomes practicable when it is pruned a little and spread over several years.

A similar example is provided by item 10 of Chapter 15. After a screwed joint on an old plant had leaked many, but not all, screwed joints were replaced. In general screwed joints attached to main process lines were replaced but those beyond the first isolation valve, which could be isolated if they leaked, were left alone.

Some older plants contain mild steel pipes which can become too cold, and therefore brittle, under abnormal operating conditions and this has caused some serious leaks and explosions¹⁴. Complete replacement of the mild steel lines is obviously impracticable. One company carried out a detailed study of its older pipework to determine its 'fitness for purpose'. Some lines were replaced; some were radiographed, to confirm that the welds were free from defects, and then stress-relieved, thus making them able to withstand lower temperatures. In other cases additional lowtemperature alarms or trips were installed or the importance of watching the temperature was emphasised in operator training. In the incident described in Chapter 24 this was not done.

After two pipe failures had occurred another plant carried out a comprehensive review of their pipework to identify the changes needed and to put them in order of priority¹⁵.

Replacement of relief valves which are now known to be undersized is straightforward but enlargement of the flare header into which the valves discharge is more difficult. Trip systems have therefore been used to avoid or reduce the need for larger relief valves or to avoid a corresponding increase in the size of the flare header¹⁶.

Although we cannot always bring the hardware on our old plants up to the latest standards ('Inconsistency is the price of progress') we can make sure that the procedures (that is, the methods of operation, training, instructions, testing and inspection, and auditing) are fully up to standard. This is at least half the problem. The earlier chapters have shown that if we want to prevent accidents, changes to procedure are just as necessary as changes to the hardware. Safety by design is a desirable objective, and should always be our aim, but is not always possible, or practicable.

The following accident shows what can happen when good procedures do not compensate for poor design.

In 1973 a cage collapsed at Markham Colliery, Derbyshire, UK, killing eighteen men and seriously injuring eleven. The design was poor. The newspapers said that sixteen separate safety systems had to fail before the cage would collapse but all these systems operated the same brake. This brake was applied by powerful springs, held off by compressed air. The springs acted through a steel rod, 2.7 m long by 50 mm diameter which operated a lever (Figure 30.1). The bearing at the bottom of the rod could not be lubricated; it became stiff, the rod became bent and then broke.

A similar brake had failed 12 years earlier, though without serious consequences. Replacement was considered too expensive and, in any case, would have taken some time. The Coal Board's Divisional Chief

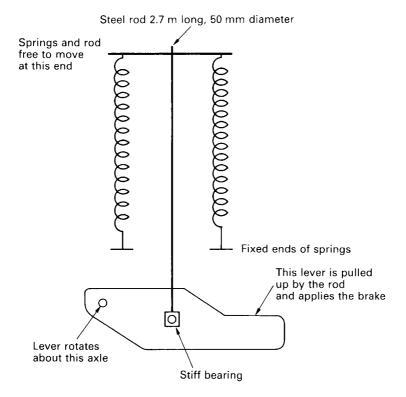


Figure 30.1 The brake system on the cage at Markham Colliery. The rod was 'single-line' and when it failed the cage fell out of control

Engineer issued an instruction that all similar rods should be examined. He did not say how they should be examined or how often. At Markham the rod was not removed but merely examined in position and it was not scheduled for regular examination in the future. The brake was tested every 3 months but the loads used were estimated and were sometimes less than the normal working load¹⁷.

To sum up this section:

- (1) If a change is as easy, or almost as easy, to make on an old plant as on a new one, then it should be made, unless the plant is due to be shut down in a few years or there is another way of achieving the same objective.
- (2) We should not accept a higher standard of risk (to operators or the public) on an old plant than we would accept on a new one, but the methods we use to obtain that standard may be different. We may have to rely more on improvements to the procedures. If we do decide to do so, this must not be mere lip-service. We must be prepared to demonstrate that we have really improved the software.
- (3) Newer plants often get the best managers and operators. Yet old plants, with their greater dependence on high standards of operation and management, may be in greater need of them. New plants have the glamour, and people like to be transferred to them, but we must take care that old plants are not starved of resources.
- (4) When new standards are designed to prevent damage to plant or loss of production rather than injury to people, it is legitimate to leave old plants unchanged. Whether or not we do so should depend on the balance between probabilities and costs.
- (5) We need to know how far our plants fall short of modern standards. Hazard and operability studies and relief and blowdown reviews can tell us.

30.8 Human error

Many accidents, as we have seen, are blamed on human error, usually an error by someone at the bottom of the pile who cannot blame someone below him. Managers and designers, it seems, are either not human or do not make errors. In the process industries this attitude is much less common than in was; many companies now realise that almost every accident is due to a management failing and they will not accept human error as the cause of an accident. Only in Chapter 12 (Chernobyl), Chapter 20 (*Herald of Free Enterprise*), Chapter 21 (aircraft accidents), Chapter 23 (signals passed at danger) and Chapter 24 (Longford) did we find senior people blaming those below them. The pilots of an aircraft, though highly skilled people, are in a similar position to process operators: they have no one below them to blame.

The term human error is not a useful one as it does not lead to effective action. If we say that an accident was due to human error, we tend then to say that someone should take more care. This is not very helpful as no one is deliberately careless. If we look more closely at so-called human error accidents we can divide them into different groups which call for different actions.

- *Mistakes*: people did not know what to do (or, worse, thought they knew but were wrong). We should improve the training or instructions or, better still, simplify the job.
- Violations (non-compliance): someone knew what to do but decided not to do it. We should explain why the job should be done the correct way as we do not live in a society in which people will follow the rules just because they are told to do so. In addition, we should check from time to time to see that the correct methods are being used. Incorrect methods can often be followed for months or years before an accident occurs (as at Clapham Junction, Section 19.1). (How many times have you exceeded a speed limit without being stopped?) Better still, can the job be simplified? If the safe way of doing it is difficult, people will find an unsafe way.
- *Mismatches* between the job and the ability of the person asked to do it: someone knew what to do and intended to do it but it was beyond his or her physical or mental ability, perhaps beyond anyone's ability. In some cases we may have to change the person but it is usually better to change the work situation, that is, the plant or equipment design or the method of working.
- *Slips and lapses of attention*: someone knew what to do, intended to do it and was able to do it but failed to do it or did it incorrectly. These are like the slips and lapses of everyday life but more serious in their consequences. Human nature being what it is, they are inevitable from time to time and there is little that we can do to prevent them except, when we can, to reduce stress and distraction. It is usually more effective to change the work situation so that there are fewer opportunities for errors or so that the errors have less serious consequences (see Section 30.4).

The various sorts of human error can be illustrated by an accident which occurred because someone failed to open (or close) a valve. It could have been a mistake: he did not know he was expected to close the valve. It may have been a violation: he knew he was expected to close the valve but decided it was unnecessary or, in an extreme case, could not be bothered. It may have been a mismatch: someone intended to close the valve but found that it was too stiff. Finally, and most likely, it could have been a slip or lapse of attention: someone intended to close the valve but being busy or under stress, it slipped his or her mind. The various sorts of human error are discussed and illustrated more fully in reference 18.

If then accidents are due to managerial failings, failure to provide adequate training, instruction, supervision, equipment or methods of working, should managers be punished after an accident? The public, encouraged by the press, seem to believe that there must be someone to blame for every accident (see the quotation by A. Cruikshank at the beginning of Chapter 12). However, managers at all levels, like the rest of us, need training, instructions and supervision and like the rest of us, do not always get them. Often directors and senior managers do not provide them because they themselves do not realise that they could do more to prevent accidents by providing better leadership for their staff. It is not sufficient to exhort people to work safely and to comment on the lost-time accident rate. They should identify the real problems, agree solutions and follow up to see that the solutions are working. This is, of course, normal good management but is often not followed so far as safety is concerned. Safety training for those at the top of a company is more important than training for those at the bottom as if those at the top have the right approach, the rest will follow.

Several reports have pointed out that most management schools do not include safety in their curricula and that most books on management do not mention it or do so only briefly^{19,20}.

30.9 Emphasise actions, not causes

A theme brought out in almost every chapter is the need to look beyond or below the immediate technical causes of an accident, usually those that first come to mind, for the underlying causes. In Parts 2–4 of the Introduction I have stressed the advantages of asking, 'How can we prevent this incident happened again?' rather than asking, 'What was the cause?' The following extracts from a company's annual summary of a year's incidents bring this out very clearly. The published cause is listed first and then I ask some of the questions that could have been asked to decide on the action to be taken. These questions may have been answered in the full report but putting a cause rather than an action in the summary report doesn't give readers a correct overview of the actions needed in the organisation as a whole to reduce accidents.

Incorrect use of protective clothing:

This tells us little. Was it due to ignorance, in which case better training may be needed; or was the correct method of using it difficult, in which case perhaps it should be redesigned? Was the most suitable protective clothing used?

Age hardening of material:

Was this foreseen? If not, why? Was the correct material used? Should there be regular inspection (or more frequent inspection) and/or replacement?

Delay in attending to steam leak:

Why was there delay? Did no one appreciate the hazards produced by delay? Was the repair given too little priority? Or was it right to keep the steam flow in use? Should on-line methods of stopping leaks be considered?

Fault on portable instrument:

Should we improve the design, use a different design, check the instrument more often or check it more thoroughly?

Hazard not foreseen during risk assessment:

Could it reasonably have been foreseen? Was the risk assessment procedure poor? Was it applied correctly and thoroughly? Did the people involved have the necessary knowledge and experience? Did they recognise the importance of risk assessment or had it become a tiresome formality?

Inadequate instrumentation on tank:

Was it always inadequate, in which case we need to ask if the guidance given to designers is adequate, if a Hazop was carried out on the design and, if so, if the choice of instrumentation was queried? Or was the instrumentation not up to modern standards in which case we should ask if the fitness for purpose of old equipment is reviewed from time to time.

To be fair to the company concerned, they have tried to move away from a blame culture and no person or group is blamed for the accidents but they have not moved far enough. Things, processes or systems are now blamed, especially systems. Instead of asking who or what failed we should ask what should we do differently in future.

One method of encouraging people to look for the underlying or root causes of accidents as well as the immediate causes and triggering events, suggested by Majora²¹, is to complete a 'why-why' diagram, systematically asking the questions, 'Why did this happen?'. Figure 30.2 shows this technique applied to the accident described in Chapter 4.

30.10 A final note

I have, I hope, established the main thesis of this book, that most accidents have no simple cause but arise as the result of many interacting circumstances.

What?	Why?	Why?	Why?	Why?	Why?
		— Belief that ignition — was impossible	 Ignorance of others' experience 		
		Leak	Poor joint making	— Every fitter	 Desire for flexibility and dislike of elitism
Deaths, injuries— and damage	Explosion	Containment	 Reluctance to operate and maintain unenclosed plant 	 Ignorance of others' experience 	
		Ignition source	 Poor maintenance of flameproof equipment 	Poor auditing	 Inaccessibility
Eitereo 30 2 A Why	No explosion	 Belief that ignition — was impossible 	Venting 20.2 A Why Why diamant for the continued in Charter A Transmost of others experience	in and incularity in	Chanter A) includes a

Figure 30.2 A wny-wny dragram for the accurate described in Chapter 4. Ignorance or outers experience (caucu manary in Chapter 4) includes a failure to recognise or accept that such experience may be relevant. The two places where lines join are AND gates, that is, a leak, containment and a source of ignition were needed before an explosion could occur. Removal of either could have prevented the explosion (or made it less likely). A leak could have been made less likely by removing the conditions shown to the right of it, and so on

As a result there are many ways of breaking the chain of events that culminates in an accident. To what extent is this true elsewhere? Can we apply layered investigation in other fields?

Many writers have shown that the effects of natural disasters are not entirely due to natural causes but are often made worse by human actions. Thus removing trees which absorb water can make land prone to flooding; removing vegetation which stores water can make land prone to drought²². To say that the floods or droughts are due to Acts of God, beyond our control, is at best simplistic, at worst wrong.

Similarly, famines are not simply due to harvest failure (nor is harvest failure always due to climatic irregularities or crop disease). Most famines occur when there is no absolute food shortage, but rather a breakdown of distribution facilities or a shortage of money with which to buy the food that is available. The great Bengal famine of 1943 was triggered by a 5% fall in food production. Conversely, harvest failure has little effect if food can be supplied from elsewhere. To prevent famine we have to look at public and private provision for relief, transport, food storage and much more. Finally, is famine the major cause of starvation or is ongoing malnutrition a greater problem?²³

Similarly diseases have many causes, as Hippocrates pointed out many centuries ago²⁴. It is simplistic to ask if a particular illness is due to hereditary or the environment, to infection or something else. Susceptibility to a disease may be inherited but it may not develop unless other factors are present as well.

In an entirely different field, why was there an enormous growth in cathedral and church building in the 13th century? In France 600 cathedrals and major churches were built between 1170 and 1270.

The immediate technical causes may have been the invention of the ribbed vault and rising living standards which made available resources above those needed for subsistence. But these merely made the construction of large churches possible. Why did those in authority want to build them? It was an age of faith; perhaps they believed that anything was possible with God's help, and wished to raise monuments to His Glory. But the 13th century was also an age of questioning and heresy, new ideas and better communications, an age in which people wanted to do what had not been done before, and these factors may have been more important²⁵.

A final word of caution: suppose an accident is due to corrosion. Such a statement, I have tried to show, is superficial. Before we can prevent further corrosion we need to know much more. Was corrosion foreseen during design and if not, why not? Were the right materials of construction used? Was there any monitoring for corrosion, and, if so, was any notice taken of the results? Were operating conditions the same as those foreseen during design?

The statement about corrosion, though superficial, is probably correct. If we have doubts, it is easy to get another opinion. As we uncover the underlying causes it often becomes more difficult to be sure that we have uncovered the truth. We may be shown an instruction that certain corrosion monitoring should be carried out but was this instruction known to the people on the job? Did anyone check to see that it was followed? Was it practicable to follow it? Were the necessary resources provided? We must not allow ourselves to be fobbed off by statements such as 'the accident was due to organisational weaknesses'. This may be OK as an overall conclusion but organisations have no minds of their own. Such statements should be backed up by recommendations that named people should carry out specific actions in a specific time. Unless this is done, nothing will happen, except a repeat of the accident.

References

- 1 Quoted by Neal, W., With Disastrous Consequences..., Hisarlik Press, London, 1992, back cover.
- 2 Kletz, T. A., What Went Wrong? 4th edition, Gulf Publishing, Houston, Texas, 1998.
- 3 Reason, J., Bulletin of the British Psychological Society, Vol. 40, April 1987, p. 201.
- 4 Kletz, T. A., Plant/Operations Progress, Vol. 7, No. 2, April 1988, p. 5.
- 5 Kletz, T. A., *Lessons from Disaster How Organisations have No Memory and Accidents Recur*, Institution of Chemical Engineers, Rugby, UK, 1993, Chapter 7.
- 6 Kletz, T. A., *Process Plants: A Handbook for Inherently Safer Design*, 2nd edition, Taylor & Francis, Philadelphia, PA, 1998.
- 7 Kletz, T. A., *Hazop and Hazan*, 4th edition, Institution of Chemical Engineers, Rugby, UK, 1999.
- 8 Knowlton, R. E., A Manual of Hazard and Operability Studies, Chemetics International, Vancouver, Canada, 1992.
- 9 Malagasy proverb, quoted by A. Jolly, *National Geographic Magazine*, Vol. 171, No. 2, Feb. 1987, p. 183.
- 10 Kletz, T. A., Lessons from Disaster How Organisations have No Memory and Accidents Recur, Institution of Chemical Engineers, Rugby, UK, 1993.
- 11 W. H. Doyle was probably paraphrasing H. L. Mencken, 'There is usually an answer to any problem: simple, clear and wrong' (quoted by Rosten, L., *Leo Rosten's Book of Laughter*, Elm Tree Books, London, 1986, p. 363).
- 12 Kletz, T. A., Loss Prevention, Vol. 14, 1981, p. 165.
- 13 Barker, D. D., US Experience in Building Analysis and Retrofits from Blast Resistance, Third International Conference on Loss Prevention in the Oil, Chemical and Process Industries, Singapore, 4–8 Dec. 2000.
- 14 van Eijnatten, A. L. M., Chemical Engineering Progress, Vol. 73, No. 9, Sept 1977, p. 69.
- 15 Matusz B. T. and Sadler, D. L., 'A comprehensive program for preventing cyclohexane oxidation process piping failures', *Proceedings of the 27th Annual Loss Prevention Symposium*, American Institute of Chemical Engineers, New York, 1993, Paper 12f.
- 16 Kletz, T. A., *Dispelling Chemical Engineering Myths*, 3rd edition, Taylor & Francis, London and Phildelphia, PA, 1996.
- 17 Accident at Markham Colliery, Derbyshire, Her Majesty's Stationery Office, London, 1974.
- 18 Kletz, T. A., *An Engineer's View of Human Error*, 3rd edition, Institution of Chemical Engineers, Rugby, 2001.
- 19 Advisory Committee on Safety of Nuclear Installations Human Factors Study Group, *Third Report: Organising for Safety*, Her Majesty's Stationery Office, London, 1993, p. 47.

324 Learning from Accidents

- 20 Buttolph, M., *Health and Safety at Work*, Vol. 21, No. 7, p. 20, No. 8, p. 24 and No. 9, p. 29, July, August and Sep. 1999.
- 21 Majora, S., Managing Ideas for Profit, The Creative Gap, McGraw-Hill, London, 1992.
- 22 Wijkman, A. and Timberlake, L., *Natural Disasters Acts of God or Acts of Man*, International Institute for Research and Development, London, 1984, pp. 6, 29 and 30.
- 23 Garnsey, P. in *Understanding Catastrophe*, edited by Bourriau, J., Cambridge University Press, Cambridge, UK, 1992, p. 145.
- 24 Wingate, P., The Penguin Medical Encyclopaedia, Penguin Books, London, 1972, p. 208.
- 25 Tuchman, B., Practising History, Ballantine Books, New York, 1982, p. 232.

Some questions to ask during accident investigations

This questionnaire is intended to help us think of some of the less obvious ways of preventing an accident happening again. It will be more effective if the questions are answered by a team rather than a person working alone. The team leader should be reluctant to take 'Nothing' or 'We can't' as answer. He should reply, 'If you had to, how would you?'

WHAT is the purpose of the operation involved in the accident?WHY do we do this?WHAT could we do instead?HOW else could we do it?WHO else could do it?WHEN else could we do it?WHERE else could we do it?

WHAT equipment failed?

HOW can we prevent failure or make it less likely? HOW can we detect failure or approaching failure? HOW can we control failure (ie, minimise consequences)? WHAT does this equipment do? WHAT other equipment could we use instead? WHAT could we do instead?

WHAT material leaked (exploded, decomposed, etc.)?HOW can we prevent a leak (explosion, decomposition, etc.)?HOW can we detect a leak or approaching leak (etc.)?WHAT does this material do? Do we need so much of it?WHAT material could we use instead?WHAT safer form could we use the original material in?WHAT could we do instead?

WHICH people could have performed better? (Consider people who might supervise, train, inspect, check, or design better than they did as

well as people who might construct, operate and maintain better than they did.)

WHAT could they have done better?

HOW can we help them to perform better? (Consider training, instructions, inspections, audits etc. as well as changes to design.)

Why did the accident happen when it did and not at some other time? This question should always be asked after a fire or explosion. It is usually found that several hidden or ongoing faults have been present, continuously or frequently, for some time and when a triggering event occurred the fire or explosion was inevitable. For an example see Section 2.7. While we should try to remove the triggering event, often a source of ignition, it is usually more effective to remove the hidden or ongoing faults. Typical faults are the presence of a flammable mixture, a leak of air into equipment, and protective equipment inadequate, out of order or not in use.

Rather than ask what is the cause of an accident it is better to ask, 'What is the best way to prevent it happening again?' The most common answers are:

- 1 More knowledge of past accidents.
- 2 Better advice in codes and instructions (based on 1).
- 3 Better observation of good practice.
- 4 Better understanding of the physics and chemistry.

Accident classification

Many companies like to classify accidents in some way so that they can be summarised in periodic surveys and trends can be detected. The following are some possible classifications. Underlining indicates the commonest category in each method of classification:

By type of error (since all accidents are due to an error by someone – operator, designer or managers). Possible types of error (see Section 22.8) are:

- <u>Slips and lapses of attention</u>
- Mistakes (that is, errors due to poor training or instructions)
- Violations (that is, non-compliance with instructions or recognised good practice)
- Lack of ability (mismatches): the task is beyond the ability of the person asked to do it, perhaps beyond anyone's ability.

By location of error (that is, the function in which an error occurred). It could have occurred during <u>design</u>, fabrication, construction, <u>operations</u>, maintenance, experimentation or <u>management</u>.

By degree of novelty. Possible classifications are:

- <u>Has happened before</u>
- Novel but foreseeable
- Difficult to foresee.

By precursor action. The accident could be the result of:

- <u>Preparation for maintenance</u>
- <u>A modification</u>
- An urgent job combined with a belief that the safety procedures could be relaxed
- Demanning and loss of experience
- Absence of key people (either temporarily, as in Chapter 8, or continuously as a result of demanning or re-organisation, as in Chapter 24).
- Unusual mode of operation (including start-up and shutdown)
- Work carried out by contractors (including construction)
- Everything steady and normal. (If this is the case and the plant has gone for a long time without an accident, perhaps people have become complacent and have started to relax precautions and their awareness of hazards. See Appendix 2, item 12.)

Myths on accident investigation

In my book *Dispelling Chemical Engineering Myths*,¹ I list nearly a hundred beliefs about technology, management and the environment which are not wholly true, though there is often a measure of truth in them. The following are some myths on accident investigation. Most of them have already been discussed in the preceding chapters but it may be useful to have then gathered together.

1 Most accidents are due to human error

In a way this is true as every accident is due to an error of some sort by someone: by the person, usually a manager or supervisor, who decides what to do; by the person, often a designer, who decides how to do it; or by the person, usually an operator or maintenance worker, who has to do it. However, when people write 'Accident due to human error' on a report they are usually thinking of an error by the do-er, the person at the end of the chain of responsibility who closed the wrong valve or misunderstood an instruction. To say that accidents are due to human error, however, is unhelpful. It does not lead us towards effective methods of prevention. Telling people to take more care will not prevent errors. We need to know the reason for the error and act accordingly (see Section 30.8) and we need to look for ways of removing opportunities for error. We can't fall down stairs if we live in a bungalow.

2 Natural accidents are 'Acts of God' and are unavoidable

'Acts of God' is an expression we should avoid, as it implies that we can do nothing about them. Similarly, the use of phrases such as 'cruel fate' implies helplessness and inevitability and discourages a search for ways of preventing the accident or disaster.

However, to quote from a book on natural disasters²:

Some disasters (flood, drought, famine) are caused more by environmental and resource mismanagement than by too much or too little rainfall. The impact of other disasters, which are triggered by acts of nature (earthquake, volcano, hurricane) are magnified by unwise human actions.

Humans can make land prone to flooding by removing the trees and other vegetation which absorb this water.

Humans can make land more drought-prone by removing the vegetation and soil systems which absorb and store water...

In other disasters, such as cyclones and tsunamis, humans can increase their vulnerability by destroying bits of their natural environment which may act as buffers to these extreme natural forces. Such acts include destroying reefs, cutting mangrove forest and clearing inland forests.

The Ethiopian famines of the 1980s were due to mismanagement, not drought. Israel, a food exporting country, has a *lower* rainfall than Ethiopia but in that country over-grazing and deforestation have resulted in a loss of topsoil and there is little irrigation.

Similarly, suppose lightning ignites the flammable vapour in a storage tank and triggers an explosion. We cannot prevent the lightning but we can prevent the results by using a floating roof tank or nitrogen blanketing or installing a flame trap in the vent line and by seeing that this protective equipment is kept in working order. The explosion could have been prevented by better design and better methods of working.

3 The purpose of accident reports is to establish blame

This is the policeman's view, shared by the media and the public. In industry it is more important to determine the action needed to prevent the accident happening again. Do we need better training, better design, better methods of working, better instructions, better observation of instructions and so on? There are usually many ways of preventing every accident, as the chain diagrams in most chapters show. See also the Introduction, Section 3.

Why is the gut reaction of most people to look for someone to blame? Lewis Wolpert suggests a reason³: Primitive people, he says, could find no clear cause for many important events such as natural disasters, death and disease. They would have felt uncomfortable about their inability to understand or control these events. The only causal agent our ancestors were sure existed was the action of an animal or a human. So what could be more natural than to assume that someone caused these inexplicable events, even though the mechanism was not obvious. So they blamed witches or human-like gods. Wolpert quotes Lucien Levy-Bruhl: 'No essential difference has been established between primitive mentality and our own. There is a mystical mentality more marked among primitive societies than our own, but present in every human mind'.

Wolpert continues, 'The human mind, far from being infinitely malleable, tends to impose order and mould experience according to in-built patterns... Scientific thinking is not part of our make-up. The scientific method, with its emphasis on objective evidence and internal consistency, leads to conclusions that do not sit comfortably with commonsense beliefs and natural expectations'.

4 If someone's action has resulted in an accident, the extent of the damage or injuries is a measure of his or her guilt

Many people believe this though it is obviously wrong. Suppose I leave my car on a hill, do not leave the brake on, do not leave it in gear and do not turn the wheels so that the car tends to move against the kerb. As a result it runs downhill. It is a matter of chance whether it causes a serious accident, a minor accident or no accident at all, but my negligence is the same in each case. In many companies injuries are investigated thoroughly but so-called 'near misses' – really near accidents – are ignored and opportunities of preventing future accidents are lost. Next time we may not be so lucky. The thoroughness of an accident investigation should reflect what might have happened but for good luck did not, not what did happen (see Section 23.1).

5 We have reached the limit of what can be done by engineering to reduce accidents. We must now concentrate on human factors

This is often heard. It is true that in many cases we may have reached the limit of what can be done by adding on trips, alarms and other protective devices but we have not reached the limit of what can be done by inherently safer design, that is, by avoiding hazards instead of controlling them (see Section 30.4). In some cases designers have failed to use simple cheap ways of preventing errors, such as making incorrect assembly impossible. In other cases they have missed the opportunity to replace a hazardous raw material or solvent by a safer one. The reaction to signals passed at danger (Chapter 23) is another example.

6 Most industrial accidents occur because managers put costs and output before safety

This is often said in newspapers and safety magazines but while most accidents could be prevented by better management, the managerial failings are due to ignorance of what is possible rather than deliberate decisions to accept excessive risks. Managers are not supermen or superwomen. They suffer from the same failings as the rest of us (see the Introduction, Section 4).

7 Most industrial accidents occur because workers fail to follow instructions

This is the opposite of the 6th myth; it is not often heard today but was heard quite frequently a few decades ago. The last time I heard it stated

in public was after I had given a talk to the staff of a large oil company. Someone asked why I had said so much about the actions managers should take to prevent accidents when it was well-known that most accidents were due to the carelessness or irresponsibility of the injured man or one of his fellow-workers. When I went to the airport for my plane home I felt I should check in for a journey on a time machine back to the present-day.

My host explained that the questioner had recently returned to the UK after spending many years in an overseas refinery and had been shielded from all the changes in outlook that had taken place while he was there. Such people can be a disaster if they come back to take up a senior job.

8 Most industrial accidents occur because workers are unaware of the hazards

We are getting warmer. Many do occur for this reason. To prevent them we need better training or instructions but before providing them we should ask if our instructions are too numerous and too complex. Could the task be simplified? Are the instructions so complex because they have been written to protect the writer rather than help the reader?

9 Two competent and experienced investigating teams will find the same causes for an accident

They will usually find the same immediate cause or triggering event. For example, in the explosion at Longford described in Chapter 23, Exxon, the Court of Inquiry and every commentator agreed that the immediate cause was the introduction of warm liquid into a vessel that was so cold that it had become brittle.

However, there was no agreement on the reasons why this occurred. Exxon blamed the operators who had been trained and should have known better. The Court of Inquiry blamed the poor quality of the training, which told the operators what to do but left them with a poor understanding of the process. The detailed instructions did not even cover the problem that arose. The court also blamed a reduction in supervision and the transfer of all but one of the professional engineers from the site to the head office in Melbourne.

Looking more deeply at these causes, why was supervision reduced and the engineers transferred. The company was following a fashion and making major change in organisation without a systematic study of the possible results (see Chapter 23).

An accident report can tell us more about the outlook, background and limitations of its authors than it tells us about the events that occurred.

Jared Diamond writes4:

Contrary to assumptions cherished by modern literary society, I suspect that we still learn best the way we did during most of our evolutionary history – not by reading but by direct experience...

We surely do use writing-based knowledge when we are in a rational mode and have our papers spread in front of us. That's our mode for much of the day, while we are routinely doing our jobs... But are we in that rational mode when making the 'big' decisions that we reach by gut feelings rather than by spreading out sheets of paper...

I don't think so. For us the lessons that really sink in aren't always those learnt from books, despite what historians and poets would like us to believe. Instead, we absorb most deeply the lessons based on our personal experience, as everybody did 5400 years ago... Our outlook is shaped especially strongly by early events, and our experiences later in life form only a thin veneer on which we draw during our more rational moments.

Three comments:

- 1 We do learn from experience of accidents and rarely let the same one happen again but when we leave we take our memories with us. We need to find ways of passing on our knowledge (see Section 30.6).
- 2 The next best thing to experience is not reading about an accident or listening to a talk on it but discussing it (see Section 4 of the Introduction).
- 3 When we investigate an accident, and particularly if we are involved in some way, it is hard for us to be dispassionate and our mindsets and self-interests can easily take over. Without making a conscious decision to do so, we look for shortcomings in other departments rather than our own and tend to blame those below us rather than those above us.

10 The 1974 Health and Safety at Work Act was the result of the explosion at Flixborough earlier that year

I have seen this in print several times. The explosion was by far the worst in the history of the UK chemical industry, if we exclude the manufacture and storage of explosives; the Act is dated 1974. What could be more obvious? However, governments do not act so quickly. The Act had already been passed by Parliament when the explosion occurred on 1 June, but was not yet fully in force. If it had been the company would almost certainly have been prosecuted for failing to provide a safe plant and system of work. The CIMAH regulations introduced following Flixborough (see Section 8.8) came into force in 1984, about par for the course.

11 When senior people don't know what is going on this is due to the failures of their subordinates to tell them

After an accident senior people sometimes say, 'If I had known that was happening I would have stopped it'. This is no excuse. Senior people

should not wait to be told but should visit the plant, keep their eyes and ears open, listen to lunchtime gossip – it helps if they lunch in the canteen rather than in a management dining room.

When I was an assistant works manager I had to approve occasional claims for clothes damaged by leaks of corrosive chemicals or occasional overtime for men who worked late cleaning up spillages. One day I realised that these were dangerous occurrences but I was not seeing incidents reports on all of them.

Captain Cook was said to sense when land was near and then come on deck. Similarly I have known managers who had an uncanny knack of turning up at trouble spots. At the other extreme, at Longford (see Chapter 23) all the professional staff were moved to head office and had to rely on occasional visits, logs and telephone calls to find out what was happening.

12 When everything has run smoothly for a long time, and accidents are few, we know we have got everything under control

Not so, for two reasons. First, a low lost-time accident rate is no indication that the process safety is under control, as most accidents are simple mechanical ones, such as falls. In many of the accidents described in this book the companies concerned had very low lost-time accident rates. This introduced a feeling of complacency, a feeling that safety was well managed.

Second, major incidents are fortunately rare events. 'Under the assumption that success demonstrates competence, people drift into complacency, inattention and habitual routines'⁵. When someone tells me that their plant must be safe as it has operated for twenty years without a serious incident, I ask them if an incident in the 21st year is acceptable.

To avoid serious incidents everyone has continually to keep in mind that they are dealing with potentially dangerous materials and processes. The number of people employed should be sufficient to cope with emergencies and not just with normal running and they should have adequate knowledge and experience. Every demand on the protective systems, such as every operation of a safety trip or interlock, should be reported and investigated. Lessons from experience elsewhere should be followed up and there should be regular reminders of past incidents (see Section 30.6).

When I was a safety adviser with ICI a factory inspector once said to me, 'When I read your *Safety Newsletter* and see all your incidents being brought into the open, I relax. When your boss starts to tell me how good you are, I start to worry.'

References

¹ Kletz, T. A., *Dispelling Chemical Engineering Myths*, 3rd edition, Taylor & Francis, London and Philadelphia, PA, 1996.

334 Learning from Accidents

- 2 Wijkman, A., and Timberlake, L., *Natural Disasters Acts of God or Acts of Man?*, International Institute for Research & Development, London, 1984, pp. 6, 29 & 30.
- 3 Wolpert, L., Daily Telegraph, 24 Jan. 2001, p. 25.
- 4 Diamond, J., Natural History, Dec. 2000/Jan. 2001, p. 24.
- 5 Hopkins, A., *Lessons from Longford*, CCH Australia, Sydney, Australia, 2000, Chapter 11.

Appendix 3 Further reading

- Ferry, T. S., *Modern Accident Investigation and Analysis*, Wiley, New York, 1988.
- *Guidelines for Investigating Chemical Process Incidents*, American Institute of Chemical Engineers, New York, 1992.
- Hopkins, A., *Lessons from Longford*, CCH Australia, Sydney, Australia, 2000 (see Chapter 24).
- *Learning from Accidents* and *Incident Reporting*, Safety Training Packages Nos. 20 and 26, Institution of Chemical Engineers, Rugby, UK.
- Turner, B. A. and Pidgeon, N. F., *Man-Made Disasters*, 2nd edition, Butterworth-Heinemann, Oxford, UK, 1988.

In many ways the best further reading is accounts of accidents in other industries. The same underlying causes are illustrated and because we are not involved we see them more clearly. I recommend the books on civil and mechanical engineering failures by Henry Petrowski, especially, *To Err is Human* (St Martins Press, New York, 1982) and *Design Paradigms* (Cambridge University press, New York, 1994). I also recommend books on railway accidents. The following are just a few of the many that have been published:

- Hall, S., Danger signals (1987), Danger on the Line (1989) and British Railway Disasters (1996), all published by Ian Allen, Shepperton, UK.
- Rolt, L. T. C., Red for Danger, 3rd edition, Pan Books, 1976.
- Schneider, A. and Masé, A., *Railway Accidents of Great Britain and Europe*, David and Charles, Newton Abbot, UK, 1968.

Vaughan, A., Tracks to Disaster, Ian Allen, Shepperton, UK, 2000.

Afterthought

Man has three ways of learning: Firstly, by meditation; this is the noblest. Secondly, by imitation; this is the easiest. Thirdly, by experience. This is the bitterest.

Confucius

Applied to hazards, *meditation* includes systematic techniques such as hazard and operability studies and design calculations.

Imitation includes learning from the experience of others, as described in design standards, codes of practice, books and accident reports.

Experience is waiting until we have had an accident ourselves¹.

Index

Almost every page contains implied or explicit references to subjects such as: *cause*, *design*, *human error*, *ignorance*, *managers* and *responsibility*. Such terms are referenced only when they are specifically discussed.

Abbeystead, 157-8 Aberfan, 146-51 Access: for escape, 56 for maintenance, 15, 76, 71 Accident investigation nature of, 1-3, 15, 319-27 Accident chains, 7, 120, 322 Accident classifications, 287 Accident models, 7 Accident reports, 9-10, 162-3 example 177-8 see also Recommendations Actions 3-4 319-20 see also Recommendations Additives, 287 Advice, to take with caution, 36-7 Aerosols, 285 Air: compressed, 27-9 diffusion of, 25, 30 Aircraft accidents, 234-51 explosions, 50 ground collisions, 244-6 mid-air collisions, 242, 244 Aircraft factories, 21, 246 Airships 234-6 Alarms: evacuation. 53-7 high level, 191 high temperature, 114 ignored, 114 low temperature, 315 oxygen, 169 testing of, 25-6

ventilation, 131 see also Flammable gas detectors 'All', ambiguity of, 35, 54 Alexander Kielland rig, 299-301 Amateurism, hazards of, 52-62 Ammonia, 60, 183, 190, 285 Ammonium nitrate, 110 Ancillary units, neglect of, 123, 213 Apathy, 279 Ariadne space rocket, 306-7 Assessment, see Ouantitative risk assessment Athens air accident, 240 Attention, lapses of, 318 see also Human error Audits, 20, 30, 68-9, 75, 114, 140-1, 203, 206, 224, 230, 293-5, 310 ineffective, 203, 295 see also Inspection Authority, 36-37 Backflow, 24-5, 60, 123, 164-5 Batch plants, 103-8 Bellows, 84-6, 90-1, 182, 185-6 Bhopal, 110-20, 155 Blame: after aircraft accidents, 234, 236, 238-40, 242, 244, 248, 251 at Chernobyl, 135-42 at Flixborough, 90 after mine accidents, 277-8 psychology of, 329-30 after railways accidents, 99-101, 259-62, 264-65 at Tay Bridge, 99-101

Blame (cont.) undesirability of, 3-6, 36, 220, 271, 320 Blast furnaces, 156 Blind eyes, 15, 141, 169, 279 Blinds, see Slip-plates Blow-down valves, 144 Boiling Liquid Expanding Vapour Explosions (BLEVEs), 83-6, 91-4, 108.110 Bolts, seized, 13-15 Botching, 184-5, 190-1, 253-4, 279 Brainstorming, 7 Brittle failure, 267-71 Bromine, 286 **Buildings**: blast resistant, 92 collapse of, 253-6, 288 explosions in, 49 strength of, 46, 253-6 see also Compressor houses Buffalo Creek, 151-3 Burns, 168, 170 chemical, 166-7, 177 Bursting discs, 103 Butane, 182-3, 267, 285 Calcium carbide, 23 Camouflage by trivia, 246-7 Cancer, 135-6, 143, 287, 303-4 Carbaryl, 112 Carbon bed absorbers, 282-3 Carbon dioxide, 158, 286 solid, 36 Carbon monoxide, 197, 276 Cast iron, 48, 98-99 Catchpots, 103, 105-6 Causes of accidents, 3-4, 319-20, 331-2 of typical minor accidents, 162-76 underlying, 6-8 see also Layered accident investigation CFCs, 284-5 Chains of events, 7, 120, 322 Change, gradual, 70-2 see also Modifications Challenger space shuttle, 248-51 Check valves, see Non-return valves Checks: of aircraft, 242 of railway signals, 220-1 see also Audits Chemical burns, 166-7, 177 Chernobyl, 122, 135-45 Chicago DC-1O accident, 246-7 Chloracne, 103, 107 Chlorine, 285

Chloroform, 113 Chokes, 73, 76-7, 123, 170, 182 Church building, 322 CIMAH Regulations, 95, 103, 206, 332 Clapham Junction railway accident, 216-24 Coal mines, 146-50, 171, 275-380, 316-17 Codes of practice, 11, 183, 193-4, compared with regulations, 126-7 out-of-date, 226-7 Coincidences: apparent, 29-30, 67-8 real, 80 COMAH Regulations, 95, 103, 271 Comet aircraft crashes, 236-8 Communication, lack of, 139, 149, 198, 221-2, 242, 244, 246, 248, 251, 332-3 Complacency, 251 Complexity, 42, 268 Compressed air, 27-9, 73, 106, 123, 184 Compressed gases, 78 Compressor houses, explosions in, 40-50, 281-2, 314 Compressors, 45, 281-2 Computers, 16, 140, 248, 303-7, 313 Confined spaces, entry to, 158 Congestion, 56-7, 171, 287 Consequential loss, see Insurance Construction: of buildings, 253-6 incomplete, 284 need for inspection during and after, 9, 46, 60-2, 98-101, 152-3, 158, 183-4, 253-8 pipe failures following, 183-94 of railway signalling, 216-33 Contamination: at Bhopal, 110-11, 113-14 effect on flash point, 63-74 of nitrogen, 21, 29 of tank contents, 283 Contractors, 57-62, 152-3, 158, 191, 198-9, 279 Contradictory instructions, 139, 223, 230, 331 Control rooms, 53, 57, 92-4, 131, 314 Convection, 128-30 Coode Island, 283 Cooling systems, 83, 114-15 convection, 128-30 Corrosion, 180-3, 187-90, 202, 256-7, 322 - 3of procedures, 114-15 stress cracking, 89 Cost-benefit analysis, 212-13, 223, 288 Costs, 10, 86, 101, 178, 224, 249, 264, 330 put before safety, 278-8

Cranes, 20, 56, 190 Creep, 187, 257 Culture, of organisations, 6, 37, 251, 270-1, 293-6, 313 Russian, 139-41, 143 'Custom and practice', 39, 152, 279 Cyclohexane, 83-8, 96-7 Damage limitation of, 30, 68, 157-8 Dams, collapse of, 60-1, 142, 151-3, 257-8 Dangerous occurrences, see Near misses DC-1O aircraft crashes, 242-3, 246-7 DDT. 286-7 Dead-ends in pipework, 188-9 Defence in depth, 17, 43, 120, 308-9 Demanning, 224, 269-71, 295 Design, 9-10 of ferries, 227-8, 233 mitigation by, 30 prevention of pipe failure by, 180-3, 192 specify in detail, 192 see also Inherently safer design Diagnosis, 125 Diesel engines, 55-6, 137, 201-2 Dioxin, 103-8 Direct measurements, need for, 124, 131-3 Discussions, see Training by discussion Dispersion, 309 Disregard, see Forgetfulness Distillation, 32-9, 108, 158 Distraction, 318 Drain valves, 165-6 Drainage, 146, 148, 315 see also Slope of ground Drains, fires in, 13-17, 56-7, 315 Drums: filling, 166 handling of, 111, 171-2 Drying equipment (for liquids), 22-30 Dusts, 207, 276, 281 Electrical area classification, 22-30 Electron beams, 303-5 Emergencies, handling of, 103, 127-8, 138-9, 200-3, 209, 301, 333 Emergency isolation valves, 44, 92, 166, 314 Entry to confined spaces, 158 Environment, improved at expense of safety, 151-3, 157-8, 281-9 Equipment, see Inherently safer design; User-friendly equipment Erosion, 297-9 Escalators, 207-11 Escape, 43-4, 53, 56, 94, 113, 200-3, 210,

213, 228

Ethylene, 40, 47-50, 128 Ethylene oxide, 108, 131–3 Evacuation, see Escape Evidence: collection of, 2-3, 9 fabrication of, 248, 292-3 suppression of, 238-40 Expansion (of metal), 186 Experience, lack of, 240, 248-9 limitations of, 165, 175, 209-10 need for, 36-7, 57-62, 265, 320 Experiments, 137-41 Expertise: ignored, 227-8, 234-6, 251 limitations of, 165, 175, 209, 210 lost, 246, 270-1 used. 297-9 see also Professionalism Explosions, 110, 113, 285, 287 in buildings 49, 158, 183-4, 255-6 in coal mines, 275-80 in compressor houses, 40-50, 281-2 in drier. 22-30 effect of enclosure, 43 in ethylene oxide plants, 131-3 at Flixborough, 83-9 at Longford, 267-73 at Oppau, 110 on Piper Alpha, 196-206 physical, 73-82, 138-9, 156-7 pressure developed by, 91-4, 179 on ships, 231 in storage tanks, 63-82, 155-6, 329 of vapour clouds, 83-9, 91-4, 108, 110 in vent systems, 282-84 venting of, 46 at water pumping station, 157-8 see also Ignition Explosives, 110, 113 Eves: chemicals in, 164 dust and foreign bodies in, 163, 168, 170-1, 173 Fact finding, 2-3, 9 Failures, major and minor compared, 127 Falls from railway trains, 222 Falsification, 248, 292-3 Fashions (in management), 267-74, 331 Fate, 4 Fatigue (of metal), 17-18, 97, 181-2, 187, 236-8, 246, 299-301 Ferries, 226-33 Fines, 62, 224, 277

Fire breaks, 93-4 Fire-fighting, 63-4, 201-2, 208-10, 286 Fire-protection, 201 Fires, 46, 48, 108, 110, 283 in chemical plants, 52-60, 168, 267-73 in airship, 234-46 in nuclear reactors, 142 from pipe failures, 180, 182, 186-8 in pumps, 13-17 in tanks, 63-72, 180 see also Explosions; Flixborough; Kings Cross; Piper Alpha 'Fitness for purpose', 268, 315 Flame arresters, 76-8, 283-4 Flame retardants, 13-15, 286 Flameproof electrical equipment, 46-7 Flame traps, see Flame arresters Flammable gas clouds: ease of ignition, 47-8, 156 do not enter, 44, 166 Flammable gas detectors, 13-15, 29, 43, 55-6, 314 Flare systems, 114-15 Flash points, 63-4 Flashing liquids, 49, 53, 85-8 Flixborough, 83-98, 103, 106, 111, 155, 332 Flooded buildings, 191 Floods, see Dams Forgetfulness (of previous accidents), 45, 48, 50, 70, 80, 113, 125-6, 141, 146-7, 152, 210-11, 222-3, 230-1, 246, 312-13, 316-17 Fork lift trucks, 21, 171-2 Freezing (as isolation), 37 Furnaces, 33, 38-9, 85, 257, 281-3, 287 blast, 156 Gas detectors, 309, 314 see also Flammable gas detectors Gas leaks, see Leaks Gasholders, 65-6 Gaskets, 25, 33, 45, 282, 315 Generalities, 175-6 Girders, collapse of, 21 Goggles, 163-4, 166, 168 'Good engineering practice', 192-3 Greek writing, 10-11, Gresford Colliery explosion, 275-80 Grinding, 171, 184 Guilt, 330 Halifax, Nova Scotia explosion, 110 Halogenated hydrocarbons, 284-7

Halon, 286 Haste, as cause of accidents, 35, 128 Hazard analysis, see Risk Assessment Hazard and operability studies (Hazops), 8, 27, 54, 75, 88, 105, 113, 157-8, 192, 200, 268-9, 289, 311-12, 320 'A lantern on the stern', 312 Hazard avoidance, 27, 70, 115, 117, 240, 242 - 3see also Inherently safer design Hazops, see Hazard and operability studies Health and Safety Executive, 3, 95-6, 192, 212 prosecutions by, 5 Health and Safety at Work Act, 62, 95, 126, 212, 253, 332 Heat exchangers, 267-9 Heating media, 105 Heathrow tunnel collapse, 61-2 Heathrow Trident accident, 240-1 Helicopters, 197-202 Helium, 236 Herald of Free Enterprise, 226-33 Hidden agenda, 239, 277 Hidden failures, 29-30 Horses, 130 Hoses, 26, 91 Human error, 5-6, 116, 125, 135, 240, 262, 318-19, 326-8, 330-1 every sort of, 216-24 probability of, 264 by railway signalmen, 264-5 by train drivers, 259-65 see also Blame Hydrate, 182 Hydrogen, 48, 126, 141-2, 182-3, 187 fires, 168-9, 234-6 Hydrogen fluoride, 287 Hydrogen sulphide, 187 Hydrogenation, 80, 97 Ice, 182, 188, 190, 238-9 Identification for maintenance, 32-4 Ignition. in coal mines, 267, 268 near impossibility of prevention, 48, 50, 67, 91-2, 156, 319 prevention of, 46-8 sources of, 3-4, 25-6, 42, 46-50, 55-6, 66-8, 156-7, 207, 236, 283 Ignorance, as cause of accidents, 42, 48, 50, 75-7, 85, 140-3, 146-9, 191, 269-70, 276, 331 see also Forgetfulness Imprisonment, 141, 240, 242, 244, 259-62, 265

Indicator lights, 226, 231 Inductive regulations, 95 Inerting, see Nitrogen blanketing Inevitable accidents, 164-5 Inexperience, see Experience, need for Information exchange, 91 Inherently safer design, 70, 86-8, 98, 111-12, 117, 151, 155, 240, 242-3, 249-51, 255-6, 289, 330 Inquiries, see Bhopal; Flixborough; Longford; Seveso; etc. Insecticides, 112, 120 Inspection, 9, 174 of construction, 60-2, 183-90, 192-3, 253 - 8of dams, 60-1, 152-3, 158 of electrical equipment, 47 of maintenance, 42 of management, 292-6 of nuclear plants, 139-41 photography of results, 174 of protective systems, 123, 317 of tanks, 66 of tips, 147-9 of tunnels, 61-2 of vents, 76-7 of vessels. 20 see also Audits Inspectorates: limitations of, 95-6 Mines and Quarries, 147 Nuclear Installations, 140 Railways, 212 see also Health and Safety Executive Instructions: contradictory, 139, 223, 230, 331 failure to follow, 138-9, 217-19, 331 limitations of, 125-7 need to discuss, 220, 222 Instrumentation, 116, 320 see also Alarms; Protective systems; Trips Insularity, hazards of, 40-51, 211 Insulation, 13, 256-7 Insurance, 3, 59-60, 94-6, 230-1 Intensification, see Inventory reduction Interlocks, 303-7 see also Trips Inventory reduction, 70, 86-8, 111, 31 Invisible hazards, 253-8, 297-9 Iron, cast 48 Isolation for maintenance, 52-4, 60, 198-200

Jobs, unsuitable, 219-21

Joint ventures, 96, 116-17 Joints (in pipes): leaks from, 40-3, 165-8, 177-8, 182-3, 191, 256, 315 slip-plating of, 32-4 King's Cross fire, 207-15 Knock-on effects, 92, 142 Knowledge, incorrect 47-9 Labelling, need for, 209 Lapses of attention, 318 see also Human error Layered accident investigation, 7, 13, 16-17, 26-9, 120, 174, 267, 319-23 Layout (of plants), 15, 29-30, 54, 56-7, 68, 91-4, 98-9, 314 Leaks: causes of, 41-2, 179-94 detection of, 43 dispersion of, 45-6, 179 of flammable vapour, 39, 166 of gas, 39 of hydrogen 48, 236 isolation of, 44-5 of liquid, 33-9, 52-60, 84-98, 167-9, 177 - 8location of,179-80, 314 minimising effects of, 43-6, 98 prevention of, 3-4, 40-2, 94 stopping, 35 of toxic gas, 110-20 of water onto hot metal, 156-7 see also Pipe failures Legal aspects: of Bhopal, 119-20 of Flixborough, 94-6 of Seveso, 105 UK. 5-6. 95 USA, 152-3 Lessons of the past, see Forgetfulness Lifting gear, 20 Liquefied flammable gas, 43 Liquefied petroleum gas, 32-9, 110, 165-6, 182, 184, 190, 267-8 Liquid hammer, 44 Liquid leaks, see Leaks Location: of plants, 91-4, 98-9, 112-14 of tips, 146-51 Longford, 267-73, 333 Lost-time accidents, 162, 166, 271, 319, 333 LPG, see Liquefied petroleum gas Lubrication, 14, 184

Maintenance: of flameproof equipment, 46-7 identification for, 32-4 isolation for, 52-4, 60, 198-200 poor quality of, 18-20, 40-2, 46-7, 222, 246, 265 short cuts, 32-4 skills needed, 41 Malaria, 286-7 Management fashions, 267-73 Managers: measuring competence of, 194 qualities needed, 115, 175-6 responsibilities of, 5-6, 90-1, 116-17, 205-6, 223-4, 229-30, 251, 293-5, 312-14, 319, 330 Materials of construction, 182-3, 210-12, 268. 320 Measurement, see Direct measurement Mechanical accidents, 17-20, 167, 169-73 Memory loss (in organisations), see Forgetfulness Mental climate, see Culture Metal fatigue, see Fatigue Methane, 157-8, 275-7 Methyl isocyanate, 110-16 Mexico City, 110 MIC, see Methyl isocyanate Mind-sets, 62, 126, 262, 288, 297-301, 303-6, 310, 332 Minor accidents, 13-21, 162-78 Mismatches between people and jobs, 219-21, 318 Mistakes, 318 see also Human error Mitigation (of consequences), 77 Mixers, 17-20 Modifications, control of, 89, 310 dead-ends formed by, 188 to improve the environment, see Environment incomplete, 242 to organisation, 246-7, 265, 270-2, 278-9 to Tay Bridge, 98-9 temporary, 83-90, 191 uncontrolled, 166 unforeseen results of, 18-20, 156-8, 174, 234, 236, 301, 310 to vents, 74-5 Motor-cycling, 166 Mount Erebus air accident, 248 Munich air accident, 238-40 Museums, 191 Myths, 328-33

Natural disasters, 322, 328-9 Natural gas, 130, 151, 267-70 Near misses, 13, 34, 163, 242, 330 Nitrogen: blanketing with, 22-30, 50, 65-9, 156, 282 - 3contamination of, 22-30 hazards of, 29 Noise, 45, 49, 281-2, 288 Non-return (check) valves, 20, 24-5, 44, 123-4, 164-5, 256 fluidic, 124 Nuclear power, 151, 291-6 Chernobyl, 135-45 inherently safer, 128-30 passive features in, 129-30 Three Mile Island, 122-30 Nylon, manufacture of, 83-98 Offshore installations, 196-206, 299-301 Old equipment, 74, 77, 177, 187, 257, 307, 314-17 Old software, 304-7 Oppau, 110 Opuha dam, 153 'Optional extras', 63-72, 310 Orange juice, 287 Organisation, effect on safety, 48, 57-62, 267 - 70see also Modifications, to organisations Overcooling, 182, 267-70 Overheating: of ethylene oxide, 108 of nuclear reactors, 122-30, 135-45 of pipes, 183 of pressure vessels, 108 of reactors, 103-5 Overpressuring: of reactors, 104-6 of tanks, 35, 73-82, 115 Ownership (of problems), 210-11 Oxidation, 83-98, 131-3 Oxygen, 66, 131, 184 Oxygen alarms, 169 Oxygen analyser, 66 Ozone layer, 284–6 Packaged units, 123 Paris DC-1O air accident, 242-3 Partnerships, see Joint ventures Passive design, 129-30 Past, failure to learn from, see Forgetfulness Peripheral activities, neglect of, 123, 213, 271

Permits-to-work, 32-4, 54, 75, 177, 198-200, 203-6 Pesticides, 112 Petrol. 287 fire. 110 Phosgene, 112, 184 Photographs, 174 Pilot error, see Blame, after aircraft accidents Pipe failures, 83-6, 89-91, 179-94, 279-99 preventable by better design, 180-3, 192 preventable by better maintenance, 191 preventable by better operations, 190 preventable by inspection after construction, 183-94, 297-9 small bore, 165-6, 177-9 see also Leaks Piper Alpha, 196-206 Pipes: dead-ends in, 188-9 design codes for, 183, 193-4 design of, 90-1, 180-3 nipples in, 188 reinforcements for, 188 rupture by frost, 190 supports for, 182-4, underground, 183-4 see also Joints Plant layout, see Layout Plant location, see Location Plutonium, 292 Policy statements, 157 Polytetrafluoroethylene, 35 Pressure resistance of metal cabinets, 23-7, 30 Pressure/vacuum valves, 66 Pressure vessels: failure of, 73-7, 84-9, 108, 267-73 inspection of, 20 location of, 30 second-hand, see Old equipment Prestige overriding safety, 234-8 Problems, reluctance to recognise, 236-8, 304, 333 Procedures, over-dependence on, 245-6, 316-17 see also Inherently safer design Professionalism, need for, 90-1, 99, 148-9, 152, 227, 257 Propane, 184, 196, 267, 285 Propylene, 48-9 Prosecution, 62, 141, 224, 240, 242, 244, 260-2, 265, 277 Protective clothing, 156, 164, 168, 319 see also Goggles

Protective equipment, 10 Protective systems: disabling of, 25-7, 30, 33-5, 110-11, 114-16, 138-40 ignorance of, 242 inspection of, 66-9 overdependence on, see Inherently safer design testing of, 26, 35, 310 see also Alarms; Trips Public response to accidents, 313 Bhopal, 119-20 Chernobyl, 142-3 Flixborough, 94-6 Seveso, 106-8 Three Mile Island, 127-8 Pumping station, explosion in, 157-8 Pumps, 190 at Chernobyl, 138 failure of, 268-9 fire near, 13-17 at Three Mile Island, 124-5, 128-30 water, 32-4, 157 Qualifications, need for, 210 see also Professionalism Quantitative risk assessment (QRA), see Risk assessment Questioning of witnesses, 3 R101 airship disaster, 234-5 Radioactivity, 122-30, 135-40 Radiotherapy, 303-6 Radon, 287 Railway stations, 207-15 Railways: accidents, 98-101, 216-14, 259-66 early, 130 organisation of, 272-3 signals, faulty, 216-23 signals, passed at danger, 259-65 underground, 207-15 Reactions: alternative, 112 batch. 103-8 low conversion, 86-8 runaway, 103-8, 113-15, 190 Reactors, nuclear, see Nuclear power 'Reasonably practicable', 10, 165 Recommendations, cosmetic, 165 follow-up of, 9-10, 178 layers of, see Layered accident investigation made after report issued, 155-60 missing, 155-61

Redundancy (of equipment), 251, 255-6, 301, 316 Refrigerants, 284-5 Refrigeration, see Cooling systems Regulations, 95-6 compared with codes, 120-7 Relief systems, discharges from, 105-8, 110 - 11Relief valves, 20, 97, 169, 188, 198, 310, 315 compared with temperature controls, 268 pilot-operated, 124-6 undersized, 115 vents used as, 20 Repairs, see Maintenance Repeated accidents, see Forgetfulness Responsibility, 4-6, 90-1, 148-9, 219 Reverse flow, see Backflow Risk assessment, quantitative, 115-16, 200, 212-13, 223, 288, 305 Road accidents, 166, 262, 288 Ronan Point, 255-6 Root causes, see Causes, underlying; Layered accident investigation Rules, see Instructions, Regulations Runaway reactions, 103-8, 113-15, 190 Bhopal, 113-15 Rupture discs, 103 Rushing, hazards of, 35, 128 Sabotage, 2, 110, 114, 238 Safety advisors: qualifications needed, 70-2, 91 responsibilities of, 205, 211 Safety spectacles, 163, 170-1 Sampling, 167 Sao Paulo, 110 Scrubbers, 114-15 Seals, 248-51 see also Gaskets Segregation (of reactive substances), 114, 142 Sellafield, 291-6 Services: contamination of, 24-7, 123 need to Hazop, 106 neglect of, 213 Seveso, 103-8 Seveso Directive, see CIMAH Regulations Shanty towns, 110, 112-13 Shipping, 226-33 Signals, detecting above noise, 70-1 Signals, railway, faulty, 216-23 Signals, railway, passed at danger (SPADS) cost of prevention, 264 history, 259-62, 265

prevention of, 262-5 probability of, 264 Signalmen's errors, 265 Silvertown, 113 Simplification, 169 Sites of accidents, visits to, 170, 173 Slipping, 171, 173 Slip-plates, 32-5, 52-4, 60, 113, 198-9 coated. 35 location of, 34 Slips (of memory), 318 see also Human error, Slope of ground, effect on spillages, 33, 39, 56, 147, 149, 315 Smoking, hazards of, 142-3, 157, 207 Software, weaknesses of, 303-7 Solvent drier explosion, 22-30 Solvents, 285 Space rocket disasters 248-51, 306-7 Spades, see Slip-plates Special procedures, need for not recognised, 20, 75-6, 167 Spectacles, see Safety spectacles Spillages, see Leaks, of liquid Splash filling, 64-5, 67-8 Start-ups, 32-9 Static electricity, 46, 66 Steam, 16, 320 curtains, 45 heating, 104-5 in nuclear reactors, 122-5, 136-8 pipe failure, 297-8 temperature of, 105 tracing, 73, 76-80, 170, 187 Steel production, 156-7 Storage: accidents, 115 avoidable, 70, 111 see also Drums, Tanks Streams, tipping on top of, 146-9, 152 Stories, 10-11 Strength of equipment, 77 Stress (in metal), see Fatigue Stress (in people), 125, 143, 246, 318 Stress corrosion cracking, 89 Strikes, 240, 242 Subsidiary companies, 120, 267-73 Substitution, 112 see also Inherently safer design Supervision, lack of, 216-23 Suspended objects, work beneath 20-1 Systems, need for, 205-6 Tanks:

dipping of, 65-6, 69, 164

failure of, 257 fire/explosions in, 63-82, 155-6, 180, 329 overfilled, 169 overpressured, 35, 73-82 see also Vents Tay Bridge disaster, 98-101 Temporary equipment, 83-6 Temporary procedures, 293 Tenerife aircraft ground collision, 244-6 Tests: of alarms and trips, 27, 35, 310 lack of realism in, 236-8, 303-5 of railway signals, 220-2, 224 Texas City explosion, 110 Therac. 303-5 Three Mile Island, 122-30 Tidiness, 47, 170 Tips collapse of, 146-53 'Titanic syndrome', 251 Toxicity, see Bhopal; Seveso; individual substances Trade Unions, 224 Train drivers' errors, 259-65 Training: in diagnosis, 125, 269 by discussion, 6, 8, 69, 75, 220, 222, 310, 332 for emergencies, 203, 209 'on the job', disadvantages of, 27, 199 lack of, 27, 117, 124-5, 135-41, 148, 199-200, 209-10, 269-70, 312 in loss prevention, 117 of managers, 37, 117 on reasons for codes and procedures, 42, 46, 68-9 retraining, 71-2, 210 Trapped energy, 21 Trichlorophenol, 103 Trident air accidents. 240-1 Triggering events, 97, 101, 258 Trips, 268, 315 control of set-points, 268, 315 disabling of, 25-7, 30, 33-5, 138-40 high oxygen, 131 missing, 137 software based, 305 testing of, 27, 35 Trivialising hazards, 209-10 Tunnels, Channel, 286 Tunnels, collapse of, 61-2 Turbines, 122, 137 Unicorns, 13-14 Untidiness, 47, 170

Uranium, 291–2

User-friendly designs, 91, 128-30, 311 see also Inherently safer designs Valves: leaking, 60 remotely operated, 53, 57 see also Drain valves; Emergency isolation valves; Pressure/vacuum valves Vehicle loading, 171-2 Ventilation, 45-6, 50, 277-8, 281-2, 287 Venting (of explosions), 46 Vents blocked, 35, 73-80 common, 65-7, 69-70, 282-4 discharging indoors, 158 disposal of discharges, 105-6 explosions in, 282-4 used as relief valves, 75 Venturis, 297-9 Vessels, see Pressure vessels; Tanks Vibration, 97, 124, 181-2, 187 Violations, 291-5 see also Human error Visit accident sites, 170, 173

Warning indicators, 226, 231 Warnings (of leaks), 43-4, 53-6 Waste tips, collapse of, 146-53 Water: addition to oil, 180-1 curtains, 45 freezing, as isolation, 37 leaks of, 156 nuclear reactors, boiling, 135-45 nuclear reactors, pressurised, 122-30 reaction with MIC, 113-14 spray, 166, 201-22, 209 sudden vaporisation of, 97, 156-7 see also Dams, Tips Weak seam roofs (on tanks), 77 Weld failures, 17-20, 183-4, 187-8, 301 Welding, 165, 185, 190 White-out, 248 Why-why diagrams, 320-1 Windows (in control rooms), 53, 57 Wire counts, 20 Workmanship, poor, 253-8 See also Maintenance, quality of

Xenon, 137 X-rays, 303–5

Zagreb mid-air collision, 242–4 Zeebrugge ferry disaster, 226–33 Zirconium, 126, 136, 142